



ORIGINAL RESEARCH

The Level of Knowledge Among Nurses Regarding Care of Patients with Hepatic Encephalopathy at Najran Hospitals, Saudi Arabia

Sadeq Abdo Mohammed Alwesabi¹, Yahya Hussein Ahmed Abdalla², Elsadig Eltaher Abdulrahman 10, Abdalla Mohamed Ahmed Osman 62, Mugahed Ali Alkhadher, Faroq Abdulghani Alshameri 63, Manal SA Hakami 10, Waled AM Ahmed 10, 4,5

Medical and Surgical Nursing Department, Nursing College, Najran University, Najran, Saudi Arabia; ²Community and Mental Health Nursing Department, Nursing College, Najran University, Najran, Saudi Arabia; 3 Nursing Department, Faculty of Medical Sciences and Nursing, Al-Rayan College, Almadina, Saudi Arabia; ⁴Nursing Department, Faculty of Applied Medical Sciences, Al-Baha University, Al-Baha, Saudi Arabia; ⁵Community Medicine Department, Faculty of Medicine, Postgraduate Studies, Al-Saeeda University, Sana'a, Yemen

Correspondence: Waled AM Ahmed; Yahya Hussein Ahmed Abdalla, Tel +966508245369, Email wahmed@bu.edu.sa; yabdalla286@gmail.com

Background/Aim: Hepatic encephalopathy (HE) is a significant complication of acute and chronic liver disease. It is crucial for nurses to have knowledge of encephalopathy symptoms to enable prompt and effective responses when caring for such patients. Therefore, this study aimed to evaluate nurses' HE knowledge in Najran hospitals in Saudi Arabia.

Methods: This cross-sectional analytical study was conducted with nurses at the Najran Hospital in Najran City, Saudi Arabia. The sample size was determined using Epi-Calc 2000, resulting in a final sample of 125 nurses from intensive care units (ICU), cardiac surgical ICU and pediatric ICU, and they were selected by convenience sampling technique. Data were collected using a selfadministered questionnaire, and 125 nurses participated in knowledge assessment. The data were coded and entered into SPSS version 21.0 for descriptive and inferential statistics. Information letters and consent forms were obtained from all the participants.

Results: The majority of nurses (88.8%) were female, and 59.2% were married. The age range of participants was 20–30 years (50.4%). Approximately 36.8% had 4-6 years of work experience. The majority of the nurses (87.2%) held a bachelor's degree. More than half (56%) of the nurses demonstrated moderate HE knowledge, whereas over a quarter (28%) exhibited good knowledge. There was a highly statistically significant association between marital status, level of education, nationality, and level of nurses' knowledge regarding HE (P-value = 0.01, 0.02, and 0.02, respectively).

Conclusion: The study concludes that nurses in Najran hospitals have an adequate knowledge levels, ranging from moderate to good. This highlights the importance of tailored educational programs to enhance nurses' understanding of HE symptoms and management. Furthermore, the marital status, education level, and nationality have significant association with nurses' knowledge.

Keywords: hepatic encephalopathy, knowledge, Najran hospitals, nurses

Introduction

Hepatic encephalopathy (HE) stands as a substantial and intricate neurological complication arising from both acute and chronic liver diseases. It encompasses a range of neuropsychiatric abnormalities, varying from subtle cognitive deficits to severe manifestations, posing considerable challenges in patient care. The beginning is usually insidious and characterized by subtle and sometimes periodic changes in memory, cognition, associative higher intellectual functions, and altered personality.²

Nurses, positioned at the frontline of patient care, assume an indispensable role in the proactive identification and immediate intervention for HE.³ As the primary caregivers who maintain patient care, nurses are also responsible to observe the earliest signs of HE's intricate neurological manifestations. Their daily interactions with patients foster an intimate understanding of their baseline cognitive and behavioral states, making them adept at detecting any deviations that could be indicative of HE deterioration.^{4,5}

Alwesabi et al Dovepress

Nurses should be able to recognize the overdosing of some medications that metabolized in liver, because they may affect on pulmonary functions when used at higher doses. Bleeding in the digestive tract complicates further HE treatment, because proteins from the blood contribute to high levels of serum ammonia. Nurses should have the necessary work conditions and continuous education to enable effective and efficient care through nursing interventions and specific nursing care. Nurses need to know the symptoms of encephalopathy and, thus, be able to react promptly and adequately to taking care of such patients. HE can manifest acutely with a rapid deterioration of mental function leading to coma, with no previous symptomatology.

Furthermore, nurses have the unique skills to provide holistic care that extends beyond medical management to the observation and diet of affected patients.⁸ Their expertise in building therapeutic association with patients and their families enables them to not only provide medical interventions but also offer emotional support and education.^{9–11} In the case of HE, where patients may experience confusion, altered consciousness, and mood changes, nurses' empathetic communication can foster a sense of reassurance and facilitate patient cooperation in adhering to treatment plans.^{12,13}

This study provides baseline information regarding nurses' knowledge level in HE which is a critical aspect of cirrhosis management, including diet, over-the-counter medications, and important health maintenance activities, signs, and symptoms. Therefore, this study aimed to assess nurses' HE knowledge levels in Najran hospitals, Saudi Arabia.

Methods

Study Design

This is a cross-sectional analytical study which was conducted to assess nurses' knowledge toward HE in Najran hospitals, Najran, Saudi Arabia.

Study Setting

This study was conducted at Najran hospitals (King Khalid Hospital, Najran General Hospital and Najran University Hospital) that provide primary, secondary, and tertiary healthcare services. The nurses working in intensive care units (ICU), cardiac surgical ICU and pediatric ICU were included as they provide direct care for patients with HE.

Study Population

This study was conducted among nurses work at the Najran hospitals (King Khalid Hospital, Najran General Hospital and Najran University Hospital) at the period of data collection. Registered nurses with previous experience in the field of ICU, cardiac surgical ICU and pediatric ICU were included in this study. The nursing students or nurses' managers were excluded from the study.

Sampling and Sample Size

A convenience sampling technique was used to include nurses working in the three Najran hospitals (King Khalid Hospital, Najran General Hospital and Najran University Hospital); the sample size was determined through the use of the EpiCalc program 2000, taking into consideration the following: precision (5%) and 95% confidence level. The final sample size calculated was 125 nurses working at the targeted departments.

Data Collection

The data was collected using a survey consisting of two parts: part I: demographic characteristics of nurses (11 questions); part II: knowledge toward HE which consists of causes, signs, medication, complications, and nursing care of HE (24 questions). The levels of knowledge were classified as follows: good level of the nurses' knowledge who got 76%–100%, moderate knowledge 50–75% and poor knowledge 0%–49%. The questionnaire was distributed to nurses working in the hospitals at the time of data collection. The survey was distributed online to nurses in the hospitals' units through WhatsApp while visiting the department. They were voluntarily responded to the invitation by 100% completion rate.

Dovepress Alwesabi et al

Data Collection Tool

The knowledge questionnaire was adopted from one previous study conducted by Ramachandran et al, 2020.¹⁴ The tool was tested on 15 nurses from Aseer region to assess its validity and reliability. The questionnaire was reviewed by two faculty members and a statistician to ensure accuracy and measurability. Cronbach's alpha was 0.84 more that the acceptable level. The Content Validity Index (CVI) value of the tool was reviewed by experts, solidifying the tool's relevance and appropriateness for measuring HE knowledge among targeted nurses.

Data Analysis

Data were analyzed using SPSS version 24. Descriptive analysis was performed for the demographic variables, and characteristics. The inferential test as Chi-square was used to test any association between knowledge levels with demographic characteristics of nurses.

Results

Table 1 provides a comprehensive overview of the demographic attributes of nurses operating within three prominent hospitals in Najran, namely King Khalid Hospital, Najran General Hospital, and University Hospital. The nurses work in the units including ICU, cardiac surgical ICU, and pediatric ICU. The nurses' age distribution was between 20 and 50 years, and a notable portion (59%) were married, reflecting potential work-life equilibrium challenges. All nurses held a university education (100%), predominantly possessing bachelor's degrees (87.2%) in nursing, highlighting their specialized training. The international composition of the nursing staff is evident, with 75% being non-Saudi nationals. While 27% received limited training in HE courses, 48.8% reported adherence to hospital policies in HE patient care.

In Table 2, an insightful depiction of nurses' comprehension regarding the stages of HE disease is presented. Around two-thirds of nurses exhibited awareness of the disease itself (71.5%), showcasing a foundational grasp of the concept. Over half of the nurses demonstrated recognition of disease-specific signs (62.4%), indicating a substantial understanding

Table I Demographic Characteristics of Nurses from Three Hospitals in Najran City (N = 125)

Demographic Characteristics	Frequency	Percentage		
Hospitals				
King Khalid Hospital	100	80		
Najran General Hospital	20	16		
University Hospital	5	4		
Department name				
• ICU	55	44		
Pediatric ICU	31	24.8		
Cardiac surgical ICU	39	31.2		
Gender				
Male	14	11.2		
Female	Ш	88.8		
Marital status				
Single	51	40.8		
Married	74	59.2		

(Continued)

Dovepress

Table I (Continued).

Demographic Characteristics	Frequency	Percentage		
Age (year)				
• From 20 to 30 years old	63	50.4		
• From 31 t0 40 years old	43	34.4		
• From 41 to 50 years old	16	12.8		
More than 50 years old	3	2.4		
Working experience (year)				
• From I to 3 years	32	25.6		
• From 4 to 6 years	46	36.8		
• From 7 to 9 years	22	17.6		
From 10 years and more	25	20		
Level of education				
Diploma degree	П	8.8		
Bachelor's degree	109	87.2		
Master's degree	5	4		
Nationality				
Saudi	30	24		
Non-Saudi	95	76		
Training course about HE				
• Yes	27	24		
• No	98	76		
Written policy in caring for HE patients				
• Yes	61	48.8		
• No	64	51.2		

Table 2 Overall Knowledge About of HE (N = 125)

Items	Incorrect		Correct		Total	
	Frequency	Percentage	Frequency	Percentage	Frequency	Percentage
Total of knowledge about causes of HE.	214	28.5%	536	71.5	750	100
Total of knowledge about signs of HE.	235	37.6	390	62.4	625	100
Total of knowledge about medication of HE	140	37.3%	235	62.7%	375	100%
Total of Knowledge about complications of HE	135	36%	240	64%	375	100%
Total of knowledge about nursing care of HE	591	36.4%	1034	63.6%	1625	100
Total of knowledge	1315	35.1%	2435	64.9	3750	100

Dovepress Alwesabi et al

of clinical indicators. Furthermore, a similar percentage displayed knowledge about the medications employed in HE management. Impressively, 64% of nurses showcased awareness of potential complications that could arise if the disease is left undetected and untreated, underlining a comprehensive understanding. Cumulatively, the nurses' collective knowledge regarding HE disease stages was positive, with 64.9% demonstrating accurate comprehension, underscoring their adeptness in this critical aspect of patient care.

Figure 1 shows that all nurses have knowledge regarding HE disease in all stages from causes (71.5% a correct answer, while 28.5 in correct answers). About 62.4% had correct answers to the signs of disease, but 37.6% have correct answers. The same result about the importance of medications 62.7% has correct answers but 37.3% have incorrect answers. Lastly, nearly two thirds of participants were knowledgeable about HE disease (65%). Figure 2 explores knowledge of nurses about caring of HE patients from the hospitals (N = 125). Figure 3 shows the overall nurses' knowledge regarding HE. It is shown that most of nurses are knowledgeable about caring of HE patients.

Table 3 provides the association between demographic characteristics of nurses and their proficiency in comprehending HE. Meanwhile, no notable variations emerged based on hospital affiliations or gender. However, the association between knowledge and HE-specific training courses was not statistically significant. Age and years of experience did not yield significant correlations with HE knowledge levels. A significant association was reported between knowledge levels with marital status and education level. Married nurses and those holding bachelor's degrees showed higher levels of knowledge.

Discussion

The nurses work in Najran hospitals (King Khalid Hospital, Najran General Hospital, and University Hospital) participated in the study, and their age distribution was between 20 and 50 years, which is consistent with many studies

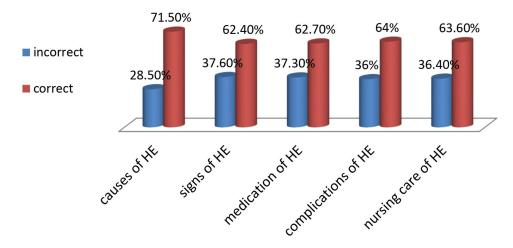


Figure I The nurses' knowledge on causes, signs, complications and nursing care of HE.

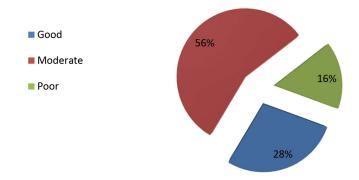


Figure 2 Level of nurses' knowledge on HE.

Alwesabi et al Dovepress

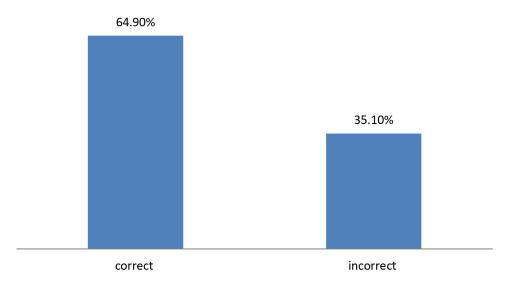


Figure 3 Overall of nurses' knowledge on HE.

conducted on nurses in Saudi hospitals¹⁵ and other countries;¹⁶ furthermore, a notable portion (59%) were married, reflecting potential work-life equilibrium challenges.

This study examined nurses' knowledge regarding HE in Najran hospitals, Saudi Arabia. The findings of this study showed that the participants demonstrated a good level of knowledge regarding the HE. These findings are consistent

Table 3 Association Between Demographics and Characteristics of the Participants Nurses and Level of Knowledge Toward HE (N = 125)

Demographic Data	Level of	Level of Knowledge			
	Good	Moderate	Poor		
Hospitals				•	
King Khalid Hospital	29	53	18	0.54	
Najran General Hospital	4	14	2		
University Hospital	2	3	0		
Gender	·	·			
Male	4	9	1	0.61	
Female	31	61	19		
Marital status				•	
Married	16	42	16	0.01*	
Unmarried	19	28	4		
Age (years)	·	·			
• 20–30 years	14	39	10	0.22	
• 31–40 years	13	23	7		
• 41–50 years	8	5	3		
• >50 years	0	3	0		

(Continued)

Table 3 (Continued).

Demographic Data	Level of Knowledge			P-value	
	Good	Moderate	Poor		
Working experience (years)					
● I-3	10	20	2	0.37	
• 4–6	9	27	10		
• 7–9	6	12	4		
● ≥ 10	10	П	4		
Level of education			•		
Diploma degree	2	6	3	0.02*	
Bachelor's degree	32	60	17		
Master's degree	I	4	0		
Nationality					
Saudi	5	16	12	0.02*	
Non-Saudi	30	54	8		
Training course about HE					
• Yes	9	16	2	0.36	
• No	26	54	18		
Written policy in caring for H	E patients		•		
• Yes	21	34	6	0.10	
• No	14	36	14		

Note: *Significant.

with the findings of other studies conducted on nurses ^{17,18} that demonstrated that the majority of nurses had good knowledge about liver and HE.

On the other hand, this is inconsistent with the study conducted by Sohal et al, 2021, who reported a gap in level of nurses' knowledge toward HE care. Additionally, the findings showed that an affirmative positive demonstrated a moderate level of knowledge regarding the medication of HE between the participants, as well as international studies regarding current vision on diagnosis and comprehensive care in HE. They showed in their extensive search that nurses had good knowledge of the different types of treatment. In addition, Sohal et al, identified areas of improvement in nursing knowledge regarding HE management, found in the largest survey that has been performed to identify inpatient nursing knowledge regarding HE management. Although most nurses are able to recognize worsening, HE symptoms, many are unaware that ammonia is the culprit toxin. Nearly 70% of nurses wanted to up titrate lactulose without adding rifaximin in the cases of decreased bowel movements, which shows that knowledge regarding the combination therapy can be improved.

This study revealed significant statistical differences in the association between the demographic characteristics of the nurses and their level of knowledge toward HE, especially marital status, level of education, and nationality. This could be justified by the fact that the nurses received appropriate education during their study at the college. This finding is similar to Ahmed's (2018) study nurses' ability to care for patients with HE, which showed that the level of education of nurses who had graduated from nursing institutes as a factor influencing their level of knowledge.²¹ However, these levels of knowledge in Saudi Arabia are

Alwesabi et al Dovepress

expected when compared to the total government expenses of the health care and educational delivery system and the training programs the nurses received.

However, while the study reveals valuable insights, it also bears certain limitations. The cross-sectional design restricts the ability to establish causality. Moreover, relying on self-reported knowledge might introduce response bias, and the inclusion of only Najran hospitals limits the generalizability to other regions. Despite these limitations, the analysis sheds light on the intricate interplay between demographic attributes and HE knowledge among nurses, offering directions for targeted educational interventions and policy enhancements.

Conclusion

In conclusion, this study revealed an adequate knowledge levels among the nurses in Najran hospitals, ranging from moderate to good. This highlights the importance of tailored educational programs to enhance nurses' understanding of HE symptoms and management. Furthermore, the marital status, education level, and nationality have significant association with nurses' knowledge. These insights emphasize the need for targeted interventions that consider these factors to effectively improve HE-related patient care.

Data Sharing Statement

The datasets generated and analyzed during this study are not publicly available because of data privacy but are available from the corresponding author upon reasonable request.

Ethics Approval and Consent to Participate

Ethical approval was obtained from the Health Affairs in Najran (Nurses' Knowledge Regarding HE in Najran hospitals in Najran City-KSA. Reference No.:443-437-32417-DS). The project was primarily approved by the Research Ethics Committee, Najran University, with approval number 443-437-32417-DS on 30 December 2022. The nurses provided agreement and written consents before their participation in this study.

Acknowledgments

The authors are thankful to the Deanship of Scientific Research at Najran University for funding this work under the Research Priorities and Najran Research Funding Program. Grant code (NU/NAR/MRC/11/8).

Funding

The project was funded by the Ministry of Education and the Deanship of Scientific Research at Najran University, Saudi Arabia, for funding the project: Najran Research Funding program. Grant code (NU/NAR/MRC/11/8).

Disclosure

The authors report no conflicts of interest in this work.

References

- 1. Rose CF, Amodio P, Bajaj JS, et al. Hepatic encephalopathy: novel insights into classification, pathophysiology and therapy. *J Hepatol.* 2020;73 (6):1526–1547. doi:10.1016/j.jhep.2020.07.013
- 2. Milovanovic T, Pantic I, Velickovic J, et al. Bacteremia in patients with liver cirrhosis in the era of increasing antimicrobial resistance: single-center epidemiology. *J Infect Dev Ctries*. 2021;15(12):1883–1890. doi:10.3855/jidc.14508
- 3. Künzler-Heule P, Beckmann S, Mahrer-Imhof R, Semela D, Händler-Schuster D. Being an informal caregiver for a relative with liver cirrhosis and overt hepatic encephalopathy: a phenomenological study. *J Clin Nurs*. 2016;25(17–18):2559–2568. doi:10.1111/jocn.13298
- KAftSot L. KASL clinical practice guidelines for liver cirrhosis: varices, hepatic encephalopathy, and related complications. Clin Mol Hepatol. 2020;26(2):83.
- 5. Shrestha D, Rathi S, Grover S, et al. Factors affecting psychological burden on the informal caregiver of patients with cirrhosis: looking beyond the patient. *J Clin Exp Hepatol*. 2020;10(1):9–16. doi:10.1016/j.jceh.2019.06.002
- 6. Rice J, Dodge JL, Bambha KM, et al. Neutrophil-to-lymphocyte ratio associates independently with mortality in hospitalized patients with cirrhosis. Clin Gastroenterol Hepatol. 2018;16(11):1786–91. e1. doi:10.1016/j.cgh.2018.04.045
- 7. Tapper EB, Kanwal F, Asrani SK, et al. Patient-reported outcomes in cirrhosis: a scoping review of the literature. *Hepatology*. 2018;67 (6):2375–2383. doi:10.1002/hep.29756

Dovepress Alwesabi et al

8. de Campos AP, Levoy K, Pandey S, et al. Integrating palliative care into nursing care. Am J Nurs. 2022;122(11):40. doi:10.1097/01.NAJ.000 0897124.77291.7d

- 9. Munkombwe WM, Petersson K, Elgán C. Nurses' experiences of providing nonpharmacological pain management in palliative care: a qualitative study. J Clin Nurs. 2020;29(9-10):1643-1652. doi:10.1111/jocn.15232
- 10. McQueen A. Nurse-patient relationships and partnership in hospital care. J Clin Nurs. 2000;9(5):723-731. doi:10.1046/j.1365-2702.2000.00424.x
- 11. Legg MJ. What is psychosocial care and how can nurses better provide it to adult oncology patients. Aust J Adv Nurs. 2011;28(3):61–67.
- 12. Bajaj JS, Gentili A, Wade JB, Godschalk M. Specific challenges in geriatric cirrhosis and hepatic encephalopathy. Clin Gastroenterol Hepatol. 2022;20(8):S20-S9. doi:10.1016/j.cgh.2022.04.035
- 13. Vlaisavljevic Z, Rankovic I. Specific nursing care rendered in hepatic encephalopathy: contemporary review and new clinical insights. J Nurs Care. 2015;4(264):2167-1168.1000264.
- 14. Ramachandran J, Woodman RJ, Muller KR, et al. Validation of knowledge questionnaire for patients with liver cirrhosis. Clin Gastroenterol Hepatol. 2020;18(8):1867–73. e1. doi:10.1016/j.cgh.2019.11.045
- 15. Ahmed WAM. Anxiety and related symptoms among critical care nurses in Albaha, Kingdom of Saudi Arabia. AIMS Med Sci. 2015;2(4):303-309. doi:10.3934/medsci.2015.4.303
- 16. Ahmed WAM, Eltayeb M, Abd-Elsalam NA-E. Invasive haemodynamic monitoring at critical care units in Sudan: assessment of nurses' performance. J Health Specialties. 2016;4(3):196. doi:10.4103/2468-6360.186493
- 17. Eldosokey AAE, Mohammed HAB Effect of educational guideline on nurses' knowledge regarding patients with minimal hepatic encephalopathy Mansoura Nursing Journal. 2017;8(1):111-126. doi:10.21608/mnj.2017.176414
- 18. Bager P. The assessment and care of patients with hepatic encephalopathy. Br J Nurs. 2017;26(13):724–729. doi:10.12968/bjon.2017.26.13.724
- 19. Sohal A, Green V, Sandhu S, Roytman M. Identifying areas of improvement in nursing knowledge regarding hepatic encephalopathy management. J Community Hosp Intern Med Perspect. 2021;11(5):722-726. doi:10.1080/20009666.2021.1954784
- 20. Miela RJ, Cubała WJ, Jakuszkowiak-Wojten K, Mazurkiewicz DW. Pharmacotherapy of alcohol use disorder. A review of current literature. Biol Psychiatry Psychopharmacol. 2018;20(1):2.
- 21. Ahmed EA Nurses' performance regarding management of patients with Hepatic encephalopathy. 2018.

International Journal of General Medicine

Dovepress

Publish your work in this journal

The International Journal of General Medicine is an international, peer-reviewed open-access journal that focuses on general and internal medicine, pathogenesis, epidemiology, diagnosis, monitoring and treatment protocols. The journal is characterized by the rapid reporting of reviews, original research and clinical studies across all disease areas. The manuscript management system is completely online and includes a very quick and fair peer-review system, which is all easy to use. Visit http://www.dovepress.com/testimonials.php to read real quotes from published authors.

Submit your manuscript here: https://www.dovepress.com/international-journal-of-general-medicine-journal





