

#### ORIGINAL RESEARCH

# Evolution of the RebiSmart® Electromechanical Autoinjector to Improve Usability in Support of Adherence to Subcutaneous Interferon Beta-Ia Therapy for People Living with Multiple Sclerosis

Yu-Ting Lin 101, Tamara Will 102, Charlotte Wickham 103, Petra Boeree 102, Dominic Jack 104, Matthew Keiser 1,5

Device and Connected Solution Engineering, Global Healthcare Operations, Ares Trading SA (an affiliate of Merck KGaA), Eysins, Switzerland; <sup>2</sup>Human Factors Research & Design, Emergo by UL, Utrecht, the Netherlands; <sup>3</sup>Human Factors Research & Design, Emergo by UL, Cambridge, UK; <sup>4</sup>Medical Unit Neurology & Immunology, Global Research & Development, Merck Serono Ltd (an affiliate of Merck KGaA), Feltham, UK; <sup>5</sup>Device and Connected Solution Engineering, Global Healthcare Operations, EMD Serono, Inc (an affiliate of Merck KGaA), Rockland, MA, USA

Correspondence: Yu-Ting Lin, Device and Connected Solution Engineering, Global Healthcare Operations, Ares Trading SA (an affiliate of Merck KGaA), Rte de Crassier I, Eysins, 1262, Switzerland, Tel +41 796874022, Email yu-ting.lin@merckgroup.com

Background: The RebiSmart® electromechanical autoinjector supports people living with relapsing multiple sclerosis (MS) with their adherence to treatment with subcutaneous interferon beta-1a (sc IFN β-1a; Rebif<sup>®</sup>), a well-established and effective therapy. We report on the validation of the next-generation device, RebiSmart 3.0, tailored to meet patients' changing needs.

Methods: To conclude a series of formative usability studies, a final formative study of an updated prototype version of the RebiSmart electromechanical autoinjector was conducted to identify the device's strengths, potential device-related use errors, opportunities for improvement, and to inform device safety. The findings were incorporated into the next-generation device, RebiSmart 3.0, which was then evaluated in a summative usability study involving 45 participants. The study consisted of evaluation activities - use scenarios and knowledge tasks - designed to validate mitigations to reduce the risks of not successfully completing critical tasks for successful administration of medication. During each evaluation activity, observations (including use errors, instances of moderator assistance, close calls, and difficulties) were recorded, focusing on the potential for serious harm arising from not completing critical tasks. Participants then provided their subjective assessment of RebiSmart 3.0 as part of a user needs survey that assessed device usability and design.

**Results:** Regarding critical tasks, main findings were failure to inspect/dispose of the cartridge and not washing hands or disinfecting the injection site. These issues could be readily overcome by modifying future training. In the subjective assessment, 43 out of 45 participants considered the updated device safe to use as-is. In the user needs survey, overall, the participants rated the device positively.

Conclusion: Findings validate the safety of use of the next-generation device, RebiSmart 3.0, through a comprehensive evaluation of use scenarios and knowledge tasks by the study participants, who provided positive ratings of the device in the user needs survey. **Keywords:** RebiSmart electromechanical autoinjector, adherence, interferon beta-1a, multiple sclerosis

# Plain Language Summary

The RebiSmart electromechanical autoinjector is easy to use and helps people living with multiple sclerosis (MS) to take their treatment as prescribed. In this paper, we report on a next-generation device, RebiSmart 3.0, which was designed to meet their changing needs.

Initial studies looked at a prototype RebiSmart electromechanical autoinjector: its advantages, potential faults, and opportunities to improve it. These findings were incorporated into RebiSmart 3.0 for a follow-on study on how safe and easy it is to use. In the study, 45 participants (including adults and adolescents living with MS) completed a series of critical tasks necessary for the safe operation of

the device. Participants then gave their own opinion of the device and completed a survey with questions on how easy and practical they thought the device was to use.

The test results showed that participants made mistakes that could be prevented by training, such as not inspecting or disposing of the cartridge properly and not washing their hands or disinfecting the injection site. Overall, 43 out of 45 participants considered the device as being safe to use. When asked about how easy and practical the device was to use, most participants gave the device the highest score possible. These results were used to update training materials and instructions for use.

In summary, the next-generation device, RebiSmart 3.0, is easy to use and no safety concerns were identified.

## Introduction

The extent to which a patient follows the prescribed treatment (adherence) and the period of consistent use of the prescribed medical regimen (persistence) can have important health consequences for a wide variety of chronic illnesses. For multiple sclerosis (MS), which is a chronic and degenerative disorder of the central nervous system, better adherence to treatment with interferon-beta preparations by injection is associated with a lower risk of relapse. <sup>1</sup>

To assist people living with MS with their adherence to such treatment, electromechanical autoinjectors have been developed to make the injection process more comfortable, easy, and reliable regarding dosage and timing of administration.<sup>2</sup> Subcutaneous interferon beta-1a (sc IFN β-1a), administered three times weekly, is a well-established and effective disease-modifying therapy for people living with MS and has an estimated cumulative exposure of 1,908,836 patient-years (to 30 September 2022). The RebiSmart electromechanical autoinjector – which includes the option to personalize injection attributes (injection depth, speed, and duration) and track injection history – was designed to be easy to use (as confirmed in several studies<sup>3–5</sup>) and, in turn, supports their adherence to such therapy.<sup>2,3,6–8</sup> Indeed, the RebiSmart device may improve clinical outcomes through improved adherence to treatment with sc IFN β-1a.9-12 However, it is important that the device continues to evolve over time to meet the changing needs of people living with MS. For example, earlier generations of the device have been updated on the basis of user feedback, which identified various design and usability opportunities for improvement (eg, refinement to on-screen instructions and those relating to cartridge expiry and use, as well as needle attachment and detachment).

We now report on the usability of an updated next-generation device, RebiSmart 3.0 (Figure 1), designed to assist people living with MS to adhere to their sc IFN β-1a therapy. A series of formative usability studies with a prototype device were initially conducted to identify the device's strengths and weaknesses, and potential use errors. The findings were implemented into the design and use-related risk analysis of the updated device, RebiSmart 3.0, which was subsequently evaluated in a summative usability study that also incorporated a survey of user needs. The overall aim, therefore, was to validate the updated device as safe to use by intended users in the intended use environment.

## **Methods**

# Formative Usability Studies

In early formative usability studies, 46 participants considered two electromechanical autoinjectors including the prototype RebiSmart device while an additional eight participants evaluated the instructions for use (IFU). These studies culminated in a final formative usability study in which a further nine participants, including adults living with MS (n = 3), adolescent proxy individuals (n = 3), and MS nurses (n = 3), evaluated the updated device and IFU. This study aimed to identify the device's strengths and potential use difficulties, as well as determine recommendations for improvement. The findings and recommendations were subsequently incorporated into a use-related risk analysis for the nextgeneration device (RebiSmart 3.0), which was then evaluated through a summative usability study and subjective assessment as described below.

# Summative Usability Study and Participants' Subjective Assessment

In the summative usability study, adults living with MS (n = 12), adolescents living with MS (n = 3) and adolescent proxy individuals (n = 8), lay caregivers for someone with MS and proxy lay caregivers (n = 12), and healthcare professionals (n = 10) evaluated the RebiSmart 3.0 device. Evaluation activities were selected to validate the mitigations implemented to reduce the risks associated with not completing critical tasks essential for successful administration of



Figure 1 The RebiSmart® 3.0 device is an electromechanical autoinjector to administer subcutaneous interferon beta-1a (Rebif®) for the treatment of patients with multiple sclerosis.

the medication. Critical tasks were defined as tasks that, if performed incorrectly or not performed at all, would (or could) cause serious harm to the patient or user. Each critical task was evaluated through a sequence of simulated use scenarios and knowledge tasks. During each evaluation activity, recorded observations included all use errors, instances of moderator assistance, close calls, and difficulties during device operation. The evaluation activity performance data were consolidated and analyzed, focusing on the potential for serious harm arising from the critical tasks (where harm is defined to include compromised medical care).

After the participants had completed all use scenarios and knowledge tasks, the moderator asked each participant to provide their subjective impressions and feedback concerning the device and the instructional materials. In particular, the moderator asked each participant a series of open-ended questions as to whether they considered the product (ie, the autoinjector and instructional materials) safe to use as-is, or whether modifications were required to ensure its safe use.

# User Needs Survey

Following their summative usability study session, the participants completed an evaluation of user needs and feedback statements through a series of questions, scored on a 5-point rating scale (1 being the lowest score; 5 being the highest score), to assess device usability and design. RebiSmart-experienced participants – existing users of the RebiSmart 2.0 electromechanical autoinjector – compared their current device against RebiSmart 3.0, while RebiSmart-naïve participants – having never used the RebiSmart 2.0 electromechanical autoinjector – only considered the new device.

#### Results

# Formative Usability Studies

In the final formative usability study, nine participants evaluated the prototype device. Figure 2 summarizes the device's strengths, opportunities for improvement, and the improvements that were to be implemented. Overall, the participants regarded the IFU as helpful, with opportunities for improvement including providing help with navigating the contents.

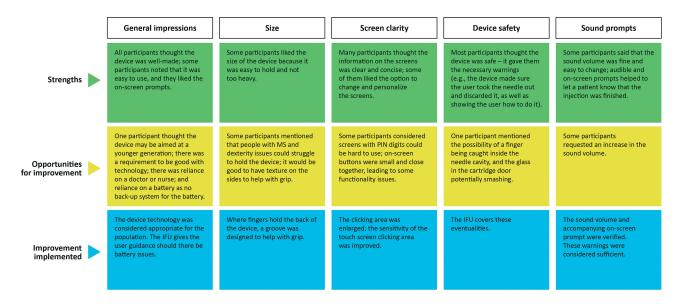


Figure 2 Strengths and opportunities for improvement of the prototype device.

All of the changes to the individual device functions that were considered to improve the prototype device and IFU are shown in <u>Supplementary Table 1</u>. These recommendations were used to inform the use-related risk analysis and improvements to the device, RebiSmart 3.0, which was then assessed in the summative usability study described below.

## Summative Usability Study

In the summative usability study, 45 participants evaluated the updated RebiSmart 3.0 device.

#### **Use Scenarios**

The performance summary of the use scenarios, designed to ensure that all critical tasks were mitigated effectively, are summarized in Table 1. Specifically, the incidences of key use errors (incidences  $\geq$ 10 are illustrated) associated with the critical tasks are detailed.

# Knowledge Tasks

The performance summary of the knowledge tasks is summarized in Table 2. Knowledge task 1 consisted of a knowledge check and a reading comprehension of the IFU, whereas knowledge task 2 concerned a reading comprehension of the onscreen instructions. To simulate the understanding of on-screen instructions for the purpose of the test session, participants were required to evaluate a paper-based test (a print of the screen text and image on paper). A summary of findings for all performance tasks evaluated is shown in Supplementary Table 2.

# Participants' Subjective Assessment

For the participants' subjective assessment of the updated device and the instructional resources, 43 out of 45 participants considered the product safe to use as-is. Modifications suggested by two participants for the device to be considered safe to use were to include a wrist strap to reduce the risk of the device being dropped (considering that the manual dexterity of a participant may change over time with reduced ability to grip the device); and to increase the clarity of the warning screens, such that the required action is clear.

# User Needs Survey

The participants of the summative usability study completed a survey of user needs. The results of the average rating of participants' scores across the 10 questions, and percentage of participants providing the highest ratings, are summarized in Table 3 and Figure 3, respectively.

Table I Key Use Errors During Use Scenarios (Summative Usability Study)

Task	Incidences of Use Errors <sup>a,b</sup> (n)	Findings	Root Causes	Outcome			
Use scenario: Admi	Use scenario: Administer injection						
Inspect new cartridge	39	Did not inspect new cartridge for particular aspects (ie, medication name, dose strength, integrity, damage)	Did not check because of study simulated environment; not usual habit to check aspects	On-screen text updated to remind user; training reinforced			
Wash hands	34	Did not wash hands	Reliance on participant to develop habit; participant perceived hands to be clean because of the simulated environment	Training reinforced to remind user			
Disinfect injection site	30	Did not disinfect the injection site	Disinfecting the injection site is not common practice in the UK; simulated environment	Training reinforced to remind user			
Dispose of old cartridge	10	Did not dispose of cartridge appropriately	Confusion between cartridge (non-sharp) and sharps containers	Training reinforced to remind user			
Use scenario: View injection history							
Check injection history	21	Did not check injection history completely	Inconspicuous scroll bar; unclear meaning of dose symbols	Training reinforced to remind user			

**Notes**: <sup>a</sup>Incidences ≥10 are illustrated. <sup>b</sup>Incidences reported represent the combined total of use errors. Some duplication of use errors occurred due to the overlap of critical tasks.

Table 2 Use Errors with Knowledge Tasks Related to Safe Use of the Device (Summative Usability Study)

	Incidences of	f Use Errors <sup>a</sup> (n)	Findings	Root Causes	Outcome
Knowledge task I	Knowledge check	IFU reading comprehension			
Inspect cartridge	36	9	Did not state to check the packaging and cartridge label for medication name, dose, signs of damage, and expiration date	Habit — would not check certain aspects of the cartridge	Information added to on-screen text to remind user to inspect cartridge
Dropped cartridge	25	6	Did not state to remove and inspect the cartridge if it is not visibly broken from the outside of the autoinjector	Reliance on prior knowledge; habit – own injection practices differ from IFU	Training notes updated to remind trainer to inform user to check IFU
Retrieve needle	23	8	Did not state check the needle's expiration date, nor to check the sterility seal for damage	Reliance on prior knowledge; habit – own injection practices differ from IFU	Training notes updated to remind trainer to inform user that needle has expiration date

(Continued)

Lin et al Dovepress

Table 2 (Continued).

	Incidences of	f Use Errors <sup>a</sup> (n)	Findings	Root Causes	Outcome
Knowledge task I	Knowledge check	IFU reading comprehension			
Determine injection site	19	3	Did not state that their HCP would advise on the correct injection site; participants stated they would use the rotation guide to determine the correct injection site	Presence of rotation guide; habit — own injection practices differ from IFU	None required as users will receive training from their HCP on correct injection site
Issue with device (eg, device is dirty)	20	I	Did not state success criteria; confusion between antibacterial/ alcohol wipe and soap	Perception of required sterility; habit – own injection practices differ from IFU	Training notes updated to remind trainer to advise of cleaning the device
Knowledge task 2	Screen reading comprehension				
Unknown cartridge status (more than 28 days)		15	Did not state that they should remove the cartridge if it was first used more than 28 days ago	Message inconsistent with cartridge recognition features; ambiguous required action	Information added to on-screen text to remind users
Needle detachment failure		14	Unable to state correct procedure to detach needle	Ambiguous phrasing	The IFU supports users to follow on-screen instructions
Needle attached at power on		13	Unable to interpret message	Unclear phrasing	On-screen prompts to be acknowledged by user before proceeding
Select site (inject a recently selected site is not recommended)		10	Stated to proceed with chosen recommended site	Ambiguous phrasing; participants expected a site to be automatically recommended	On-screen text updated to improve readability
Titration schedule not complete		10	Did not understand the word "titration"	Unfamiliar terminology	Users that require titration schedule will have received training

**Note**: <sup>a</sup>Incidences ≥10 are illustrated.

Abbreviations: HCP, healthcare professional; IFU, instructions for use.

Concerning the feedback statements, which were designed to estimate ease of use and comfort with the updated device, average scores were in the range of 4.5 to 4.9 out of 5 and up to 88% of participants provided the highest rating (Table 4). Responses to the feedback statements also showed a level of consistency between the scores awarded by RebiSmart-experienced and RebiSmart-naïve participants except for robustness, with a disparity of 3.4 versus 4.5, respectively (Table 5). Percentage of participants providing the highest ratings, according to prior experience of the RebiSmart electromechanical autoinjector, is summarized in Figure 4.

## **Discussion**

Several studies have shown that the RebiSmart electromechanical autoinjector facilitates adherence to treatment with sc IFN  $\beta$ -1a among people living with MS and, in turn, may help to improve their clinical outcomes.  $^{9-12}$  However, while

Table 3 Summary of User Needs Findings (Summative Usability Study)

User Need (Interview Question)		Average Rating of Participants' Scores (I = Lowest Score, 5 = Highest Score)
Gender-neutral device (Device perceived to be gender neutral)	Male	4.8
	Female	5.0
Set injection speed and depth (Ease of changing injection settings)		4.8
Customize device (Ease of customizing volume)		4.7
Storage case accommodates symptoms without stigmatization (Ability to accommodate symptoms)		4.5
omfort with taking device out in public		4.1
Customize device (Ease of customizing color)		4.0
Device not perceived to remind me of my disease		3.9
Carrying device when travelling, and compact storage case (Ease of device at travel)	vice when travelling, and compact storage case (Ease of device and storage case for	
Device does not look like a medical product		3.2
Device accommodates symptoms without stigmatization <sup>a</sup> (Device places a negative focus on symptoms)		1.4

**Notes**: <sup>a</sup>Rating: I = no negative focus at all, 5 = very negative focus.

easy to use,<sup>3–5</sup> the needs of people living with MS can change over time and it is therefore important that the autoinjector continues to evolve to meet such needs, as reported here.

The series of formative usability studies identified a number of recommendations to improve the existing RebiSmart device. These concerned the texture of the device to aid with handling, enlarging PIN digits to help usability, and other functionalities to assist the user (such as the ability to view injection history and settings, and audible reminders). Such

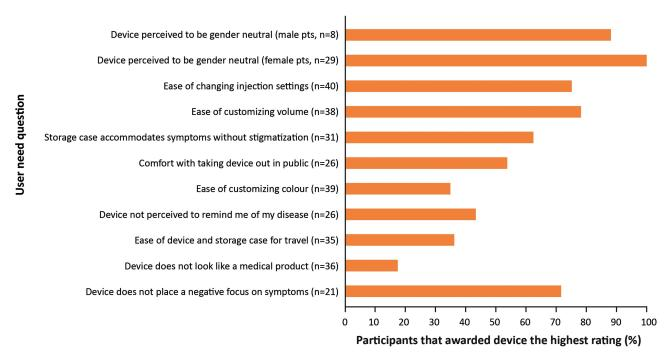


Figure 3 Percentage of participants providing the highest rating in the individual user needs survey (summative usability study).

Table 4 Summary of Feedback Statements Findings (Summative Usability Study)

Functionality (Feedback Statement)	Average Rating by Participants (I = Strongly Disagree, 5 = Strongly Agree)	Participants Providing Highest Rating n/N (%)
Use confidence (Comfortable with self-use)	4.9	35/40 (88)
Smartphone comparison (Device is as easy as a smartphone)	4.7	28/37 (76)
Smartphone comparison (Device resembles a smartphone)	4.5	24/39 (62)
Injection stability (Injection button allows stable injections)	4.5	27/40 (68)

**Table 5** Summary of Feedback Statements Findings According to Prior Experience with the RebiSmart Electromechanical Autoinjector (Summative Usability Study)

Functionality (Feedback Statement)	Average Rating by Participants (I = Strongly Disagree, 5 = Strongly Agree)		
	RebiSmart-Experienced	RebiSmart-Naïve	
Battery (Rechargeable battery is environmentally friendly)	4.9	4.1	
Usability (Device is easy to use)	4.6	-	
Data transmission (Transmitting data is easy)	4.6	4.6	
Device weight (Device is light and easy to handle)	4.5	3.9	
Position injection button (Button position allows easy injections)	4.4	4.6	
Device volume level (Device is quiet)	4.2	4.1	
Robustness (Device is robust)	3.4	4.5	

improvements – including a groove to help with grip, enlarging the clicking area of the touch screen and accompanying the audible sound with an on-screen prompt – were implemented for the next-generation device, RebiSmart 3.0. A summative usability study then allowed for a full assessment of the safe use of the device by 45 participants. During this study, key use errors (and their root causes) associated with critical tasks that may lead to the potential for harm to the user were able to be identified. Examples of such errors mainly occurred with disposing of the old cartridge and inspecting the new one, and not washing hands or disinfecting the injection site. Such errors were largely thought to be due to existing personal habits of participants, which could be readily overcome by modifying future training.

Knowledge tasks were used to assess participants' understanding of the IFU that accompanies the updated device. The root causes of many of the associated use errors arose from the participants relying on their prior understanding and habits rather than learning of special details or nuances that were detailed within the IFU. Importantly, when prompted, and on reading the IFU, the number of use errors by participants decreased. The outcomes of the knowledge tasks were that on-screen text reminders were added, and training notes were reinforced, so that the trainer would be reminded to inform the user of the common use errors.

The participants' subjective assessment of RebiSmart 3.0 was positive, with 43 out of 45 participants considering the updated device as safe to use in its current format. Moreover, in response to the 10 user needs questions, most participants awarded the updated device the highest score (5 out of 5) to each user need question. Favorable findings were also apparent for the feedback statements that were designed to estimate ease of use and comfort with the updated device, and there was also a level of general consistency between the scores awarded by RebiSmart-experienced and

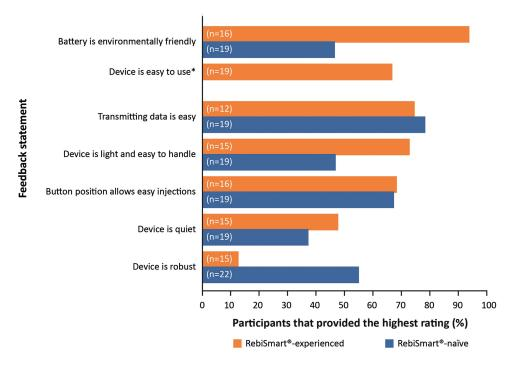


Figure 4 Percentage of participants providing the highest rating of the individual feedback statements, according to prior experience of the RebiSmart<sup>®</sup> electromechanical autoinjector (summative usability study). \*Considered by RebiSmart<sup>®</sup>-experienced participants only, in comparison to RebiSmart<sup>®</sup> 2.0.

RebiSmart-naïve participants. The only exception concerned robustness, which may arise from the RebiSmart-experienced users' prior knowledge of the RebiSmart 2.0 device.

A major strength of the study is that, by assessing the RebiSmart 3.0 device through a rigorous set of critical tasks by way of simulated use scenarios and knowledge tasks, and evaluating responses to a series of user needs questions and feedback statements, the results provide a high level of confidence in the usability of the updated device. Potential limitations include the relatively small number of participants, which is typical for this type of qualitative research. An additional limitation is that the user was not in context of a real-life injection process, and the simulated test environment meant that some participants were not necessarily completing routine tasks as they typically would in their own surroundings (eg, hand washing). We also need to consider that the extended time spent in the test environment (2 hours compared with usual practice of 10 minutes) may have led participants to become fatigued by the test procedures. Further studies are also needed to evaluate the benefit of the RebiSmart 3.0 device in terms of assisting people living with MS to adhere to long-term treatment with sc IFN  $\beta$ -1a.

#### **Conclusions**

Our findings confirm the safety of use of the updated next-generation RebiSmart 3.0 electromechanical autoinjector, resulting from a thorough evaluation of use scenarios and knowledge tasks by the study participants and a user needs survey that demonstrated a high level of satisfaction with the device.

# **Data Sharing Statement**

Any requests for data by qualified scientific and medical researchers for legitimate research purposes will be subject to Merck's Data Sharing Policy. All requests should be submitted in writing to Merck's data sharing portal <a href="https://www.merckgroup.com/en/research/our-approach-to-research-and-development/healthcare/clinical-trials/commitment-responsible-data-sharing.html">https://www.merckgroup.com/en/research/our-approach-to-research-and-development/healthcare/clinical-trials/commitment-responsible-data-sharing.html</a>. When Merck has a co-research, co-development, or co-marketing or co-promotion agreement, or when the product has been out-licensed, the responsibility for disclosure might be dependent on the agreement between parties. Under these circumstances, Merck will endeavor to gain agreement to share data in response to requests.

Lin et al **Dove**press

## **Ethics Approval and Informed Consent**

This project follows the ethical and deontological principles marked by the principles of the Declaration of Helsinki and the Convention of the Council of Europe for the protection of human rights and the dignity of the human being regarding the applications of biology and medicine. All participants were asked to provide their individual informed consent to the study, which informed the participants about the purpose of the study, any risks related to being in the study, and their rights as study participants. For adolescent participants, both the adolescent (assent form) and parent (consent form) had to review and sign the form. The study participants were exposed to minimal physical and psychological risk. Specifically, the summative usability study was a simulated use study where no actual injections were administered. Instead, all injections took place into an injection pad and participants interacted with inactive placebo. Furthermore, the participants interacted with the autoinjector under the supervision of study personnel who are trained on human subject's protection, to ensure participants' comfort, safety, and overall wellbeing. As such, the participants were exposed to minimal physical and psychological risks that do not differ from everyday life. Therefore, no ethics or institutional review board approval was sought.

## **Acknowledgments**

Medical writing assistance was provided by Claire Snaith of inScience Communications, Springer Healthcare Ltd., UK, and supported by Merck.

#### **Author Contributions**

All authors made a significant contribution to the work reported, whether that is in the conception, study design, execution, acquisition of data, analysis and interpretation, or in all these areas; took part in drafting, revising or critically reviewing the article; gave final approval of the version to be published; have agreed on the journal to which the article has been submitted; and agree to be accountable for all aspects of the work.

## **Funding**

This work was supported by Merck (CrossRef Funder ID: 10.13039/100009945).

#### **Disclosure**

Y-TL is an employee of Ares Trading SA, Eysins, Switzerland, an affiliate of Merck KGaA. TW and PB are employees of Emergo by UL, Utrecht, The Netherlands, which received funding from Merck for this study. CW is an employee of Emergo by UL, Cambridge, UK, which received funding from Merck for this study. DJ is an employee of Merck Serono Ltd., Feltham, UK, an affiliate of Merck KGaA. MK is a former employee of Ares Trading SA, Eysins, Switzerland, an affiliate of Merck KGaA; current affiliation: EMD Serono, Inc., Rockland, MA, USA, an affiliate of Merck KGaA. The authors report no other conflicts of interest in this work.

#### References

- 1. Steinberg SC, Faris RJ, Chang CF, Chan A, Tankersley MA. Impact of adherence to interferons in the treatment of multiple sclerosis: a non-experimental, retrospective, cohort study. Clin Drug Investig. 2010;30(2):89-100. doi:10.2165/11533330-000000000-00000
- 2. Lugaresi A, Florio C, Brescia-Morra V, et al. Patient adherence to and tolerability of self-administered interferon beta-la using an electronic autoinjection device: a multicentre, open-label, Phase IV study. BMC Neurol. 2012;12:7. doi:10.1186/1471-2377-12-7
- 3. Bayas A, Ouallet JC, Kallmann B, Hupperts R, Fulda U, Marhardt K. Adherence to, and effectiveness of, subcutaneous interferon β-1a administered by RebiSmart in patients with relapsing multiple sclerosis: results of the 1-year, observational SMART study. Expert Opin Drug Deliv. 2015;12 (8):1239-1250. doi:10.1517/17425247.2015.1057567
- 4. Valis M, Sarlakova J, Haluskova S, et al. An observational study demonstrating the adherence and ease of use of the injector device, RebiSmart. Expert Opin Drug Deliv. 2020;17(5):719-724. doi:10.1080/17425247.2020.1742694
- 5. Pavelek Z, Novotny M, Klimova B, et al. DORADA adherence study: full view into RebiSmart subdomains parameters in multiple sclerosis treatment. Curr Med Res Opin. 2021;37(4):589-596. doi:10.1080/03007995.2021.1880886
- 6. Edo Solsona MD, Monte Boquet E, Casanova Estruch B, Poveda Andres JL. Impact of adherence on subcutaneous interferon beta-1a effectiveness administered by RebiSmart in patients with multiple sclerosis. Patient Prefer Adherence. 2017;11:415-421. doi:10.2147/PPA.S127508
- 7. Lugaresi A, De Robertis F, Clerico M, et al. Long-term adherence of patients with relapsing-remitting multiple sclerosis to subcutaneous self-injections of interferon beta-1a using an electronic device: the RIVER study. Expert Opin Drug Deliv. 2016;13(7):931–935. doi:10.1517/ 17425247.2016.1148029

https://doi.org/10.2147/PPA.S414151 1932

8. Willis H, Webster J, Larkin AM, Parkes L. An observational, retrospective, UK and Ireland audit of patient adherence to subcutaneous interferon beta-1a injections using the RebiSmart injection device. *Patient Prefer Adherence*. 2014;8:843–851. doi:10.2147/PPA.S54986

- 9. Devonshire VA, Feinstein A, Moriarty P. Adherence to interferon beta-1a therapy using an electronic self-injector in multiple sclerosis: a multicentre, single-arm, observational, phase IV study. *BMC Res Notes*. 2016;9:148. doi:10.1186/s13104-016-1948-z
- 10. Krol M, de Voer G, Osowski U. Patient adherence to subcutaneous IFN beta-1a injections using the RebiSmart injection device: a retrospective real-world study among Dutch and German patients with multiple sclerosis. *Patient Prefer Adherence*. 2017;11:1189–1196. doi:10.2147/PPA. S130985
- 11. Pedersen ED, Stenager E, Vadgaard JL, et al. Adherence to subcutaneous interferon beta-1a treatment using an electronic injection device: a prospective open-label Scandinavian noninterventional study (the ScanSmart study). Patient Prefer Adherence. 2018;12:569–575. doi:10.2147/PPA.S154417
- 12. Rieckmann P, Ziemssen T, Penner IK, et al. Adherence to subcutaneous interferon beta-1a in multiple sclerosis patients receiving periodic feedback on drug use by discussion of readouts of their RebiSmartinjector: results of the prospective cohort study REBIFLECT. *Adv Ther.* 2022;39 (6):2749–2760. doi:10.1007/s12325-022-02100-w

#### Patient Preference and Adherence



## Publish your work in this journal

Patient Preference and Adherence is an international, peer-reviewed, open access journal that focusing on the growing importance of patient preference and adherence throughout the therapeutic continuum. Patient satisfaction, acceptability, quality of life, compliance, persistence and their role in developing new therapeutic modalities and compounds to optimize clinical outcomes for existing disease states are major areas of interest for the journal. This journal has been accepted for indexing on PubMed Central. The manuscript management system is completely online and includes a very quick and fair peer-review system, which is all easy to use. Visit http://www.dovepress.com/testimonials.php to read real quotes from published authors.

Submit your manuscript here: https://www.dovepress.com/patient-preference-and-adherence-journal





