ORIGINAL RESEARCH

Analysis of the Health and Budgetary Impact of Chondroitin Sulfate Prescription in the Treatment of Knee Osteoarthritis Compared to NSAIDs and **COXIBs**

This article was published in the following Dove Press journal: ClinicoEconomics and Outcomes Research

Carlos Rubio-Terrés¹ Miguel Bernad Pineda² Marta Herrero³ Carlos Nieto³ Darío Rubio-Rodríguez¹

¹Health Value, Madrid, Spain; ²Rheumatology Department, Hospital Universitario La Paz, Madrid, Spain; ³Reig Jofre, Barcelona, Spain

Background: Chondroitin sulfate, alone or associated with glucosamine (CS), is an effective treatment of osteoarthritis, better tolerated than non-steroidal anti-inflammatory drugs (NSAIDs) and cyclooxygenase 2 inhibitors (COXIBs) at gastrointestinal, cardiovascular and renal levels. Objective: To estimate the health impact (toxicity by NSAIDs/COXIBs avoided with CS with or without glucosamine) and economic impact (savings due to avoided toxicities) of treatment of knee osteoarthritis with CS compared to NSAIDs/COXIBs, as a consequence of the avoidance of mild-moderate or severe gastrointestinal adverse effects (GIAE), ischaemic heart disease (IHD), acute kidney insufficiency (AKI) and chronic kidney failure (CKF).

Methods: We compared the current situation (available reimbursed prescription with CS) with a hypothetical situation without CS (treatment only with NSAIDs/COXIBs). The frequency of GIAE, IHD, AKI and CKF with CS and NSAIDs/COXIBs was obtained from published ad hoc studies. The cost of AE management and of the drugs (180 days of treatment) was obtained from Spanish sources. A probabilistic economic model was made for a 3-year period, both at national (NHS) and regional levels. Sensitivity analyses were performed for different durations of treatment (90 and 240 days).

Results: In Spain, it is estimated that 519,130, 513,616 and 507,377 patients with knee osteoarthritis will be treated with NSAIDs/COXIBs and 112,775, 114,963 and 117,262 with CS in 2020, 2021 and 2022, respectively. Due to better CS tolerability, 55,098 mild-moderate GIAE, 3060 severe GIAE, 204 IHD, 1089 AKI and 733 CKF would be avoided in 3 years. Discounting the cost of the drugs, the three-year savings for the NHS would be 21.8 (12.7-29.5) million euros.

Conclusion: Due to its better tolerability profile, CS treatment is expected to prevent thousands of AEs over the next 3 years, some of which may be life-threatening for patients, while generating considerable savings for the NHS.

Keywords: osteoarthritis, chondroitin sulfate, glucosamine, budgetary impact, health impact

Introduction

The most recent literature suggests that chondroitin sulfate, alone or associated with glucosamine (CS), is an effective treatment for osteoarthritis, according to most of the available studies published in the period 2008–2018. ^{1–8} Although doubts were raised in a meta-analysis published in 2010, the reliability of the results of this study was highly questioned due to possible methodological deficiencies. 10-12 On the other hand, the

Correspondence: Darío Rubio-Rodríguez Health Value, C/ Virgen de Aránzazu, 21, Madrid 28034, Spain Email drubiorodriguez@healthvalue.org

efficacy of CS has been confirmed more recently in three randomised, double-blind clinical trials in patients with knee osteoarthritis: the MOVES⁴ study, in which it was found that the combination of CS with glucosamine would have similar efficacy to that of celecoxib; in the MOSAIC⁵ study, in which the superiority of CS over celecoxib in reducing cartilage volume loss was demonstrated through a 2-year follow-up; and finally, in the CONCEPT⁶ study, in which CS was superior to placebo and similar to celecoxib in reducing pain and improving joint function for 6 months in symptomatic patients. These results were also confirmed in a metaanalysis published in 2018.8 CS is currently recommended for the treatment of knee osteoarthritis by, among others, the guidelines of the Spanish Society of Rheumatology, ^{13,14} the European League Against Rheumatism¹⁵ and those published by the European Society for Clinical and Economic Aspects of Osteoporosis, Osteoarthritis and Musculoskeletal Diseases (ESCEO). 16

On the other hand, as demonstrated in a recent metaanalysis, ¹⁷ CS is well tolerated. In fact, CS and glucosamine were not associated with an increased risk of adverse effects (AE) compared to placebo. ¹⁷ This good tolerability of CS contrasts with the toxicity problems described for NSAIDs/COXIBs¹⁸ at gastrointestinal, ¹⁹ cardiovascular²⁰ and renal²¹ levels.

In 2010 and 2017 two economic analyses^{22,23} were published that analysed the efficiency of CS compared to NSAIDs. The VECTRA²² study concluded that, compared to NSAIDs, CS is a treatment with lower costs and better gastrointestinal tolerability in the management of osteoarthritis. It was estimated that for every 10,000 patients treated with CS, 2666 gastrointestinal AEs (GIAEs) would be avoided and that, over a period of 3 years, savings of 38.7 million euros would be generated for the National Health System (NHS). The study, subsequently limited to Catalonia (Spain),²³ concluded that treatment of 67,904 patients with CS osteoarthritis instead of NSAIDs would prevent 18,103 mild-moderate and 611 severe episodes of GIAEs annually, as well as 34 ischaemic heart disease (IHD) associated with NSAIDs. The annual savings from avoiding these episodes of GIAE and IHD were estimated at 5.8 million euros and 463,000 euros, respectively.

This study's objective was to estimate the health impact (toxicity by NSAIDs/COXIBs avoided with CS) and economic impact (savings due to avoided toxicities) of the treatment of symptomatic knee osteoarthritis with CS compared to NSAIDs/COXIBs, as a consequence of the avoidance of mild-moderate or severe GIAEs, IHD and

acute kidney injury (AKI) and chronic kidney failure (CKF).

Methods

Economic Model

A probabilistic economic model was performed, using a second-order Monte Carlo simulation^{24–28} with two objectives: (i) to explore the effect of the uncertainty of the variables in the model (population under treatment with CS or with NSAIDs/COXIBs, probability of suffering the different AEs, AE management costs), in a hypothetical cohort of 1000 patients with symptomatic knee osteoarthritis; and (ii) to calculate the 95% CI of the main results of the analysis (AEs avoided, total savings from the AEs avoided). A probabilistic analysis was performed, considering that the frequencies of the adverse effects and the probabilities are adjusted to beta distributions and the unit costs of the adverse effects are adjusted to gamma distributions.²⁹

Population

The evolution of a hypothetical cohort of patients with knee osteoarthritis was modelled. The prevalence of knee osteoarthritis in Spain, in patients over 40 years of age, was obtained from the EPISER study of the Spanish Society of Rheumatology³⁰ (Table 1). The population over 40 years of age in Spain (and the autonomous communities [regions]), projected for 2020-2022, was obtained from the National Institute of Statistics' database³¹ (Table 1). The percentage of patients with osteoarthritis following pharmacological treatment was obtained from a study on drug use in osteoarthritis in Catalonia (Spain). 32 The percentage of patients with symptomatic osteoarthritis treated regularly or occasionally with NSAIDs/COXIBs was obtained from the same source³² (Table 1). "Regular" use was understood to mean a medication possession ratio (MPR) ≥50% and "occasional" use with an MPR $\geq 25\%$ and <50%.³²

Based on these data and the number of units sold in the period July 2018 to July 2019 of Condrosan®/Condrosulf®/CS Kern and Droglican® (IQVIA market data, 2019), the number of patients with knee osteoarthritis treated with NSAIDs/COXIBs and CS with or without glucosamine in Spain and in the autonomous communities (regions) was calculated^{33,34} (Table 1). Sensitivity analyses were performed based on the minimum and maximum values shown in Table 1. The details of the population calculations are presented in Table 1.

Table I Population Estimates for Spain Considered in the Study

Calculation of	Item	Mean Value (Minimum- Maximum)	References
Prevalence of knee osteoarthritis (age ≥ 40 years)	-	13.9% (12.7–15.1%)	Seoane, 2018 ³⁰
Population over 40 (± 1%)	2020 2021 2022	27,594,179 (27,318,237–27,870,120) 27,301,059 (27,028,048–27,574,069) 26,969,439 (26,699,744–27,239,133)	INE, 2019 ³¹ INE, 2019 ³¹ INE, 2019 ³¹
Estimated number of patients with gonarthrosis	2020 2021 2022	3,835,591 (3,469,416–4,208,388) 3,794,847 (3,432,562–4,163,684) 3,748,752 (3,390,868–4,113,109)	Calculation I Calculation I Calculation I
% of patients with osteoarthritis receiving drug therapy	-	93.99% (93.86–94.11%)	Wilson, 2015 ³²
% of patients with osteoarthritis treated with NSAIDs/COXIBs	Acc. to the MPR*	14.40%	Wilson, 2015 ³²
% of patients with osteoarthritis treated with CS	Acc. to the MPR*	21.2%	Wilson, 2015 ³²
No. of patients with knee osteoarthritis treated with NSAIDs/COXIBs (MPR \geq 50%)*	2020 2021 2022	519,130 (422,029–627,345) 513,616 (417,546–620,681) 507,377 (412,474–613,142)	Calculation 2 Calculation 2 Calculation 2
No. of Droglican [®] units foreseen, based on annual sales up to July 2019 (± 10%)***	2020 2021 2022	392,491 (353,242–431,740) 400,341 (360,307–440,375) 408,348 (367,513–449,182)	Reig Jofre, 2019
No. of units of Condrosan®/Condrosulf®/CS Kern foreseen, based on annual sales up to July 2019 (\pm 10%)**	2020 2021 2022	2,993,624 (2,694,262–3,292,986) 3,053,496 (2,748,147–3,358,846) 3,114,566 (2,803,110–3,426,023)	Reig Jofre, 2019
Estimated number of patients treated with Droglican	2020 2021 2022	6934 (6241–7627) 7073 (6365–7780) 7214 (6493–7936)	Calculation 3 Calculation 3 Calculation 3
Estimated number of patients treated with Condrosan®/Condrosulf®/CS Kern	2020 2021 2022	105,775 (95,197–116,352) 107,890 (97,101–118,679) 110,048 (99,043–121,053)	Calculation 3 Calculation 3 Calculation 3

Notes: Calculation 1: 27,594,179*13.9%=3,835,591 (the rest is the same). Calculation 2: 3,835,591 *93.99%*14.4%=519,130 (the rest is the same). Calculation 3: For Condrosan®/Condrosulf®/CS Kern: (2,993,624 units*60 capsules per unit)/(2 capsules/day of Condrosan® [800 mg/day]*180 days of treatment according to their summary of product characteristics)*21.2% (MPR)= 105,775 patients (Condrosan, 2019³³). Same for Droglican (Droglican, 2019³⁴). *MPR (medication possession ratio) \geq 50% (regular use of the drug). **An annual increase in sales of 2% is expected.

Abbreviation: CS, chondroitin sulfate with or without glucosamine.

Variables and Scenarios Analysed

The budgetary and health impact study was performed to estimate: (i) cost of GIAEs (mild-moderate and severe) and episodes avoided with CS; (ii) the cost of IHD and episodes avoided with CS; (iii) the cost of AKI and CKF and episodes avoided with CS. To this end, the following scenarios were compared: (i) with CS: the current scenario, in which NSAIDs/COXIBs and CS, as reimbursed prescription drugs, are used for the treatment of knee osteoarthritis; (ii) without CS: a hypothetical scenario, in which only NSAIDs/COXIBs are available for the treatment of knee osteoarthritis. We compared the current situation (of patients treated with CS or NSAIDs/

COXIBs, 18% would be treated with CS and 82% with NSAIDs/COXIBs) with a hypothetical situation without CS (100% treated with NSAIDs/COXIBs). The objective of this comparison was to estimate and highlight the health and economic contribution of CS in the treatment of knee osteoarthritis.

An analysis was carried out for the national population and a sub-analysis at the regional level.

Time Horizon

The simulation covered a period of 3 years (2020 to 2022). Health and economic impacts were calculated for annual cycles.

Rubio-Terrés et al Dovepress

Perspective of the Analysis

That of the NHS, so only direct health costs were considered.

Costs Analysed

The following costs were analysed: (i) the cost of managing AEs (mild-moderate or severe GIAE, IHD, AKI and CKF); (ii) the cost of acquiring the drugs (CS with or without glucosamine, NSAIDs/COXIBs). The costs are presented in euros (€) updated to 2019.

Costs and Probabilities of AEs

The unit costs of handling the AEs analysed are shown in Figure 1. The probabilities of the appearance of the different AEs are presented in Figure 2.

GIAE

The unit costs of a mild-moderate GIAE (\in 240) and a severe GIAE (\in 2857) were obtained from the VECTRA²² study, whose original source was the public prices of the regions (Figure 1).

The annual probabilities of suffering a mild-moderate GIAE (0.64% with CS; 16.19% with NSAIDs/COXIBs) or severe (0% with CS; 0.42% with NSAIDs/COXIBs) GIAE were obtained from the GI-REASONS^{19,35} study (Figure 2). In the GI-REASONS study, 10 and 18 severe and 415 and 683 mild-moderate GIAE with celecoxib and NSAIDs, administered over 6 months, were reported in a cohort of 3970 and 3951 patients with osteoarthritis, respectively. ^{19,35} On the other hand, according to the Spanish Agency of Medicines and Medical Devices. ³⁶ COXIBs and NSAIDs

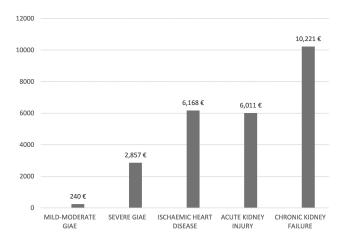


Figure I AE management costs.

Note: Data from these studies. 22,23,40

Abbreviations: AE, adverse effects; GIAE, gastrointestinal AE.

are used in 16.08% and 83.92% of patients, respectively. Consequently, the annual probabilities of suffering from a GIAE were calculated. For example, the probability of mild-moderate GIAE with NSAIDs/COXIB would be [10.45%*16.08%] + [17.29%*83.92%] =16.19%. These assumptions are more conservative than those adopted in the previously published VECTRA study.²²

IHD

The economic impact of IHD was calculated from the public prices of DRG 121, 122, 123 and $140^{23,37}$ according to the frequency observed in the study by the Jordi Gol Primary Care Research Institute^{20,23} (Figure 1). According to this study, the probability of a patient with osteoarthritis treated with NSAIDs/COXIBs suffering from a coronary ischaemic event would be 0.120% (0.105–0.139%). In the case of treatment with CS it would be 0.070% (0.063–0.077%)^{20,23} (Figure 2).

These estimates were calculated considering that NSAIDs increase the risk of IHD only in patients at high cardiovascular risk, according to the study by De Abajo et al,³⁸ and that these patients are 50% of the total patients with vascular risk, according to the aforementioned Catalonian study.²⁰ The increased risk of ischaemic stroke associated with NSAIDs, not considered in this study, has also been highlighted in another published Spanish study.³⁹

AKI and CKF

The economic impact of AKI and CKF was calculated from public health prices⁴⁰ (Figure 1). The frequency of AKI (0.31%) and CKF (0.21%) associated with NSAIDs/COXIBs was obtained from the study by Nelson et al,²¹ a retrospective study that included a large cohort of patients in the USA, treated with NSAIDs/COXIBs for at least 7 months of observation (Figure 2).

Drugs Costs

The average annual cost of treatment with CS was calculated as indicated in Table 2.^{33,34,41} The average cost of CS and NSAIDs/COXIBs was calculated for different durations of treatment over the period of 1 year: 180 days (6 months) in the base case of the analysis and 90 or 240 days (3 or 8 months) for the sensitivity analysis. According to its summary of product characteristics, CS treatment should be carried out for at least 3 months, although in patients with significant inflammatory symptoms, after a rest period of 2 months, treatment could be started again following the same cycle.³³ Therefore, over the period of 1 year, CS treatment could range from

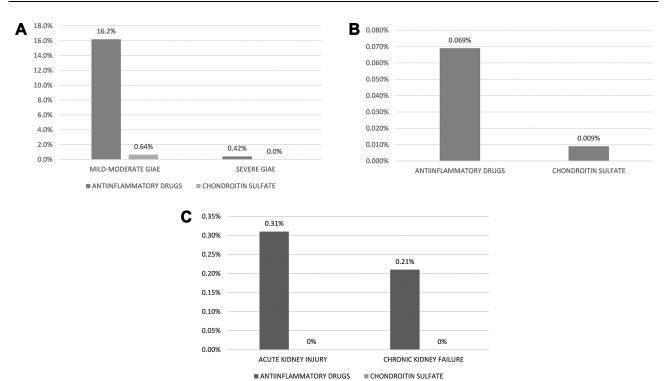


Figure 2 Probability of the appearance of AEs with CS or anti-inflammatory drugs (NSAIDs/COXIBs). (A) Gastrointestinal AE; (B) ischaemic heart disease; (C) acute kidney injury/chronic kidney failure.

Note: Data from these studies. 19–21

Abbreviations: AE, adverse effects; GIAE, gastrointestinal AE; CS, chondroitin sulfate with or without glucosamine; IHD, ischaemic heart disease; AKI, acute kidney injury; CKF, chronic kidney failure.

a minimum of 3 months to a maximum of 8 months. In the case of CS with glucosamine, it is advisable to administer it for a period of at least 6 months.³⁴ With respect to

NSAIDs/COXIBs, the duration of the treatment is highly variable, depending on the different studies. In the GI-REASONS^{19,35} study, a randomised clinical trial aimed

Table 2 Average Cost per Patient of Treatment with CS

Item	cs	CS + GLU	References
Pharmaceutical form	Capsules	Capsules	Condrosan, 2019 ³³
Drug	CS	CS/Glucosamine	Droglican, 2019 ³⁴
Dose/unit (mg)	400	1200/1500	
No. of units	60	90	
Retail Price	€15.50.	€17.80	BotPlus, 2019 ⁴¹
Price/unit	€0.26*	€0.20	Calculation I
Dose/day (mg)	800	7200/9000	Condrosan, 2019 ³³ Droglican, 2019 ³⁴
No. of units/day	2	6	
Cost/day	€0.52*	€1.20	Calculation 2
Duration of Treatment Base case (A. sensitivity)	180 days (90 and 240 days)		Condrosan, 2019 ³³ Droglican, 2019 ³⁴
ANNUAL cost per patient Base case (A. sensitivity)	€93.60* (€46.80 – €124.80)	€216.00 (€108.00 - €288.00)	Calculation 3

Notes: *Calculation 1: €15.50/60= €0.26; Calculation 2: €0.26 x 2= €0.52; Calculation 3: €0.52 x 180= €93.60.

 $\label{lem:abbreviations: CS, chondroitin sulfate; CS+GLU, CS with glucosamine.} \\$

Rubio-Terrés et al Dovepress

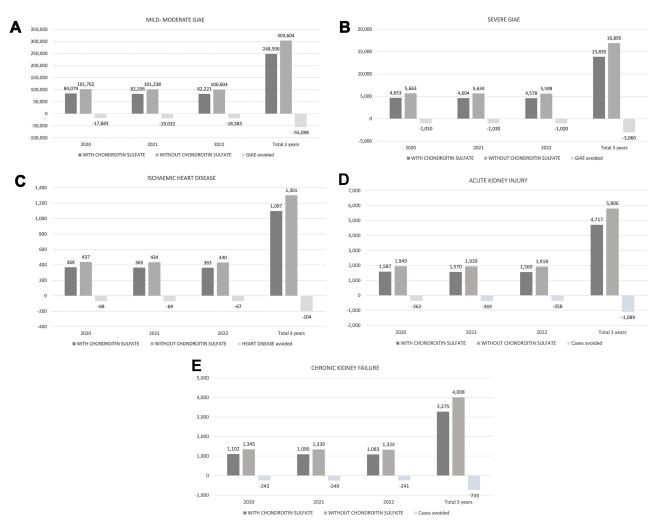


Figure 3 Estimated frequency of AE with and without CS. (A) Mild-moderate GIAE; (B) Severe GIAE; (C) Ischaemic heart disease; (D) Acute kidney injury; (E) Chronic kidney failure. Abbreviations: AE, adverse effects; CS, chondroitin sulfate with or without glucosamine; GIAE, gastrointestinal AE.

at analysing the GIAEs associated with celecoxib and the NSAIDs/COXIBs, treatment duration was 6 months. This study was used to obtain the average frequency of GIAEs with NSAIDs/COXIBs used in the economic model. Consequently, an average treatment duration of 180 days, between a minimum of 30 and a maximum of 240 treatment days per year, was considered in the base case.

The average cost per patient treated with NSAIDs/COXIBs in the base case (180 days of treatment) was estimated at €45.68.^{36,42} It was calculated from the report on the use of non-steroidal anti-inflammatory drugs in Spain during the period 2013–2016, published by the Spanish Agency of Medicines and Medical Devices³⁶ and from current prices by homogeneous grouping published by the Ministry of Health.⁴² The daily doses of the various NSAIDs/COXIBs were obtained from the VECTRA²² study.

Base Case and Sensitivity Analysis

The base case was analysed for a treatment duration of 180 days. Sensitivity analyses were performed for treatment durations of 90 and 240 days.

Results

National Results

In Spain, it is estimated that 519,130, 513,616 and 507,377 patients will be treated with NSAIDs/COXIBs with knee osteoarthritis and 112,775, 114,963 and 117,262 with CS in 2020, 2021 and 2022, respectively.

Due to the improved tolerability of CS, 55,098 mild-moderate GIAE, 3060 severe GIAE, 204 IHD, 1089 AKI and 733 CKF would be avoided in 3 years (Figure 3).

Discounting the cost of the drugs, the three-year savings for the NHS would be 21.8 (12.7–29.5) million euros.

Table 3 Economic Impact of Knee Osteoarthritis Treatment with/without CS

Treatment Duration (Days)	Year	Savings from Avoiding AE	Additional Cost of the CS	Net Savings from Avoiding AE with the CS	Probability of Savings with CS
180	2020	€13,540,448	€6,249,466	€-7,291,022	72.2%
	2021	€13,774,179	€6,374,456	€-7,399,724	
	2022	€13,630,133	€6,501,945	€-7,128,188	
	Total	€40,944,800	€19,125,867	€-21,818,933	
90	2020	€12,907,221	€3,124,733	€-9,782,488	74.0%
	2021	€13,148,524	€3,187,228	€-9,961,296	
	2022	€13,008,602	€3,250,927	€-9,757,629	
	Total	€39,064,347	€9,562,934	€-29,501,413	
240	2020	€12,492,110	€8,332,622	€-4,159,488	68.0%
	2021	€12,735,315	€8,499,274	€-4,236,040	
	2022	€12,957,509	€8,669,260	€-4,288,249	
	Total	€38,184,934	€25,501,156	€-12,683,778	

Abbreviation: CS, chondroitin sulfate with or without glucosamine.

The probability of savings with CS alone or associated with glucosamine was 72.2% (74.0–68.0%) (Table 3).

Regional Results

The regional results are presented in Table 4.

Discussion

According to this study, due to its improved tolerability profile, CS treatment is expected to prevent thousands of AEs over the next 3 years, some of which may put patients' lives at risk, while generating considerable savings for the NHS.

In assessing these results, we must consider their strengths and weaknesses. The consistency of the sources used to obtain the main variables of the analysis can be considered a strength of the study. Given that the study is an economic model, the population and adverse effect frequency data were obtained, respectively, from epidemiological studies or data^{30,31} and from clinical megatrials¹⁹ or observational studies.^{20,21} The prevalence of knee osteoarthritis in Spain was obtained from the the **EPISER** study of Spanish Society Rheumatology.³⁰ The population over 40 years of age in Spain was obtained from the National Institute of Statistics' database.³¹ The percentage of patients with osteoarthritis following pharmacological treatment was obtained from a study on drug use in osteoarthritis in Catalonia.³² Finally, the percentage of patients with osteoarthritis treated regularly or occasionally with NSAIDs/COXIBs was obtained from the same source,³²

a Spanish study that included 238,536 participants, followed between 2006 and 2010.

Although it should be remembered that this is a theoretical model (which is, by definition, a simplified simulation of reality), a probabilistic model was carried out designed to explore the effect of the uncertainty of the variables in the model and calculating the 95% CI of the main results of the analysis (AEs avoided, total savings from AEs avoided). This type of model allows a better simulation of clinical reality.^{24–29}

The results obtained in this study are consistent with those of two previously published Spanish economic analyses. ^{22,23}

With regard to the weaknesses, perhaps the most noteworthy is the calculation of the estimated number of patients treated with CS or NSAIDs/COXIBs. However, this number was calculated according to the available epidemiological and population data and was the subject of a sensitivity analysis as shown in Table 1.

The study did not consider patients receiving CS and NSAIDs concomitantly, which is estimated to be 12% of patients treated with CS according to the VECTRA²² study and 2.17% in the study by Wilson et al,³² and should therefore also be considered a limitation of the study.

Conclusions

Due to its improved tolerability profile, CS treatment is expected to prevent thousands of AEs over the next 3 years, some of which may be life-threatening for patients, while generating considerable savings for the NHS.

Rubio-Terrés et al Dovepress

Table 4 Estimated Costs (€) of GIAE, IHD, AKI and CKF, Additional Costs and Costs Avoided with CSs. By Autonomous Community (Region)*

Region	Savings frow with CS	Savings from Avoiding with CS	ıg Adverse Effects (€)	ffects (€)	Additiona	Additional Cost with the CS (€)	the CS (€)		Total Saving	Total Savings with CS (€)	()	
	2020	2021	2022	Total	2020	2021	2022	Total	2020	2021	2022	Total
Andalusia	2,167,633	2,206,403	2,224,746	6,598,782	1,017,194	1,037,538	1,058,288	3,113,020	-1,150,439	-1,168,865	-1,166,458	-3,485,762
Aragon	470,624	480,791	490,623	1,442,038	267,730	273,085	278,547	819,362	-202,894	-207,706	-212,076	-622,676
Asturias (Principality of)	413,734	421,762	424,067	1,259,563	199,744	203,739	207,814	611,297	-213,990	-218,023	-216,253	-648,266
Balearic Islands	357,868	364,344	364,565	1,086,777	175,742	179,257	182,842	537,841	-182,126	-185,088	-181,723	-548,937
Canary Islands	695,922	709,298	737,628	2,142,848	358,053	365,214	372,518	1,095,786	-337,869	-344,084	-365,110	-1,047,063
Cantabria	163,950	167,295	169,644	500,889	82,274	83,919	85,598	251,791	-81,676	-83,375	-84,046	-249,097
Castile and Leon	1,025,191	1,044,842	1,085,188	1,478,191	483,006	492,666	502,519	1,478,191	-542,185	-552,176	-582,669	-1,677,030
Castile-La Mancha	702,968	717,258	749,535	2,169,761	354,022	361,103	368,325	1,083,449	-348,946	-356,155	-381,210	-1,086,311
Catalonia	789,246	810,864	811,486	2,411,596	493,250	503,115	513,178	1,509,544	-295,996	-307,749	-298,308	-902,053
Valencian Community	1,398,288	1,425,854	1,469,272	4,293,414	639,929	707,808	721,964	2,123,701	-704,359	-718,046	-747,308	-2,169,713
Extremadura	734,002	748,707	762,796	2,245,505	337,718	344,472	351,361	1,033,551	-396,284	-404,235	-411,434	-1,211,953
Galicia	704,148	717,488	718,655	2,140,291	322,517	328,967	335,547	987,031	-381,631	-388,521	-383,108	-1,153,260
Madrid (Community of)	1,121,764	1,148,706	1,186,147	3,456,616	679,380	692,968	706,827	2,079,175	-442,384	-455,738	-479,320	-1,377,442
Murcia (Region of)	849,462	866,447	888,364	2,604,273	482,219	491,864	501,701	1,475,784	-367,243	-374,583	-386,663	-1,128,489
Navarra (Autonomous Community of)	177,173	180,852	188,083	546,108	87,452	89,201	90,985	267,637	-89,721	-91,651	-97,098	-278,471
Basque Country	385,618	392,892	394,109	1,172,619	181,021	184,641	188,334	553,996	-204,597	-208,251	-205,775	-618,623
Rioja (La)	60,965	62,448	64,076	187,490	34,216	34,900	35,598	104,714	-26,749	-27,548	-28,478	-82,775

Notes: *It should be noted that the sum of the costs of AEs estimated for the regions is approximately (not exactly) that obtained at the national level (Table 3). The difference in the results is due to the following reasons: (1) each probabilistic analysis (the national analysis and that of each region) is independent of the other analyses, unique and unrepeatable, and therefore, the results of the parts do not exactly add up to the total of the independent analysis on a national level, Ceuta and Melilla are not included.

Abbreviations: CS, chondroitin sulfate with or without glucosamine; IHD, ischaemic heart disease; GIAE, gastrointestinal adverse effects; AKI, acute kidney injury; CKF, chronic kidney failure.

Copyright/Ethics

Data accessed from the Spanish National Institute of Statistics database are freely available (www.ine.es). IQVIA market data: IQVIA is the data controller of the non-identifiable patient data used for the purposes of the study. Global sales data were managed in this study. In any case were individual patient data handled; approval by an Ethics Committee was unnecessary, in accordance with Spanish legislation (Royal Decree 1090/2015, of 4 December, regulating clinical trials with medicinal products, Ethics Committees for Investigation with medicinal products and the Spanish Clinical Studies Registry).

Funding

Study conducted with an unrestricted research grant from Reig Jofre.

Disclosure

CRT and DRR are employees of Health Value, who were paid consultants to Reig Jofre, SA, in connection with the conduct of this study and development of the manuscript. MH and CN work at Reig Jofre, SA. The authors have no other relevant affiliations or financial involvement with any organization or entity with a financial interest in or financial conflict with the subject matter or materials discussed in the manuscript apart from those disclosed.

References

- Hochberg M, Zhan M, Langenberg P. The rate of decline of joint space width in patients with osteoarthritis of the knee: a systematic review and meta-analysis of randomized placebo-controlled trials of chondroitin sulfate. *Curr Med Res Opin.* 2008;24:3029–3035. doi:10.1185/ 03007990802434932
- Lee YH, Woo JH, Choi SJ, Ji JD, Song GG. Effect of glucosamine or chondroitin sulfate on the osteoarthritis progression: a meta-analysis. *Rheumatol Int.* 2010;30:357–363. doi:10.1007/s00296-009-0969-5
- Zeng C, Wei J, Li H, et al. Effectiveness and safety of Glucosamine, chondroitin, the two in combination, or celecoxib in the treatment of osteoarthritis of the knee. Sci Rep. 2015;5:16827. doi:10.1038/srep16827
- 4. Hochberg MC, Martel-Pelletier J, Monfort J, et al.; MOVES Investigation Group. Combined chondroitin sulfate and glucosamine for painful knee osteoarthritis: a multicentre, randomised, double-blind, non-inferiority trial versus celecoxib. *Ann Rheum Dis*. 2016;75:37–44. doi:10.1136/annrheumdis-2014-206792
- Pelletier JP, Raynauld JP, Beaulieu AD, et al. Chondroitin sulfate efficacy versus celecoxib on knee osteoarthritis structural changes using magnetic resonance imaging: a 2-year multicentre exploratory study. *Arthritis Res Ther.* 2016;18:256. doi:10.1186/s13075-016-1149-0
- Reginster JY, Dudler J, Blicharski T, Pavelka K. Pharmaceutical-grade Chondroitin sulfate is as effective as celecoxib and superior to placebo in symptomatic knee osteoarthritis: the ChONdroitin versus CElecoxib versus Placebo Trial (CONCEPT). *Ann Rheum Dis.* 2017;76:1537–1543. doi:10.1136/annrheumdis-2016-210860

Simental-Mendía M, Sánchez-García A, Vilchez-Cavazos F, Acosta-Olivo CA, Peña-Martínez VM, Simental-Mendía LE. Effect of glucosamine and chondroitin sulfate in symptomatic knee osteoarthritis: a systematic review and meta-analysis of randomized placebo-controlled trials. *Rheumatol Int.* 2018;38:1413–1428. doi:10.1007/s00296-018-4077-2

- Zhu X, Sang L, Wu D, Rong J, Jiang L. Effectiveness and safety of glucosamine and chondroitin for the treatment of osteoarthritis: a meta-analysis of randomized controlled trials. *J Orthop Surg Res*. 2018;13:170. doi:10.1186/s13018-018-0871-5
- Wandel S, Jüni P, Tendal B, et al. Effects of glucosamine, chondroitin, or placebo in patients with osteoarthritis of hip or knee: network meta-analysis. BMJ. 2010;341:c4675. doi:10.1136/bmj.c4675
- Giacovelli G, Rovati LC. Glucosamine and osteoarthritis. Conclusions not supported by methods and results. BMJ. 2010;341:c6338.
- Pelletier JP, Hochberg MC, Du Souich P, Kahan A, Michel BA. Glucosamine and osteoarthritis. Effect size is encouraging. *BMJ*. 2010;341:c6328. doi:10.1136/bmj.c6328
- Reginster JY, Altman RD, Hochberg MC. Glucosamine and osteoarthritis. Prescribed regimen is effective. BMJ. 2010;341:c6335. doi:10.1136/bmj.c6335
- Panel of Experts of the Spanish Society of Rheumatology (SER).
 First consensus document of the Spanish Society of Rheumatology on the pharmacological treatment of knee osteoarthritis. *Reumatol Clin*. 2005;1:38–48. doi:10.1016/S1699-258X(05)72711-X
- 14. Benito-Ruiz P. Guías y recomendaciones para el diagnóstico y tratamiento de la artrosis: en busca del consenso. [Guidelines and recommendations for the diagnosis and treatment of osteoarthritis: in search of consensus]. Sem Fund Esp Reumatol. 2012;13(Suppl 1):1–32.
- Jordan KM, Arden, NK, Doherty M, et al. EULAR recommendations 2003: an evidenced based approach to the management of knee osteoarthritis: report of a Task Force of the Standing Committee for International Clinical Studies Including Therapeutic Trials (ESCISIT). Ann Rheum Dis. 2003;62:1145–1155. doi:10.1136/ ard.2003.011742
- Bruyere O, Reginster J-Y. Glucosamine and chondroitin sulfate as therapeutic agents for knee and hip osteoarthritis. *Drugs Aging*. 2007;24(7):573–580. doi:10.2165/00002512-200724070-00005
- Honvo G, Reginster JY, Rabenda V, et al. Safety of symptomatic slow-acting drugs for osteoarthritis: outcomes of a systematic review and meta-analysis. *Drugs Aging*. 2019;36(Suppl 1):65–99. doi:10.1007/s40266-019-00662-z
- Bernad M. Situación actual de los SYSADOA en España. [Current situation of the SYSADOA in Spain]. (Editorial). *Reumatol Clin*. 2016;12:181–183. doi:10.1016/j.reuma.2016.03.012
- Cryer B, Li C, Simon LS, Singh G, Stillman MJ, Berger MF. GI-REASONS: a novel 6-month, prospective, randomized, open-label, blinded endpoint (PROBE) trial. Am J Gastroenterol. 2013;108:392–400. doi:10.1038/ajg.2012.467
- Instituto de Investigación en Atención Primaria Jordi Gol. Riesgo cardiovascular en pacientes con osteoartritis: estudio de casos y controles. [Cardiovascular risk in patients with osteoarthritis: case-control study]. Code: IJG-M01-2012-01. November 18, 2014.
- 21. Nelson DA, Marks ES, Deuster PA, O'Connor FG, Kurina LM. Association of nonsteroidal anti-inflammatory drug prescriptions with kidney disease among active young and middle-aged adults. *JAMA Netw Open.* 2019;2:e187896. doi:10.1001/jamanetwork open.2018.7896
- 22. Rubio-Terrés C; Grupo del estudio VECTRA. Evaluación económica del uso de CS y antiinflamatorios no esteroideos en el tratamiento de la artrosis. Datos del estudio VECTRA. [Economic evaluation of the use of CS and non-steroidal anti-inflammatory drugs in the treatment of osteoarthritis. Data from the VECTRA study]. Reumatol Clin. 2010;6:187–195. doi:10.1016/j.reuma.2009.12.009

Rubio-Terrés et al Dovepress

- 23. Rubio-Terrés C, Rubio-Rodríguez D, Möller I. Aproximación al impacto presupuestario y sanitario de la prescripción de CS en el tratamiento de la artrosis de rodilla y manos en comparación con los antiinflamatorios no esteroideos en Cataluña. [Approach to the budgetary and health impact of the prescription of SC in the treatment of osteoarthritis of the knee and hands in comparison with non-steroidal anti-inflammatory drugs in Catalonia]. Pharmacoecon Span Res Artic. 2017;14(1):19–25. doi:10.1007/s40277-016-0066-6
- 24. Anguita P, González C, Cañete M, Rubio-Rodríguez D, Rubio-Terrés C. Coste de los efectos adversos asociados a enzalutamida o apalutamida en el tratamiento del cáncer de próstata resistente a la castración no metastásico en España. [Cost of adverse effects associated with enzalutamide or apalutamide in the treatment of non-metastatic castration-resistant prostate cancer in Spain]. Rev Esp Econ Salud. 2019;14:794–805.
- 25. Manito N, Rubio-Rodríguez D, González J, et al. Análisis económico del tratamiento ambulatorio intermitente con levosimendán de la insuficiencia cardiaca en España. [Economic analysis of intermittent outpatient treatment with levosimendan for heart failure in Spain]. Rev Esp Cardiol. 2019. doi:10.1016/j.recesp.2019.06.019
- Rubio-Terrés C, Rubio-Rodríguez D. Probabilistic analysis: sensitivity analysis or main result? (Editorial). *Pharmacoeconomics*. 2016;1:2. doi:10.4172/pe.1000e102
- Rubio-Terrés C, Rubio-Rodríguez D. Costs of adverse events associated with erlotinib or afatinib in first-line treatment of advanced EGFR-positive non-small cell lung cancer. *Clinicoecon Outcomes Res.* 2017;9:31–38.
- Turnes J, García F, Diago M, et al. Impacto económico de la optimización de los recursos asistenciales en el abordaje del paciente con hepatitis C. Gastroenterol Hepatol. 2019;42(Suppl 1):26–33. doi:10.1016/S0210-5705(20)30185-0
- Briggs A, Claxton K, Sculpher M. Decision Modelling for Health Economic Evaluation. Oxford, UK: Oxford University Press; 2006.
- Seoane-Mato D, Sánchez-Piedra C, Díaz-González F, Bustabad S;
 EPISER 2016 working group. Prevalence of rheumatic disease in adult population in Spain. EPISER 2016 study. *Ann Rheum Dis*. 2018;77.
- 31. INE [Spanish National Statistics Institute]. Población y fenómenos demográficos nacionales. Población residente en España a 1 de enero, por sexo, edad y año. [Population and national demographic phenomena. Population resident in Spain by sex, age and year]. Available from: http://www.ine.es/. Accessed October 14, 2019.
- 32. Wilson N, Sanchez-Riera L, Morros R, et al. Drug utilization in patients with OA: a population-based study. *Rheumatol (Oxf)*. 2015;54:860–867. doi:10.1093/rheumatology/keu403
- CONDROSAN 400 mg hard capsules. CONDROSAN 400 mg granulate for oral solution. Summary of product characteristics. Available from: http://www.aemps.gob.es/cima/pdfs/es/ft/64549/FT_64549.pdf. Accessed September 17, 2019.

- 34. DROGLICAN 200 mg/250 mg hard capsules. Summary of product characteristics. Available from: http://www.aemps.gob.es/cima/pdfs/ es/ft/71394/FT_71394.pdf. Accessed September 17, 2019.
- 35. A trial of GI safety of celecoxib compared with non-selective nonsteroidal antiinflammatory drugs (NSAIDS) (GI-REASONS). Available from: https://clinicaltrials.gov/ct2/show/results/NCT00373685?term= GI-REASONS&draw=2&rank=1. Accessed November 21, 2019.
- 36. AEMPS [Spanish Agency of Medcines and Medical Devices]. Utilización de medicamentos antiinflamatorios no esteroideos en España durante el periodo 2013–2016. Informe de utilización de medicamentos U/AIN/V1/11/09/2017. [Use of non-steroidal anti-inflammatory drugs in Spain during the 2013-2016 period. Drug use report U / AIN / V1 / 11/09/2017]. Available from: https://www.aemps.gob.es/medicamentosUsoHumano/observatorio/docs/antiinflamatorios-AINEs-periodo-2013-2016.pdf. Accessed September 17, 2019.
- 37. Catalan Institute of Health. Resolution SLT/353/2013 dated 13 February on the revision of public prices corresponding to the health services provided by the Catalan Institute of Health. Official Gazette of the Government of Catalonia; March 1, 2013: 6326.
- 38. De Abajo FJ, Gil MJ, García Poza P, et al. Risk of nonfatal acute myocardial infarction associated with non-steroidal antiinflammatory drugs, non-narcotic analgesics and other drugs used in osteoarthritis: a nested case-control study. *Pharmacoepidemiol Drug Saf.* 2014;23:1128–1138. doi:10.1002/pds.3617
- 39. García-Poza P, de Abajo FJ, Gil MJ, Chacón A, Bryant V, García-Rodríguez LA. Risk of ischemic stroke associated with non-steroidal anti-inflammatory drugs and paracetamol: a population-based case-control study. *J Thromb Haemost*. 2015;13:708–718. doi:10.1111/jth.12855
- 40. ORDER 727/2017, dated 7 August, of the Regional Minister of Health, setting the public prices for the provision of health services and activities of the network of centres in the Community of Madrid. Official Gazette of the Community of Madrid No. 198; August 21, 2017.
- BotPlus. Available from: https://botplusweb.portalfarma.com/. Accessed November 21, 2019.
- 42. Agrupación homogénea de las presentaciones de los medicamentos para pacientes no hospitalizados que requieren para su dispensación receta médica oficial u orden de dispensación, junto con el precio vigente [Homogeneous grouping of the presentations of outpatient medicines that require an official prescription or dispensing order for their dispensing, together with the current price]. Available from: https://www.mscbs.gob.es/profesionales/farmacia/pdf/AGRUPACIONES_HOMOGENEAS_MEDICAMENTOS.pdf. Accessed September 17, 2019.

ClinicoEconomics and Outcomes Research

Publish your work in this journal

ClinicoEconomics and Outcomes Research is an international, peerreviewed open-access journal focusing on Health Technology Assessment, Pharmacoeconomics and Outcomes Research in the areas of diagnosis, medical devices, and clinical, surgical and pharmacological intervention. The economic impact of health policy and health systems organization also constitute important areas of coverage. The manuscript management system is completely online and includes a very quick and fair peer-review system, which is all easy to use. Visit http://www.dovepress.com/testimonials.php to read real quotes from published authors.

Submit your manuscript here: https://www.dovepress.com/clinicoeconomics-and-outcomes-research-journal

Dovepress