Supplementary Materials Binsaleh et al.

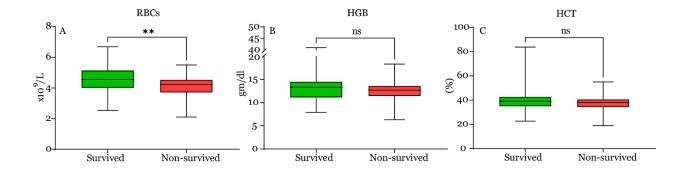


Figure S1: Red blood indices among COVID-19 survived and non-survived participants. RBCs: red blood cells; HGB: Hemoglobin; HCT: hematocrit. ** *P*<0.001.

Supplementary Materials Binsaleh et al.

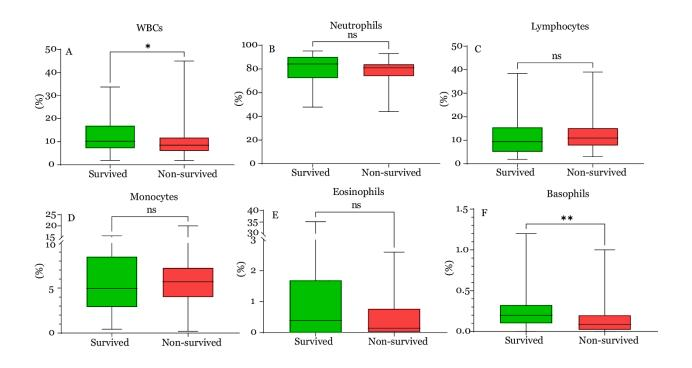


Figure S2: Leukocytes parameters among COVID-19 survived and non-survived participants. * *P*<0.05, ** *P*<0.001.

Supplementary Materials Binsaleh et al.

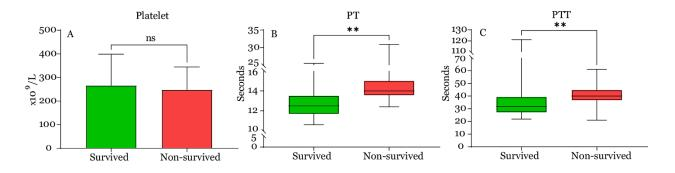


Figure S3: Coagulation profile of COVID-19 survived and non-survived participants. PT: prothrombin time, PTT: partial thromboplastin time (PTT). ** *P*<0.001.