

ORIGINAL RESEARCH

Psychometric and Clinical Evaluation of the Clinician (VQIDS-C₅) and Self-Report (VQIDS-SR₅) Versions of the Very Quick Inventory of Depressive **Symptoms**

A John Rush 10 1-3, Nancy D Madia 4, Thomas Carmody 5, Madhukar H Trivedi 10 6,7

Department of Psychiatry, Texas Tech University Health Science Center, Midland, TX, USA; Department of Psychiatry and Behavioral Sciences, Duke University School of Medicine, Durham, NC, USA; 3Duke-National University of Singapore, Singapore; 4Texas Tech University Health Sciences Center Permian Basin, Odessa, TX, USA; 5Department of Population and Data Science, University of Texas Southwestern Medical Center, Dallas, TX, USA; ⁶Peter O'Donnell Jr. Brain Institute, University of Texas Southwestern Medical Center, Dallas, TX, USA; ⁷Department of Psychiatry, University of Texas Southwestern Medical Center, Dallas, TX, USA

Correspondence: Madhukar H Trivedi, Center for Depression Research and Clinical Care, University of Texas Southwestern Medical Center, 5323 Harry Hines Blvd., Dallas, TX, 75390-9119, USA, Tel +1 214-648-0188, Fax +1 214-648-0167, Email madhukar.trivedi@utSouthwestern.edu

Purpose: Evaluate the psychometric properties of the 5-item Very Quick Inventory of Depressive Symptomatology self-report and clinician-rated versions (VQIDS-SR₅/VQIDS-C₅), compare their relative performance, create crosswalks between their total scores and other accepted depressive symptom ratings, and define clinically relevant depressive symptom severity thresholds and categorical outcomes for both versions.

Patients and Methods: The Sequenced Treatment Alternatives to Relieve Depression trial obtained baseline and exit 17-item Hamilton Rating Scale for Depression (HRSD₁₇) and 30-item Inventory of Depressive Symptomatology - Clinician-rated scores, and baseline and visit-wise QIDS-SR₁₆ and QIDS-C₁₆ ratings from the first treatment step (citalopram). The VQIDS-C₅ and the VQIDS-SR₅ items (sad mood, self-outlook, involvement, fatigue, psychomotor slowing) (each rated 0-3), extracted from the corresponding 16-item ratings, were selected to best reflect the 6-item HRSD (HRSD₆) (exclusive of anxiety). Classical Test Theory (CTT) and Item-Response Theory (IRT) analyses assessed psychometric features. IRT analyses produced total score crosswalks between the VQIDS₅, QIDS-C₁₆, QIDS-SR₁₆ and HRSD₆. Clinically relevant VQIDS symptom severity thresholds and treatment outcomes were estimated based on cross-walks from the parent QIDS₁₆ ratings.

Results: Both VQIDS versions were unifactorial with acceptable internal consistencies (Cronbach's alphas >0.80), item-total correlations (0.57–0.74) by CCT, and strong IRT item performance. Based on QIDS₁₆ severity thresholds (none 0–5; mild 6–10; moderate 11–15; severe 16–20; and very severe 21–27), comparable thresholds were 0–2; 3–5; 6–9; 9–12; and >12 for VQIDS-C₅, and 0–2; 2–5; 6–8; 9–12; and >12 for VQIDS-SR₅. Kappa values were acceptable in comparing categories of outcomes (eg, no benefit, remission, etc) based on VQIDS and corresponding QIDS categories.

Conclusion: The VQIDS-C₅ and VQIDS-SR₅ assess selected core depressive symptoms with psychometrically acceptable properties. Theelf-report and clinician-rated versions provide virtually identical information, symptom severity thresholds and symptom change categories. Both are as sensitive to change as the corresponding QIDS₁₆, making them suitable for use in busy practices.

Keywords: depression, self-report, psychometrics, rating scales, QIDS, symptoms

Plain Language Summary

A short questionnaire to measure depressive symptoms would be easier for patients to take either on paper or by smartphone and provide a quick status check to their clinicians. The authors developed the 5-item Very Quick Inventory of Depressive Symptomatology patient self-rating (VQIDS-SR₅) and clinician-rating (VQIDS-C₅) using five questions from the 16-item QIDS₁₆. This study was conducted to determine whether these measures are accurate and suitable for the purposes mentioned above.

This study used data from outpatients 18–75 years of age with major depressive disorder treated for up to 14 weeks with citalopram and who completed measures of depressive symptoms, including the QIDS₁₆ versions at baseline and each treatment visit. The researchers extracted the VQIDS₅ items from the completed QIDS₁₆ versions and compared the information to that from the full QIDS₁₆ versions and other depression rating scales.

Findings indicated that both the self-report and clinician versions of the VQIDS possess nearly identical score ranges for categories of depressive symptom severity (mild, moderate, etc.) and treatment outcomes (response, remission, etc.). Both VQIDS detect symptom changes as well as the 16-item QIDS₁₆.

The VQIDS₅ versions are suitable for rating patient depressive symptoms and for remote monitoring or telepsychiatry visits. Patients could complete the VQIDS-SR5 on their smartphone to monitor their depression and to provide that information to their clinicians. How well the VQIDS₅ assesses depression in juveniles or the elderly, and how it compares to other symptom severity ratings deserves study.

Introduction

Measurement-Based Care (MBC) improves the outcomes of patients with depression, but its implementation faces challenges, including changing the workflow and practice management habits of clinicians and fears of increased time requirements. On the other hand, patients and/families are often eager to participate in their own care. If armed with appropriate information and easy-to-use measurement tools, they often undertake habit change and increase participation in their own care.

Presently, the self-reported 9-item Patient Health Questionnaire (PHQ-9) is a widely used tool for assessing depressive symptom severity and treatment outcome.³ The PHQ-9 was devised as a screening tool for a major depressive episode (MDE) based on the Diagnostic and Statistical Manual IV.⁴ The PHQ-9 uses a 2-week observation period and asks about the pervasiveness rather than the severity of depressive symptoms (eg, "over the last 2 weeks, how much have you been bothered by any of the following problems?"). Criterion depressive symptoms do wax and wane in severity. Thus, a patient with severe insomnia occurring only on a few nights/week might find the rating to be challenging. The 2-week assessment period could also make detection of change more sluggish than scales that use shorter assessment periods. While the PHQ-9 does assess all symptomatic criteria that define an MDE, its nine items may make administration by smartphone longer than is necessary to gauge the core symptoms of depression, dysphoria and anhedonia.

To develop a more user-friendly depressive symptom rating tool for potential smartphone use, we created the Very Quick Inventory of Depressive Symptomatology (VQIDS₅).⁵ The VQIDS₅ includes 5 items from the 16-item Quick Inventory of Depressive Symptomatology (QIDS₁₆)⁶ that best approximate the 6 items on Bech's 6-item Hamilton Rating Scale for Depression (HRSD₆).⁷ A variety of clinical trials with depressed outpatients found that the HRSD₆ total score accounted for more than half of the variance in overall depressive symptom outcome provided by the 17-item HRSD (HRSD₁₇) total score, ⁸⁻¹⁰ thereby providing a briefer assessment of depressive symptom outcome. The resulting VQIDS self-report (VQIDS-SR₅) and clinician-rated (VQIDS-C₅) include sad mood, self-outlook, involvement, fatigue, and psychomotor slowing. Unlike the HRSD₆, however, neither version of the VQIDS₅ nor the original QIDS₁₆ ratings included an anxiety item. Anxiety, however, is not a criterion symptom of an MDE, and that item had the smallest loading in the principal component analysis⁸ of the HRSD₆, likely because some MDEs are characterized by high anxiety and others are not.¹¹

Initially, we evaluated both the clinician-rated and self-report versions of the VQIDS in a sample of outpatients with chronic or recurrent MDD being treated in psychiatric and primary care settings in the Combining Medications to Enhance Depression Outcomes (CO-MED) study. ¹² The VQIDS-SR₅ and the VQIDS-C₅ were unifactorial and were at least as sensitive to change as the longer 16-item QIDS-SR₁₆ and QIDS-C₁₆ ratings. The need for replication in an independent sample was recognized. ⁵

The current report further evaluated the psychometric features of the VQIDS-SR₅ and VQIDS-C₅; created crosswalks between their total scores and those of the QIDS-SR₁₆, QIDS-C₁₆ and HRSD₆; established symptom severity (eg, none, mild, moderate, etc) and recommended various outcome categories (eg, no benefit, partial response, response without remission, and remission). We also compared the proportions of patients that fell into these various outcome categories based on the VQIDS ratings with those that fell into those categories based on the QIDS-SR₁₆, QIDS-C₁₆ and HRSD₆.

Materials and Methods

This report employed data obtained from the first treatment step in the Sequenced Treatment Alternatives to Relieve Depression (STAR*D) trial (NCT00021528). The STAR*D protocol and procedures were approved by the Institutional Review Board at the University of Texas Southwestern Medical Center (National Coordinating Center), the University of Pittsburgh (data coordinating center), and each participating center and clinic, according to the Declaration of Helsinki. All participants provided written informed consent before data collection and trial entry. The rationale, methods, and design of STAR*D are detailed elsewhere.¹³

Overall, 14 regional Centers across the United States oversaw protocol implementation at public or private sector clinical sites that provide primary (N=18) or psychiatric (N=23) outpatient care. This was an open treatment, rater blinded, multistep treatment trial that used an equipoise stratified randomization.¹³

Participants

Outpatients (18–75 years of age) with single or recurrent nonpsychotic major depressive disorder who were seeking care (as opposed to enrolling symptomatic volunteers) were eligible if their baseline HRSD₁₇ total score was at least 14 and their clinicians decided that outpatient antidepressant medication was appropriate.

Diagnostic and Outcome Measures

The diagnosis of nonpsychotic major depressive disorder was made by the clinician but confirmed using a DSM-IV criterion symptom checklist. An initial HRSD₁₇, QIDS-C₁₆ and QIDS-SR₁₆ were collected. Telephone interviews were conducted to obtain the HRSD₁₇, which was the primary outcome. A missing exit HRSD₁₇ was declared to be non-remission. Secondary outcomes included the QIDS-SR₁₆ and QIDS-C₁₆ collected at baseline and at each treatment visit.

This report used the $HRSD_6$ (derived from its parent scale, the $HRSD_{17}$), the $VQIDS-C_5$ and $VQIDS-SR_5$ (derived from the $QIDS-C_{16}$ and $QIDS-SR_{16}$, respectively), and the 30-item Inventory of Depressive Symptomatology (IDS- C_{30})¹⁴ as outcome measures. Details and psychometric properties on each of the scales can be found elsewhere. $^{5-7,10,14,15}$

Treatment

In this first treatment step, once-a-day citalopram was prescribed with the aim of reaching symptom remission, defined as a QIDS- C_{16} score ≤ 5 at a maximum dose of 60mg/d. Dosing recommendations were flexible and based on MBC procedures as informed by the Frequency, Intensity, and Burden of Side Effects Ratings (FIBSER)¹⁶ and the QIDS- C_{16} scores at each treatment visit.

The protocol recommended treatment visits at 2, 4, 6, 9, and 12 weeks with an optional week 14 visit if needed. After an optimal trial, remitters and responders could enter the 12-month naturalistic follow-up, though all responders who did not achieve remission were encouraged to enter the second treatment step. Participants could discontinue citalopram before 12-weeks if 1) they experienced intolerable side effects, 2) an optimal dose increase was not possible due to side effects or participant choice, or 3) significant symptoms (QIDS- C_{16} score ≥ 9) were present after 9 weeks at maximally tolerated doses. Patients could opt to move to the next treatment level if they had intolerable side effects or if the QIDS- C_{16} score was ≥ 5 after an adequate trial in terms of dose and duration.

Concomitant Medications

Concomitant treatments for current general medical conditions and for citalopram side effects were permitted based on clinical judgment. Stimulants, anticonvulsants, antipsychotics, alprazolam, non-protocol antidepressants (except trazodone ≤200 mg at bedtime for insomnia), and depression-targeted psychotherapies were proscribed.

Statistical Analysis

The VQIDS- C_5 and VQIDS- SR_5 total scores were computed from the appropriate subset of items of the QIDS- C_{16} and QIDS- SR_{16} , respectively. Also, the HRSD₆ was taken from items of the HRSD₁₇. To be included in an analysis, participants must have had all items for all scales used in the analysis. The QIDS- C_{16} and QIDS- SR_{16} were collected

at intervals from baseline to the end of Level 1. Visit windows, which extend from 1 week before to 1 week after weeks 2, 4, and 6, were created based on visit date. The $HRSD_{17}$ and $IDS-C_{30}$ were collected only at baseline and exit from this treatment step. Exit analyses included the $HRSD_{17}$ and $IDS-C_{30}$ at exit and the last available QIDS- C_{16} and QIDS- SR_{16} up to week 14.

Internal consistency of the VQIDS-C₅ and VQIDS-SR₅ was assessed using Cronbach's alpha¹⁷ and item-total correlations (corrected for item/total overlap) using Spearman correlations¹⁸ at the exit assessment.

Item Response Theory (IRT)¹⁹ methods were implemented in MULTILOG²⁰ using Samejima's graded IRT model.²¹ The assumption of uni-dimensionality necessary for IRT methods was determined by principal component analysis with the number of dimensions determined by parallel analysis where dimensionality is assessed by comparing eigenvalues from the real dataset to eigenvalues from simulated datasets with randomly generated uncorrelated variables.²² See Supplement for details. Exit measurements were used for the QIDS-C₁₆, QIDS-SR₁₆, VQIDS-C₅, VQIDS-SR₅, and HRSD₆.

IRT analyses were used to compare the remaining measures using the test information function, which enables one to compare the precision of two or more measures across all levels of symptom severity. Also, we created tables that enable conversion of VQIDS- C_5 and VQIDS- SR_5 total scores into total scores on the other measures with equivalent levels of depression using the exit assessment. The procedure of Orlando et al²³ (and associated software) was used to derive an IRT score (measure of depression scaled to a mean 0 and standard deviation 1) for each possible total score on each of the scales. Item scores with the same IRT score were then equated.

The percent of participants with various levels of improvement from baseline to weeks 2, 4, 6, and exit were reported. The levels of improvement were applied to all scales and were as follows: no meaningful benefit (\leq 35% improvement), partial response (>35% improvement and <50% improvement), response (\geq 50% improvement) without remission, and remission HRSD₆ \leq 3, VQIDS-C₅ \leq 2, VQIDS-SR₅ \leq 2). These levels of improvement in depressive symptoms were based on established clinical consensus²⁴ and empirical reports (see for example Conway et al²⁵ and Dunlop et al²⁶). The numerical remission thresholds for each measure were similarly based on clinical convention (eg, HRSD₁₇ \leq 7; QIDS-C₁₆ \leq 5; QIDS-SR₁₆ \leq 5)²⁷ or on the equivalent values arrived at by IRT for the brief versions (eg, HRSD₆ \leq 3, VQIDS-C₅ \leq 2, VQIDS-SR₅ \leq 2). The strength of agreement between each pair of measures was assessed by kappa statistic for remission vs no remission, response (with or without remission) vs no response, and benefit (over 35% improvement) vs no benefit 35% or less improvement). Sensitivity of the measures to change over time was assessed by computing the percent change from baseline to weeks 2, 4, 6, and exit. Differences in percent change between each pair of measures was tested using paired *t*-test.²⁸

Results

In the STAR*D trial, 4045 participants enrolled into Level 1 and had some baseline data. The number of participants with all QIDS₁₆, HRSD₁₇, and IDS-C₃₀ items at exit was 2493, while the number of participants with all items at both baseline and exit was 2352. The number of participants with all QIDS-C₁₆ and QIDS-SR₁₆ items for weeks 2, 4, and 6 were 2732, 2273, and 1984, respectively.

CTT Properties of VQIDS-C₅ and VQIDS-SR₅

Cronbach's alphas (based on last visit data during citalopram treatment, which could have been up to 14 weeks following baseline) were 0.86 for the VQIDS-C₅ and the VQID-SR₅; and 0.87 for the QIDS-C₁₆ and the QIDS-SR₁₆. Corresponding Cronbach's alpha values were 0.87 for the HRSD₁₇, 0.86 for the HRSD₆ and 0.92 for the IDS-C₃₀. All values fell within an acceptable range.¹⁷

Table 1 summarizes the Spearman item-total correlations computed at exit. To avoid inflating these correlations, each specific item was removed from the total score when its item total correlation was calculated. For example, if sad mood was included in the total score, the correlation of sad mood with the total would be artificially inflated. To avoid this, sad mood was removed from the total.

Table I Item-Total Spearman Correlations^a Computed at Exit from Treatment

Item	VQIDS-C ₅ Item-Total Correlations	VQIDS-SR ₅ Item-Total Correlations
Sad Mood	0.74	0.70
Self-Outlook	0.63	0.64
Involvement	0.74	0.69
Energy	0.66	0.68
Psychomotor Slowing	0.57	0.62

Notes: ^aCalculated with each item removed for that specific correlation.

Abbreviations: VQIDS-C₅, 5-item Very Quick Inventory of Depressive Symptomatology – Clinician-rated; VQIDS-SR₅, 5-item Very Quick Inventory of Depressive Symptomatology - Self-Report.

IRT Properties of VQIDS-C₅ and VQIDS-SR₅

Assessment of dimensionality of the measures by parallel analysis showed the HRSD₁₇ and IDS-C₃₀ did not satisfy the uni-dimensionality assumption as each scale was determined to have three dimensions and these measures were excluded. All other measures were unidimensional (<u>Tables S1</u> and <u>S2</u> of Supplement). Table 2 summarizes the IRT properties of both VQIDS ratings. The "A" value measures the strength of association between the item and the overall amount of depression (larger values indicate a stronger association). The "B" parameters (B1, B2, B3) indicate the level of depression at which there is a 50% probability of being at one level versus higher levels. Thus, the B1 parameter indicates the standardized level of depression at which a participant is as likely to be at "0" versus "1", "2", or "3". The B2 parameter indicates the level at which "0" or "1" is as likely to be endorsed as "2" or "3". Likewise, the B3 parameter indicates the level at which "0", "1", or "2" is as likely as "3". Higher values of the "B" parameters indicate that levels of the item are endorsed by those with higher levels of depression.

Figure 1 shows the test information function for all of the measures deemed to be unidimensional. All measures provide the most precise estimates of depression around a theta of one, which corresponds to a level of depression

Table 2 VQIDS-C5 and VQIDS-SR5 Item Response Theory Parameters (n=2493)

Item	Scale	A	ВІ	В2	В3
Sad Mood	VQIDS-C₅	3.09	-0.44	0.62	1.63
	VQIDS-SR ₅	2.76	-0.40	0.74	1.63
Self-Outlook	VQIDS-C₅	2.00	0.11	1.01	1.61
	VQIDS-SR ₅	2.35	0.35	1.07	1.54
Involvement	VQIDS-C₅	3.25	-0.27	0.59	2.17
	VQIDS-SR ₅	2.67	0.04	0.84	1.55
Energy	VQIDS-C₅	2.26	-0.51	0.59	2.17
	VQIDS-SR ₅	2.45	-0.26	0.79	1.89
Psychomotor Slowing	VQIDS-C₅	1.83	0.57	2.05	4.22
	VQIDS-SR ₅	2.33	0.45	1.47	2.76

Notes: The "A" value measures the strength of association between the item and the overall amount of depression (larger values = a stronger association). The "B" parameters indicate the level of depression at which there is a 50% probability of being at one level versus higher levels. For example, the B2 parameter indicates the level at which "0" or "1" is as likely to be endorsed as "2" or "3". Higher values of the "B" parameters indicate that levels of the item are endorsed by those with higher levels of depression.

Abbreviations: VQIDS-C₅, 5-item Very Quick Inventory of Depressive Symptomatology - Clinician Rated; VQIDS-SR₅, 5-item Very Quick Inventory of Depressive Symptomatology - Self-Report.

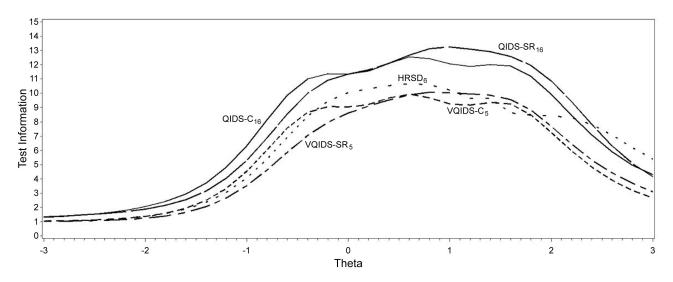


Figure 1 Test information function for all unidimensional measures.

Abbreviations: HRSD₆, 6-item Hamilton Rating Scale for Depression; QIDS-C₁₆, 16-item Quick Inventory of Depressive Symptomatology – Clinician rated; QIDS-SR₁₆, 16-item Quick Inventory of Depressive Symptomatology – Self-Report; VQIDS-C₅, 5-item Very Quick Inventory of Depressive Symptomatology – Self-Report.

severity of about 1 standard deviation above average. Between 1 and 2 standard deviations above average, QIDS-SR₁₆ had the most precise estimates followed by QIDS-C₁₆, HRSD₆, VQIDS-SR₅, and VQIDS-C₅.

Conversion Tables

Table 3 uses the IRT results to provide crosswalks between total scores for the VQIDS- C_5 and the HRSD₆, QIDS- C_{16} , and QIDS-SR₁₆. Table 4 does the same for the VQIDS-SR₅. Table 5 shows how the categories of depressive symptom severity previously established for the QIDS- C_{16} and QIDS-SR₁₆ are related to the VQIDS- C_5 and VQIDS-SR₅ total scores. For example, a VQIDS- C_5 or a VQIDS-SR₅ score of 6 or more establishes a threshold for at least a moderate depression, as does a 9 or more threshold for severe depression. For the VQIDS- C_5 , a 9 reflects a moderate or severe depression, while for the VQIDS-SR₅ a 2 is compatible with no or very mild depression.

Comparisons for Categories of Benefit

Commonly accepted categories of benefit are defined by remission or symptom changes from baseline. Benefit categories include no meaningful benefit (<35% reduction); partial response (35% to 50% reduction); response without remission ($\ge50\%$ reduction from baseline but no remission), and remission. These definitions were applied to data compiled at weeks 2, 4, 6 and exit. The remission category was defined as a score of ≤2 on the VQIDS-SR₅ or VQIDS-C₅, a score of ≤5 on the QIDS-C₁₆ or QIDS-SR₁₆, a score of ≤7 on the HRSD₁₇, a score of ≤3 on the HRSD₆, and a score of ≤12 on the IDS-C₃₀. Figure 2A and B show how the QIDS-C₁₆ and VQIDS-C₅, and the QIDS-SR₁₆ and VQIDS-SR₅, respectively, were related in defining the population at various post-baseline measurement occasions. Overall, the longer measure categories were comparable to those formed by the VQIDS categories. Additional information can be found in Supplementary Table 1A-D.

Tables 6–8 show the degree of agreement between the QIDS-C₁₆ and VQIDS-C₅, and between the QIDS-SR₁₆ and VQIDS-SR₅, as assessed by kappa statistic for the following categories of benefit: (remission vs no remission, response (with or without remission) vs no response, and benefit vs no benefit) from baseline to week 2, week 4, and week 6, respectively. Table 9 includes the comparison among measures collected at baseline and exit. Overall, there was substantial agreement among measures from baseline to week 2, week 4, and week 6 (ranging from 0.622 to 0.743, 0.669 to 0.749, and 0.709 to 0.780, respectively), and moderate to high agreement among measures collected at baseline and exit (0.599 to 0.866).

Table 10 shows the comparative sensitivity of the QIDS-C₁₆ and VQIDS-C₅ to change over time as assessed by the percent change from baseline to Weeks 2, 4, 6, and exit. Table 11 does the same for the QIDS-SR₁₆ and the VQIDS-

Table 3 Conversion Table of VQIDS-C₅ to Other Measures (n=2493)

VQIDS-C ₅ (0-15)	HRSD ₆ (0-20)	QIDS-C ₁₆ (0-27)	QIDS-SR ₁₆ (0-27)
0	0	0–2	0–2
1	1	3–4	3
2	2	5	4–5
3	3–4	6–7	6
4	5	8	7–8
5	6–7	9–10	9
6	8	П	10–11
7	9	12–13	12
8	10	14	13–14
9	11–12	15–16	15–16
10	13	17–18	17–18
11	14	19	19
12	15	20–21	20–21
13	16–17	22	22–23
14	18	23–24	24–25
15	19–20	25–27	26–27

Abbreviations: HRSD₆, 6-item Hamilton Rating Scale for Depression; QIDS-C₁₆, 16-item Quick Inventory of Depressive Symptomatology – Clinician rated; QIDS-SR₁₆, 16-item Quick Inventory of Depressive Symptomatology – Self-Report; VQIDS-C₅, 5-item Very Quick Inventory of Depressive Symptomatology – Clinician rated.

 SR_5 . Percent change and mean differences among the various measures obtained at baseline and exit can be found in Supplementary Table 2.

Discussion

This report, based on a large representative sample of adults with nonpsychotic major depressive disorder treated in primary and psychiatric care settings, found that both the VQIDS-C₅ and VQIDS-SR₅ were unifactorial and had acceptable psychometric properties based on CTT and IRT analyses. Internal consistency (Cronbach's alpha values) and item-total correlations were acceptable IRT analyses revealed a substantial relationship between each of the 5 items and overall depression severity for the VQIDS-C₅ and even more so for the VQIDS-SR₅. Individual item responses using IRT analysis were also satisfactory.

The IRT analyses also established symptom severity categories (none, mild, moderate, severe, very severe) for each VQIDS based on the accepted symptom severity categories for the QIDS- C_{16} and QIDS- SR_{16} . The thresholds used to define the above five severity categories (0–5; 6–10; 11–15; 16–20; 21+) led to virtually identical thresholds for the VQIDS- C_5 and the VQIDS- SR_5 . The resulting VQIDS- C_5 categories were 0–2 (none), 3–5 (mild), 6–9 (moderate), 9–12 (severe) and >12 (very severe). The resulting VQIDS- SR_5 categories were 0–2 (none), 2–5 (mild), 6–8 (moderate), 9–12 (severe) and >12 (very severe).

The QIDS- C_{16} and VQIDS- C_5 identified comparable proportions of patients at exit with the commonly accepted categories of no benefit (19.6% vs 18.2%), partial response (11.2% vs 8.0%), response without remission (19.4% vs 22.9%) and remission (49.9% vs 50.9%), respectively. For the QIDS-SR₁₆ and VQIDS-SR₅, the proportions were also comparable at exit: no benefit (24.1% vs 20.1%), partial response (10.6% vs 7.5%), response without remission (17.5% vs 16.7%), and remission (47.8% vs 55.8%), respectively. Kappa statistics revealed substantial agreement between the

Table 4 Conversion of VQIDS-SR₅ to Other Measures (n=2493)

VQIDS-SR ₅	HRSD ₆	QIDS-C ₁₆	QIDS-SR ₁₆
0	0	0–2	0–2
1	I-2	3–5	3–4
2	3	6	5–6
3	4–5	7–8	7
4	6	9	8–9
5	7	10–11	10
6	8	12	11–12
7	9–10	13	13
8	П	14–15	14–15
9	12	16	16
10	13	17–18	17–18
П	14	19	19
12	15	20	20–21
13	16	21	22
14	17	22–23	23–24
15	18–20	24–27	25–27

Abbreviations: HRSD₆, 6-item Hamilton Rating Scale for Depression; QIDS-C₁₆, 16-item Quick Inventory of Depressive Symptomatology – Clinician rated; QIDS-SR₁₆, 16-item Quick Inventory of Depressive Symptomatology – Self-Report; VQIDS-SR₅, 5-item Very Quick Inventory of Depressive Symptomatology – Self-Report.

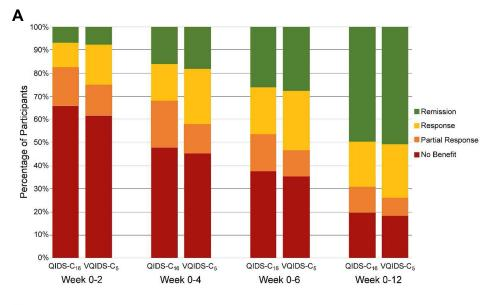
Table 5 Categories of Depressive Symptom Severity

Levels	QIDS-C ₁₆ /QIDS-SR ₁₆	VQIDS-C₅	VQIDS-SR ₅
None	0–5	0–2	0–2
Mild	6–10	3–5	2–5
Moderate	11–15	6–9	6–8
Severe	16–20	9–12	9–12
Very Severe	≥21	>12	>12

Abbreviations: QIDS- C_{16} , 16-item Quick Inventory of Depressive Symptomatology – Clinician rated; QIDS- SR_{16} , 16-item Quick Inventory of Depressive Symptomatology – Self-Report; VQIDS- C_{5} , 5-item Very Quick Inventory of Depressive Symptomatology – Clinician rated; VQIDS- SR_{5} , 5-item Very Quick Inventory of Depressive Symptomatology – Self-Report.

VQIDS and the QIDS outcome categories (eg, no meaningful benefit vs some benefit; response vs no response; remission vs no remission, etc).

The study results confirm and extend our initial evaluation of the VQIDS-C₅ and VQIDS-SR₅ in a sample of opportunity of chronically and/or recurrently depressed outpatients treated in primary care or specialty settings.⁵ Both this and our prior report establish that the VQIDS-C₅ and the VQIDS-SR₅ are unifactorial and have acceptable psychometric properties. Further, each VQIDS is as sensitive to change as the corresponding (clinician or self-report) longer QIDS ratings, based on the comparison of outcome categories at 2, 4, and 6 weeks post-baseline.



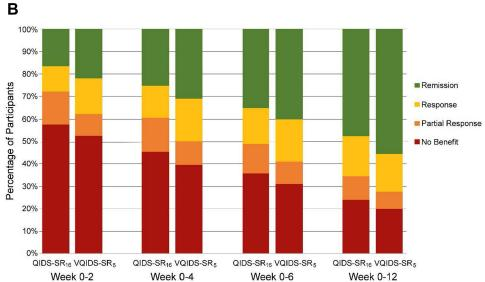


Figure 2 Comparative level of benefit between the QIDS and the VQIDS. (**A**) QIDS-C₁₆ and VQIDS-C₅ level of benefit. (**B**) QIDS-SR₁₆ and VQIDS-SR₅ 5-item Very Quick Inventory of Depressive Symptomatology – Clinician rated; VQIDS-C₅, 5-item Very Quick Inventory of Depressive Symptomatology – Self-Report; VQIDS-SR₅, 5-item Very Quick Inventory of Depressive Symptomatology – Self-Report.

These results have implications for practice. Since the clinician and self-report versions of the VQIDS were very closely related in this report and in our prior report, it is reasonable to expect that the self-report would be sufficient in most adult depressed outpatients to estimate the overall severity of depressive symptoms as opposed to the potentially more time-consuming clinician-rated version. Since each 5-item VQIDS is as sensitive to change as the longer 16-item (9 domains) QIDS, the VQIDS could be used as a quick check on symptom status, even via smartphone.

The categories of benefit are essential to clinical decision-making and with either VQIDS these categories align nicely with those established for the QIDS. Thus, when clinicians need to decide to what degree the patient has benefited, either the VQIDS self-report or clinician rating is sufficient. In addition, the degree of benefit can be translated into commonly accepted thresholds for improvement using the QIDS. Interestingly, the VQIDS-SR₅ identified a slightly greater proportion of participants that fell under the response, response without remission, and remission categories as early

Table 6 Strength of Agreement for Remission, Response, and Benefit (Baseline to Week 2) (n=2732)

Instruments	Remission				Response			Benefit		
	Карра	Lower 95% CI	Upper 95% CI	Карра	Lower 95% CI	Upper 95% CI	Карра	Lower 95% CI	Upper 95% CI	
QIDS-C ₁₆ * VQIDS-C ₅	0.646	0.591	0.701	0.622	0.586	0.657	0.659	0.630	0.688	
QIDS-SR ₁₆ * VQIDS-SR ₅	0.741	0.709	0.773	0.650	0.619	0.681	0.743	0.718	0.768	

Abbreviations: QIDS-C₁₆, 16-item Quick Inventory of Depressive Symptomatology - Clinician rated; QIDS-SR₁₆, 16-item Quick Inventory of Depressive Symptomatology - Self-Report; VQIDS-C₅, 5-item Very Quick Inventory of Depressive Symptomatology - Self-Report.

Table 7 Strength of Agreement for Remission, Response, and Benefit (Baseline to Week 4) (n=2273)

Instruments	Remission				Response			Benefit		
	Карра	Lower 95% CI	Upper 95% CI	Карра	Lower 95% CI	Upper 95% CI	Карра	Lower 95% CI	Upper 95% CI	
QIDS-C ₁₆ * VQIDS-C ₅	0.724	0.686	0.763	0.684	0.653	0.714	0.733	0.705	0.761	
QIDS-SR ₁₆ * VQIDS-SR ₅	0.749	0.718	0.779	0.669	0.638	0.699	0.734	0.706	0.762	

Abbreviations: QIDS-C₁₆, 16-item Quick Inventory of Depressive Symptomatology – Clinician rated; QIDS-SR₁₆, 16-item Quick Inventory of Depressive Symptomatology – Self-Report; VQIDS-C₅, 5-item Very Quick Inventory of Depressive Symptomatology – Clinician rated; VQIDS-SR₅, 5-item Very Quick Inventory of Depressive Symptomatology - Self-Report.

Table 8 Strength of Agreement for Remission, Response, and Benefit (Baseline to Week 6) (n=1984)

Instruments	Remission				Response			Benefit		
	Карра	Lower 95% CI	Upper 95% CI	Карра	Lower 95% CI	Upper 95% CI	Карра	Lower 95% CI	Upper 95% CI	
QIDS-C ₁₆ * VQIDS-C ₅	0.734	0.700	0.768	0.709	0.709	0.768	0.737	0.706	0.768	
QIDS-SR ₁₆ * VQIDS-SR ₅	0.780	0.752	0.808	0.714	0.683	0.745	0.738	0.707	0.769	

Abbreviations: QIDS-C₁₆, 16-item Quick Inventory of Depressive Symptomatology – Clinician rated; QIDS-SR₁₆, 16-item Quick Inventory of Depressive Symptomatology – Self-Report; VQIDS-C₅, 5-item Very Quick Inventory of Depressive Symptomatology – Clinician rated; VQIDS-SR₅, 5-item Very Quick Inventory of Depressive Symptomatology – Self-Report.

as week 2, which is reassuring in that the self-report is seemingly not more sluggish in detecting change than the clinician rating.

In busy practices, the VQIDS could be used weekly for remote monitoring or telePsychiatry visits, which could shorten the time to make treatment type and dosing decisions, especially if combined with a brief measure of global side effect burden such as the the FIBSER. That is, the VQIDS could facilitate the implementation of MBC. That a self-report could suffice, at least in outpatients, is reassuring because patients can then learn to monitor their own depressions and provide that information in an easily transmitted form whether by paper or digital means. In addition, for those who have greater challenges in self-report, family members can use these tools to assess patient status and communicate with their clinician in a timely fashion.

Table 9 Strength of Agreement for Remission, Response, and Benefit (Baseline to Exit) (n=2352)

Instruments	Remission				Response			Benefit		
	Карра	Lower 95% CI	Upper 95% CI	Карра	Lower 95% CI	Upper 95% CI	Карра	Lower 95% CI	Upper 95% CI	
VQIDS-C ₅ * QIDS-C ₁₆	0.843	0.821	0.865	0.852	0.831	0.873	0.801	0.775	0.827	
VQIDS-C ₅ * HRSD ₁₇	0.655	0.625	0.686	0.602	0.571	0.633	0.599	0.566	0.632	
VQIDS-C₅ * HRSD ₆	0.706	0.677	0.735	0.657	0.627	0.688	0.613	0.580	0.646	
VQIDS-C ₅ * IDS-C ₃₀	0.653	0.623	0.684	0.627	0.596	0.657	0.615	0.582	0.647	
HRSD ₁₇ * HRSD ₆	0.829	0.806	0.851	0.808	0.784	0.832	0.792	0.767	0.817	
HRSD ₁₇ * IDS-C ₃₀	0.866	0.845	0.886	0.846	0.825	0.868	0.828	0.805	0.851	
HRSD ₁₇ * QIDS-C ₁₆	0.672	0.642	0.702	0.654	0.624	0.684	0.651	0.620	0.682	
HRSD ₆ * IDS-C ₃₀	0.793	0.768	0.818	0.766	0.740	0.792	0.769	0.742	0.795	
HRSD ₆ * QIDS-C ₁₆	0.695	0.666	0.725	0.674	0.644	0.704	0.636	0.604	0.668	
IDS-C ₃₀ * QIDS-C ₁₆	0.681	0.651	0.711	0.672	0.643	0.702	0.668	0.638	0.699	
QID-SR ₁₆ * VQIDS-SR ₅	0.785	0.760	0.810	0.757	0.731	0.783	0.792	0.766	0.818	

Abbreviations: HRSD₆, 6-item Hamilton Rating Scale for Depression; HRSD₁₇, 17-item Hamilton Rating Scale for Depression; IDS-C₃₀, 30-item Inventory of Depressive Symptomatology – Clinician rated; QIDS-C₁₆, 16-item Quick Inventory of Depressive Symptomatology – Clinician rated; QIDS-SR₁₆, 16-item Quick Inventory of Depressive Symptomatology – Self-Report; VQIDS-C₅, 5-item Very Quick Inventory of Depressive Symptomatology – Clinician rated; VQIDS-SR₅, 5-item Very Quick Inventory of Depressive Symptomatology – Self-Report.

Table 10 Percent Change and Mean Differences Among QIDS-C16 - VQIDS-C5 at Different Intervals

	VQIDS-C ₅ Mean	VQIDS-C ₅ STD	QIDS-C ₁₆ Mean	QIDS-C ₁₆ STD	T-Stat	p-val
Baseline to Week 2	-26.7	30.8	-25.6	24.6	3.58	<0.001
Baseline to Week 4	− 38. l	34.5	-35.0	27.4	8.83	<0.001
Baseline to Week 6	-46.7	41.6	-42.9	29.2	6.51	<0.001
Baseline to Exit	-53.7	39.2	-48.8	34.3	15.76	<0.001

Abbreviations: p-val, p-value; QIDS-C₁₆, 16-item Quick Inventory of Depressive Symptomatology – Clinician rated; STD, standard deviation; 7-Stat, 7-Statistic; VQIDS-C₅, 5-item Very Quick Inventory of Depressive Symptomatology – Clinician rated.

While the VQIDS (SR or C) were not designed to screen for MDE, their use in this regard deserves study. The scales include both of the essential symptoms (interest and sadness). If they are both scored 0, an MDE cannot be present. Both VQIDS can also assess whether there is a sufficient degree of symptom severity for mild MDE (VQIDS of \geq 3) or moderate (VQIDS \geq 6) depression (see Tables 3–5 above). The performance of the VQIDS as screening tools deserves study.

There are several study limitations. Both VQIDS ratings were based on items extracted from the QIDS parent rating, which likely inflates the agreement between the VQIDS and QIDS total scores. A comparison of the VQIDS- C_5 and VQIDS- SR_5 with other depression ratings, such as the Montgomery–Åsberg Depression Rating Scale²⁹ or the Beck

Table 11 Percent Change and Mean Differences Among QIDS-SR₁₆ - VQIDS-SR₅ at Different Intervals

	VQIDS-SR ₅ Mean	VQIDS-SR ₅ STD	QIDS-SR ₁₆ Mean	QIDS-SR ₁₆ STD	T-Stat	p-val
Baseline to Week 2	-28.9	45.2	-26.6	29.6	3.95	<0.001
Baseline to Week 4	-38.2	46.4	-33.9	31.8	7.51	<0.001
Baseline to Week 6	-47.7	43.2	-41.9	32.1	11.50	<0.001
Baseline to Exit	-52.6	47.2	-46.3	35.2	12.5	<0.001

Abbreviations: p-val, p-value; QIDS-SR₁₆, 16-item Quick Inventory of Depressive Symptomatology – Self-Report; STD, standard deviation; 7-Stat, 7-Statistic; VQIDS-SR₅, 5-item Very Quick Inventory of Depressive Symptomatology - Self-Report.

Depression Inventory,³⁰ at each visit over the course of acute treatment is needed to compare the VQIDS sensitivity to change against longer, more widely accepted depressive symptom ratings beyond the QIDS itself. Further, the generalizability of present results is limited to adult outpatients with non-psychotic major depression. It remains to be determined whether the VQIDS-C₅ and VQIDS-SR₅ display analogous psychometric properties in patients with psychotic or bipolar depression, inpatients, adolescents, and those over 75 years of age. Although the VQIDS scales were unidimensional it remains to be seen if they exhibit longitudinal measurement invariance.³¹ Further, there are no established population norms for either the VQIDS-C₅ or VQIDS-SR₅. A further minor limitation is that the visit-wise QIDS-C₁₆ and QIDS-SR₁₆, and thus the VQIDS derived from them, were collected by clinicians or participants entering their responses on a laptop keyboard.³² Thus, neither a paper and pencil nor a smartphone version has been tested.

Conclusions

In summary, the VQIDS-SR₅ and the VQIDS-C₅ are unifactorial scales with acceptable psychometric properties that provide reliable, clinically informative estimates of overall depressive symptom severity. Each measure is as sensitive to change as the corresponding QIDS-SR₁₆ and QIDS-C₁₆ from which each VQIDS was derived. Either version is suitable as a brief tool to monitor depressive symptoms over time.

Abbreviations

CO-MED, Combining Medications to Enhance Depression Outcomes; CTT, Classical Test Theory; FIBSER, Frequency, Intensity, and Burden of Side Effects Ratings; HRSD₆, 6-item Hamilton Rating Scale for Depression; HRSD₁₇, 17-item Hamilton Rating Scale for Depression; IDS-C₃₀, Inventory of Depressive Symptomatology; IRT, Item-Response Theory; MDE, Major Depressive Episode; PHQ-9, 9-item Patient Health Questionnaire; p-val, p-value; QIDS-C₁₆, 16-item Quick inventory of Depressive Symptomatology - Clinician-rated; QIDS-SR₁₆, 16-item Quick inventory of Depressive Symptomatology - Self-Rated; STAR*D, Sequenced Treatment Alternatives to Relieve Depression; STD, standard deviation; T-Stat, T-Statistic; VQIDS, Very Quick inventory of Depressive Symptomatology; VQIDS-C₅, 5-item Very Quick inventory of Depressive Symptomatology - Clinician-rated; VQIDS-SR₅, 5-item Very Quick inventory of Depressive Symptomatology - Self-Rated.

Licensing

Licensing and distribution of the VQIDS is managed by Mapi Research Trust on behalf of the copyright holder, University of Texas Southwestern Medical Center. At the time of publishing, the VQIDS is available without charge to non-commercial users. Requests for information and licensing of the VQIDS should be submitted through Mapi Research Trust's ePROVIDE platform (https://eprovide.mapi-trust.org/).

Acknowledgments

The authors gratefully acknowledge the editorial support of Jon Kilner, MS, MA (Pittsburgh). The authors also wish to thank the participants, families, staff, and colleagues who made this project possible, and Kathryn Forbes for administrative support.

Author Contributions

Drs Rush, Madia, and Carmody participated in study concept and design. Dr Carmody had full access to all the data in the study and takes responsibility for the integrity of the data and the accuracy of the data analysis. All authors participated in acquisition, analysis, or interpretation of data; all authors participated in drafting and in critical revision of the manuscript for important intellectual content. Dr Trivedi obtained funding. All authors made substantial contributions to conception and design, acquisition of data, or analysis and interpretation of data; took part in drafting the article or revising it critically for important intellectual content; agreed to submit to the current journal; gave final approval of the version to be published; and agree to be accountable for all aspects of the work.

Funding

The STAR*D trial was funded by NIMH under contract N01 MH-90003 to the University of Texas Southwestern Medical Center at Dallas. Forest Pharmaceuticals, GlaxoSmithKline, Organon, and Wyeth Pharmaceuticals provided medications for this trial at no cost. This work was also supported in part through the Hersh Foundation (Principal investigator, M.H. Trivedi) and the Center for Depression Research and Clinical Care (P.I.: Trivedi).

Disclosure

Dr Rush has received consulting fees from Alkermes, Compass Inc., Curbstone Consultant LLC, Emmes Corp., Evecxia Therapeutics, Inc., Holmusk, Johnson and Johnson (Janssen), Liva-Nova, Neurocrine Biosciences Inc., Otsuka-US; speaking fees from Liva-Nova, Johnson and Johnson (Janssen); and royalties from Guilford Press and the University of Texas Southwestern Medical Center, Dallas, TX (for the Inventory of Depressive Symptoms and its derivatives). He is also named co-inventor on two patents: US Patent No. 7,795,033: Methods to Predict the Outcome of Treatment with Antidepressant Medication, Inventors: McMahon FJ, Laje G, Manji H, Rush AJ, Paddock S, Wilson AS; and US Patent No. 7,906,283: Methods to Identify Patients at Risk of Developing Adverse Events During Treatment with Antidepressant Medication, Inventors: McMahon FJ, Laje G, Manji H, Rush AJ, Paddock S. Dr Madia reports no financial relationships with commercial interests. Dr. Carmody has received consulting fees from Alkermes, Compass Inc. Dr Trivedi is or has been an advisor/consultant and received fees from: Acadia Pharmaceuticals, Inc., Axsome Therapeutics, Alkermes Inc., Biogen MA Inc., Circular Genomics Inc., GH Research Limited, Heading Health Inc., Janssen, Legion Health Inc, Merck Xharp & Dohme Corp., Mind Medicine (MindMed) Inc., Neurocrine BioSciences Inc., Noema Pharma AG, Orexo US Inc., Otsuka American Pharmaceutical Inc., Otsuka Canada Pharmaceutical Inc., Otsuka Pharmaceutical Development & Commercialization Inc., SAGE Therapeutics, Takeda Pharmaceutical Company Ltd., Titan Pharmaceuticals, Inc. The authors report no other conflicts of interest in this work.

References

- 1. Guo T, Xiang YT, Xiao L, et al. Measurement-based care versus standard care for major depression: a randomized controlled trial with blind raters. Am J Psychiatry. 2015;172(10):1004–1013. doi:10.1176/appi.ajp.2015.14050652
- Martin-Cook K, Palmer L, Thornton L, et al. Setting measurement-based care in motion: practical lessons in the implementation and integration of measurement-based care in psychiatry clinical practice. Neuropsychiatr Dis Treat. 2021;17:1621–1631. doi:10.2147/NDT.S308615
- 3. Kroenke K, Spitzer RL, Williams JB. The PHQ-9: validity of a brief depression severity measure. *J Gen Intern Med.* 2001;16(9):606–613. doi:10.1046/j.1525-1497.2001.016009606.x
- 4. Bell CC. Diagnostic and Statistical Manual of Mental Disorders: DSM-IV. Washington, DC: American Psychiatric Association; 1994.
- 5. De La Garza N, Rush AJ, Grannemann BD, Trivedi MH. Toward a very brief self-report to assess the core symptoms of depression (VQIDS-SR5. *Acta Psychiatr Scand.* 2017;135(6):548–553. doi:10.1111/acps.12720
- 6. Rush AJ, Trivedi MH, Ibrahim HM, et al. The 16-item Quick Inventory of Depressive Symptomatology (QIDS), clinician rating (QIDS-C), and self-report (QIDS-SR): a psychometric evaluation in patients with chronic major depression. *Biol Psychiatry*. 2003;54(5):573–583. doi:10.1016/S0006-3223(02)01866-8

7. Bech P, Gram LF, Dein E, et al. Quantitative rating of depressive states. Acta Psychiatr Scand. 1975;51(3):161–170. doi:10.1111/j.1600-0447.1975.

- 8. Bech P, Fava M, Trivedi MH, Wisniewski SR, Rush AJ. Factor structure and dimensionality of the two depression scales in STAR*D using level 1 datasets. J Affect Disord. 2011;132(3):396-400. doi:10.1016/j.jad.2011.03.011
- 9. Kyle PR, Lemming OM, Timmerby N, et al. The validity of the different versions of the Hamilton depression scale in separating remission rates of placebo and antidepressants in clinical trials of major depression. J Clin Psychopharmacol. 2016;36(5):453-456. doi:10.1097/ JCP.0000000000000557
- 10. Hamilton M. A rating scale for depression. J Neurol Neurosurg Psychiatry, 1960;23(1):56-62. doi:10.1136/jnnp.23.1.56
- 11. Fava M, Rankin MA, Wright EC, et al. Anxiety disorders in major depression. Compr Psychiatry. 2000;41(2):97-102. doi:10.1016/S0010-440X (00)90140-8
- 12. Rush AJ, Trivedi MH, Stewart JW, et al. Combining medications to enhance depression outcomes (CO-MED): acute and long-term outcomes of a single-blind randomized study. Am J Psychiatry. 2011;168(7):689–701. doi:10.1176/appi.ajp.2011.10111645
- 13. Rush AJ, Trivedi MH, Wisniewski SR, et al. Acute and longer-term outcomes in depressed outpatients requiring one or several treatment steps: a STAR*D report. Am J Psychiatry. 2006;163(11):1905–1917. doi:10.1176/ajp.2006.163.11.1905
- 14. Rush AJ, Gullion CM, Basco MR, Jarrett RB, Trivedi MH. The Inventory of Depressive Symptomatology (IDS): psychometric properties. Psychol Med. 1996;26(3):477-486. doi:10.1017/S0033291700035558
- 15. Gibbons RD, Clark DC, Kupfer DJ. Exactly what does the Hamilton depression rating scale measure? J Psychiatr Res. 1993;27(3):259-273. doi:10.1016/0022-3956(93)90037-3
- 16. Wisniewski SR, Rush AJ, Balasubramani GK, et al. Self-rated global measure of the frequency, intensity, and burden of side effects. J Psychiatr Pract. 2006;12(2):71-79. doi:10.1097/00131746-200603000-00002
- 17. Cronbach LJ. Coefficient alpha and the internal structure of tests. Psychometrika. 1951;16(3):297-334. doi:10.1007/BF02310555
- 18. Dodge Y. Spearman rank correlation coefficient. In: The Concise Encyclopedia of Statistics. New York: Springer New York; 2008:502-505.
- 19. Franzen MD. Item response theory. In: Kreutzer JS, DeLuca J, Caplan B, editors. Encyclopedia of Clinical Neuropsychology. New York: Springer New York; 2011:1362.
- 20. Thissen D, Chen WH, Bock RD. MULTILOG 7 for Windows: Multiple Category Item Analysis and Test Scoring Using Item Response Theory [Computer Program]. Lincolnwood, IL: Scientific Software International; 2003.
- 21. Samejima F. Graded response model. In: Van Der Linden WJ, MHambleton RK, editors. Handbook of Modern Item Response Theory. New York: Springer: 1997:85-100.
- 22. Dinno A. Implementing Horn's parallel analysis for principal component analysis and factor analysis. Stata J. 2009;9(2):291–298. doi:10.1177/ 1536867X0900900207
- 23. Orlando M, Sherbourne CD, Thissen D. Summed-score linking using item response theory: application to depression measurement. Psychol Assess. 2000;12(3):354-359. doi:10.1037/1040-3590.12.3.354
- 24. Rush AJ, Kraemer HC, Sackeim HA, et al. Report by the ACNP Task Force on response and remission in major depressive disorder. Neuropsychopharmacology. 2006;31(9):1841–1853. doi:10.1038/sj.npp.1301131
- 25. Conway CR, Kumar A, Xiong W, et al. Chronic vagus nerve stimulation significantly improves quality of life in treatment-resistant major depression. J Clin Psychiatry. 2018;79(5). doi:10.4088/JCP.18m12178.
- 26. Dunlop BW, Kelley ME, Aponte-Rivera V, et al. Effects of patient preferences on outcomes in the Predictors of Remission in Depression to Individual and Combined Treatments (PReDICT) study. Am J Psychiatry. 2017;174(6):546-556. doi:10.1176/appi.ajp.2016.16050517
- 27. Kraemer HC, Frank E, Kupfer DJ. Moderators of treatment outcomes: clinical, research, and policy importance. JAMA. 2006;296(10):1286–1289. doi:10.1001/jama.296.10.1286
- 28. McDonald JH. Handbook of Biological Statistics. 3rd ed. Baltimore, MD: Sparky House Publishing; 2014.
- 29. Montgomery SA, Asberg M. A new depression scale designed to be sensitive to change. Br J Psychiatry. 1979;134(4):382-389. doi:10.1192/
- 30. Beck AT, Ward CH, Mendelson M, Mock J, Erbaugh J. An inventory for measuring depression. Arch Gen Psychiatry. 1961;4(6):561-571. doi:10.1001/archpsyc.1961.01710120031004
- 31. Fried EI, van Borkulo CD, Epskamp S, et al. Measuring depression over time ... Or not? Lack of unidimensionality and longitudinal measurement invariance in four common rating scales of depression. Psychol Assess. 2016;28(11):1354-1367. doi:10.1037/pas0000275
- 32. Rush AJ, Fava M, Wisniewski SR, et al. Sequenced treatment alternatives to relieve depression (STAR*D): rationale and design. Control Clin Trials. 2004;25(1):119-142. doi:10.1016/S0197-2456(03)00112-0

Neuropsychiatric Disease and Treatment

Dovepress

Publish your work in this journal

Neuropsychiatric Disease and Treatment is an international, peer-reviewed journal of clinical therapeutics and pharmacology focusing on concise rapid reporting of clinical or pre-clinical studies on a range of neuropsychiatric and neurological disorders. This journal is indexed on PubMed Central, the 'PsycINFO' database and CAS, and is the official journal of The International Neuropsychiatric Association (INA). The manuscript management system is completely online and includes a very quick and fair peer-review system, which is all easy to use. Visit http://www.dovepress.com/testimonials.php to read real quotes from published authors.

Submit your manuscript here: https://www.dovepress.com/neuropsychiatric-disease-and-treatment-journal





