Survey of the use of warfarin and the newer anticoagulant dabigatran in patients with atrial fibrillation

Jiyoon C Choi¹
Marco d DiBonaventura²
Lewis Kopenhafer²
Winnie W Nelson³

¹LifeScan, Inc, West Chester, PA, ²Health Sciences Practice, Kantar Health, New York, NY, ³Janssen Scientific Affairs LLC, Raritan, NJ, USA **Background:** Oral dabigatran was recently approved as an alternative to warfarin for prevention of stroke and systemic embolism in patients with nonvalvular atrial fibrillation. Unlike warfarin, dabigatran has a fixed dosage and few drug interactions, and does not require anticoagulation monitoring or dietary restrictions.

Methods: This study aimed to describe and compare characteristics of patients with atrial fibrillation who used dabigatran or only warfarin. Patients with a self-reported diagnosis of atrial fibrillation aged ≥18 years who were receiving (or had received) warfarin or dabigatran completed an online survey. Differences in characteristics of dabigatran and warfarin users were tested using chi-squared tests and analysis of variance for categorical and continuous variables, respectively.

Results: Overall, 364 patients were surveyed (204 warfarin users, 160 dabigatran users). The mean age was 65.1 years, and 68.7% were male. Dabigatran users were more likely than warfarin users to be female (36.9% versus 27.0%) and to have experienced adverse events, including gastrointestinal bleeding, in the 3 months before the survey (21.9% versus 6.9%; P<0.05). Both groups reported high medication adherence (dabigatran users 0.65 versus warfarin users 0.63 missed doses/month). Dabigatran users were more likely than warfarin users to discuss treatment options with their physician before beginning therapy (36.9% versus 24.5%; P<0.05) and less likely to switch anticoagulant medication (10.7% versus 31.9%; P<0.05). Although dabigatran users were more likely to experience adverse events, they reported greater satisfaction with anticoagulation treatment than warfarin users.

Conclusion: The efficacy and convenience reported by dabigatran users resulted in greater treatment satisfaction among dabigatran users, even though adverse events decreased it. Treatment strategies that minimize adverse events may improve treatment satisfaction and adherence among patients with atrial fibrillation.

Keywords: atrial fibrillation, warfarin, dabigatran

Introduction

Atrial fibrillation (AF) is the most common sustained cardiac arrhythmia,¹ affecting approximately 4% of individuals aged >60 years in the US.² It is estimated that between 2.3 and 5.1 million people in the US are affected by AF, and, as the population ages, its prevalence is expected to increase to approximately 16 million people by 2050.³ Thromboembolic stroke is a serious and potentially fatal consequence of AF, and patients with AF have a six-fold higher risk of stroke than those without AF.¹

Anticoagulant therapy is an effective strategy for preventing stroke in patients with AF.^{4–7} For more than 60 years, the vitamin K antagonist warfarin has been the mainstay of anticoagulation therapy,⁴ and until recently, it has been the only orally

Correspondence: Winnie W Nelson Janssen Scientific Affairs, LLC, 1000 US Highway 202 South, Room 3264, Raritan, NJ 08869, USA Tel +1 908 927 6265 Fax +1 908 927 3166 Email wnelson@its.jnj.com administered anticoagulant available in the US. Warfarin is effective in preventing stroke in patients with nonvalvular AF, but is associated with many limitations, including numerous food–drug and drug–drug interactions, a narrow therapeutic range, and the need for frequent anticoagulation monitoring and dose adjustment.

In the US, alternative oral anticoagulants that are target-specific (eg, a direct thrombin inhibitor and factor Xa inhibitors) have been available to patients with nonvalvular AF since 2010,9 when the direct thrombin inhibitor dabigatran was approved by the US Food and Drug Administration for the prevention of stroke and systemic embolism in these individuals. Unlike warfarin, dabigatran has a fixed, twice-daily dosing regimen and few drug—drug interactions, and does not require anticoagulation monitoring. Other target-specific oral anticoagulants (TSOACs), including the factor Xa inhibitors rivaroxaban and apixaban, have since been approved for the prevention of stroke in patients with AF. 11,12 However, when this study was conducted, dabigatran was the only oral alternative to warfarin.

The objective of this study was to describe and compare the characteristics (demographics, treatment characteristics, satisfaction, and medication adherence) of patients with AF who were currently using or had used only warfarin for anticoagulation, and of AF patients who had used the newer anticoagulant dabigatran at some point, with or without historical or current warfarin use. Given that there are limited real-world data on patient characteristics, usage patterns, medication perceptions, and treatment satisfaction since the advent of the newer anticoagulants, this survey provides a unique snapshot of early dabigatran users and their experiences while on treatment.

Materials and methods Patients

A cross-sectional survey of 364 patients with AF was conducted via the Internet from September 2011 to November 2011. Patients were recruited from either the National Health and Wellness Survey (n=248) or the Lightspeed Research Internet panel (n=31). Separately, 85 patients were recruited from various cities via telephone databases of patients with AF to complete the same online survey. These 85 patients were invited via emails sent to them after their recruitment.

The National Health and Wellness Survey is a self-administered, Internet-based patient-reported questionnaire from a nationwide sample of adults aged ≥18 years in the US. Lightspeed Research provides global, online market research services, with specialty panels in various areas, such as health. Due to the specific inclusion and exclusion criteria

of this study, these sources of data were exhausted before the required sample size was reached. To reach the target sample size, an additional 85 respondents were recruited from databases held by research recruiters in eleven cities throughout the US. All patients who met the criteria were stratified by sex, age, and race/ethnicity to represent the demographic composition of the adult AF population in the US.

Eligible patients were aged ≥18 years, had self-reported AF diagnosed by a health care provider, did not have a heart valve problem, and had used warfarin or the newer anticoagulant dabigatran as stroke prophylaxis.

All eligible patients were divided into two groups defined by current and/or prior use of dabigatran and warfarin. The "warfarin user" group comprised patients who were using only warfarin currently or had used only warfarin in the past. "Dabigatran users" were those who had ever used dabigatran, currently or in the past, including those who were currently using or had used warfarin, currently used neither dabigatran nor warfarin, or currently used both dabigatran and warfarin for anticoagulation. In this analysis, the warfarin users were compared with the dabigatran users.

Outcome measures

Differences between warfarin users and dabigatran users were examined with respect to demographics, patient characteristics, AF history, the impact of AF, symptoms of AF, knowledge and perceptions of stroke, treatment decisions, treatment characteristics, discontinuation and switching behavior, medication adherence, incidence of dyspepsia, and caregiving needs.

Statistical comparisons were tested using the chi-squared test for categorical variables and the *t*-test for continuous variables. The statistical software used was the Statistical Package for the Social Sciences version 19 (SPSS Inc, Chicago, IL, USA).

The dyspepsia survey questions were based on the Short-Form Leeds Dyspepsia Questionnaire, which was modified to include only questions relevant to physiologic areas affected by dabigatran.¹³ Illustrations depicting the areas affected by dyspepsia are shown in Figure 1.

The study protocol and questionnaire were reviewed and approved by the Essex Institutional Review Board. Written consent was given by all participants for their information to be stored in the study database and to be used for research.

Results

Patient disposition

A total of 364 AF patients from the three different sources were surveyed during September 2011 to November 2011.

	How often have you had this symptom over the last 3 months?	Not at all	Less than once a month	Between once a month and once a week	Between once a week and once a day	Once a day or more
1	Indigestion Indigestion is a pain or discomfort in the upper abdomen	1	2	3	4	5
2	Heartburn Heartburn is a burning feeling behind the breastbone	1	2	3	4	5
3	Regurgitation Regurgitation is an acid taste coming u into your mouth from your stomach	ip 1	2	3	4	5
4	Nausea Nausea is a feeling of sickness without actually being sick	1	2	3	4	5
5	Upset stomach or stomach pain	1	2	3	4	5

Figure I Dyspepsia questionnaire.

Of these patients, 204 were warfarin users and 160 were dabigatran users. The majority of patients with AF were male (68.7%) and non-Hispanic white (91.2%), with a mean age of 65.1 years (Table 1). Mean duration since AF diagnosis was 7.1 years, and daily pill burden was 6.26 pills. Nearly half of the patients were college-educated (48.9%), nearly half were obese (44.0%) body mass index ≥ 30), and more than half (58.0%) had a Charlson Comorbidity Index ≥ 1 .

Analysis groups and patient cohorts are shown in Figure 2. Of warfarin users, 141 patients (69.1%) were currently using warfarin; in the dabigatran group, 57 patients (36%) were currently using dabigatran. Among the dabigatran users, 61 (38.1%) patients had never used warfarin and had only ever used dabigatran, while 99 patients (61.9%) had used warfarin before using dabigatran. Of warfarin users, 63 patients (31%) had discontinued warfarin; in the dabigatran group, four patients (5.0%) had discontinued dabigatran. Among dabigatran users, eight patients (5.0%) who had used dabigatran were currently using warfarin, and 85 patients (53%) who had used warfarin were currently using dabigatran. The number of patients who had used both warfarin and dabigatran but were currently using neither was six (3.8%), while no patients were using both anticoagulants.

Demographic comparison of dabigatran users versus warfarin users

Dabigatran users were more likely to be female (36.9% versus 27.0%; P<0.05), younger (60.9 years versus

68.4 years; P<0.05), diagnosed with AF more recently (5.8 years versus 8.1 years; P<0.05), and to be better educated compared with warfarin users (P<0.05; Table 1). Levels of obesity and Charlson Comorbidity Index ≥ 1 were significantly lower among dabigatran users (31.9% and 51.9%, respectively; P<0.05) versus warfarin users (53.4% and 62.7%, respectively; P<0.05). Overall, dabigatran users took fewer types of medication on a regular basis for all medical conditions compared with warfarin users (5.3 versus 7.0; P<0.05). Compared with dabigatran users, warfarin users had been receiving the current medication for a much longer (mean \pm standard deviation) length of time (0.9 \pm 1.94 years versus 6.3 \pm 6.15 years; P<0.001).

Physical symptoms, including gastrointestinal symptoms

Dabigatran users were significantly more likely to experience heart palpitations, irregular heartbeat, dizziness, and chest discomfort than warfarin users (Table 2). Stomach pain, nausea, regurgitation, heartburn, and indigestion were also reported more frequently in dabigatran users compared with warfarin users (Table 2).

Dabigatran users experienced significantly more gastrointestinal bleeding in the 3 months before the survey compared with warfarin users (21.9% versus 6.9%; P<0.05; Figure 3A). Of patients who reported gastrointestinal bleeding in the 3 months before the survey, dabigatran users were more likely to report mild bleeding (85.7% versus 50%; Figure 3B)

Choi et al Dovepress

Table I Patient demographics

	Warfarin users (n=204)		Dabigatran users (n=160)		<i>P</i> -value
	%	n	%	n	
Sex					
Male	73ª	149	63ª	101	0.043
Health insurance					
Yes	96	195	98	156	0.329
Education					
High school graduate or equivalent (eg, GED)	16	32	13	21	0.028
College graduate (eg, BA, AB, BS)	20	41	23	37	
Completed graduate school (eg, MS, MD, PhD)	16	33	23	37	
Declined to answer	O^a	0	0.6a	I	
Ethnicity					
African American	3	7	4	6	0.167
American Indian	l a	2	0 ^a	0	
Asian	3ª	5	O ^a	0	
Hispanic	2	4	4	6	
White	91	186	91	146	
Multiethnic	O ^a	0	0.6^{a}	I	
Declined to answer	O ^a	0	0.6^{a}	I	
Marital status					
Married	66	135	68	108	0.481
Single, never married	5	11	8	12	
Divorced	12	25	11	17	
Separated	0.5	1	3	4	
Widowed	13	26	10	16	
Living with partner	3	6	2	3	
BMI level					
Under 18.5					< 0.001
18.5 to <25	13	27	16	26	
25 to <30	30ª	61	49ª	78	
≥30	53ª	109	32ª	51	
Declined to answer	3	6	3	5	
CCI	3	· ·	3	J	
0	37ª	76	48ª	77	0.037
I or more	63 ^a	128	52ª	83	0.037
1 of more	Mean	SD	Mean	SD	P-value
Age, years	68	9.12	69	12	<0.001
Years diagnosed with AF	8	8.79	6	7.58	0.008
Number of pills taken daily	7	3.39	5	3.59	<0.001
	5	2.59	3	2.50	<0.001
2	2	1.70	2	1.70	0.355
3	0.21	0.66	0.19	0.74	0.333
5 ≥4	0.21	1.00	0.19	0.74	0.743
•					
As needed	0.22	0.64	0.19	0.58	0.670

Note: "Values are significantly different at P<0.05 in the two-sided test of equality for column proportions and equality of means.

Abbreviations: AF, atrial fibrillation; BMI, body mass index; CCI, Charlson Comorbidity Index; SD, standard deviation; GED, General Educational Development; BA, Bachelor of Arts; AB, Artium Baccalaureus; BS, Bachelor of Science; MS, Master of Science; MD, Doctor of Medicine; PhD, Doctor of Philosophy.

and bleeding that occurred once every 2–3 months (68.6% versus 53.8%; Figure 3C) compared with warfarin users. Of those who reported gastrointestinal bleeding in the 3 months before the survey, more dabigatran users reported bleeding that lasted less than one day compared with warfarin users (71.4% versus 61.5%; Figure 3D). Dabigatran users were significantly more likely to use an over-the-counter medication (38.7% versus 12.1%) or concomitant prescription and over-the-counter medication (11.3% versus 4.3%) to treat stomach-related symptoms (P<0.001; Figure 3E).

Medication use and adherence

Overall, medication adherence, as reported by the patients, was very high among both dabigatran users and warfarin users, with only 0.65 and 0.63 doses missed, respectively, during the month before the survey (Table 3). Of dabigatran users, 27.5% used dabigatran once daily, which is less than the approved twice-daily dosing for the AF indication. Reasons for nonadherence were similar for both dabigatran and warfarin users. However, a change in routine (34.9% versus 6.1%, respectively; P<0.05) was more commonly cited by dabigatran

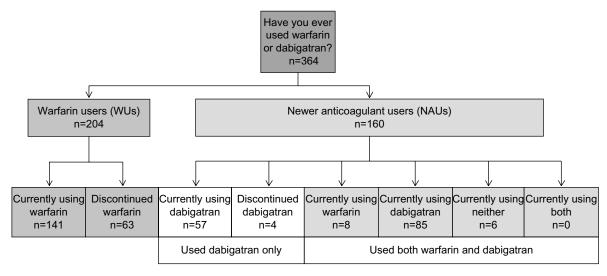


Figure 2 Analysis group definitions.

users, while risk of bleeding (0% versus 9.1%, respectively; P < 0.05) was more commonly cited by warfarin users. Among dabigatran users, gastrointestinal-associated side effects were cited as a reason for nonadherence (2%), whereas no warfarin users cited this as a reason for nonadherence.

Treatment decisions and switching medication

Dabigatran users were more likely than warfarin users to have a discussion with their physician about their treatment options before beginning anticoagulant therapy (36.9% versus 24.5%, respectively; P < 0.05) rather than leave the decision to their physician (60.6% versus 73.5%; P < 0.05, Table 4). Dabigatran users were significantly less likely to consider switching their medication (10.7% versus 31.9%; P<0.05). Among dabigatran users who considered switching, the most common reasons were cost (62.5%) and lack of or inadequate insurance coverage (18.8%). In comparison, only 7.3% of warfarin users cited cost as a reason to switch from warfarin. Inconvenience factors ("too much of a hassle" [19.5%] and "interfering with my lifestyle" [12.2%]) were the most common reasons why warfarin users considered switching. Cost also influenced discontinuation; dabigatran users were more likely than warfarin users to discontinue treatment because of a lack of coverage by insurance (10% versus 0%; P=0.01).

Overall satisfaction

Current users of warfarin or dabigatran and those who had discontinued either of these treatments were asked to indicate their level of satisfaction with their respective treatments on a scale of 1 to 7, with 1 indicating "not at all satisfied"

and 7 indicating "completely satisfied." For those who were currently taking or had ever taken dabigatran, the mean \pm standard deviation score was 5.84 \pm 0.92, compared with a mean score of 5.26 \pm 1.57 for those who were currently taking or had ever taken warfarin, and the difference was statistically significant (P<0.001).

In addition, the survey respondents were asked to indicate whether they agreed with several statements developed to determine their attitudes toward their anticoagulant treatments. Again, a scale of 1 to 7 was used, with 1 indicating "strongly disagree" and 7 indicating "strongly agree". Compared with warfarin users, dabigatran users were significantly more confident in the ability of their medication to prevent stroke (mean score, dabigatran 5.93 ± 1.01 versus warfarin 5.34 ± 1.12 ; P<0.0001); dabigatran users also agreed more strongly that the benefits of dabigatran outweigh its risks (mean score, dabigatran 6.01 ± 0.98 versus warfarin 5.35 ± 1.49 ; P<0.001). On the other hand, warfarin users were less worried about side effects than were dabigatran users (mean score, dabigatran 4.52 ± 1.54 versus warfarin 4.06 ± 1.74 ; P<0.01).

Discussion

The current study was conducted when TSOACs were first introduced to the US market, providing a unique snapshot of the characteristics, adherence patterns, treatment perceptions, and overall treatment experience of early TSOAC users. Despite the changing landscape of oral anticoagulation in AF patients, this study provides new data comparing treatment satisfaction of TSOAC with that of warfarin, a medication that has been the only option for several decades in the US. Our survey found that, on average, AF patients taking TSOACs were more satisfied with their

Choi et al Dovepress

Table 2 Incidence and frequency of symptoms

	WUs (n=204)		NAUs (n=160)		<i>P</i> -value
	%	n	%	n	
Experienced heart palpitations					
No	57ª	117	31ª	50	< 0.000
Yes	43ª	87	69ª	110	
Experienced irregular heartbeat					
No	4 ^a	84	30ª	48	0.028
Yes	59ª	120	70 ^a	112	
Experienced lack of energy					
No	27	54	21	33	0.194
Yes	74	150	79	127	
Experienced dizziness					
No	51ª	104	34ª	55	0.002
Yes	49ª	100	66ª	105	
Experienced chest discomfort					
No	72 ^a	147	52ª	83	< 0.0001
Yes	28ª	57	48ª	77	
Experienced shortness of breath					
No	41	83	36	57	0.325
Yes	59	121	64	103	0.020
Overall frequency of indigestion					
Not at all	78ª	159	44 ª	70	< 0.0001
Less than once a month	10a	21	21ª	34	₹0.0001
Between once a month and once a week	7ª	15	18ª	28	
Between once a week and once a day	, 3ª	5	14ª	23	
Once a day or more	2	4	3	5	
Overall frequency of heartburn	-	•	· ·	•	
Not at all	74 ª	151	45ª	72	< 0.0001
Less than once a month	14	29	16	26	₹0.0001
Between once a month and once a week	6ª	13	1 7 ª	27	
Between once a week and once a day	4 ^a	9	13ª	20	
Once a day or more	a	2	9ª	15	
Overall frequency of regurgitation	•	-	·		
Not at all	76ª	155	56ª	89	< 0.0001
Less than once a month	18	36	21	33	<0.0001
Between once a month and once a week	4 ª	8	13ª	21	
Between once a week and once a day	2ª	3	8ª	13	
Once a day or more	Ī	2	3	4	
Overall frequency of nausea	•	-	· ·	•	
Not at all	86ª	176	54ª	87	< 0.0001
Less than once a month	7 ^a	15	19ª	30	<0.0001
Between once a month and once a week	, 3ª	7	16ª	26	
Between once a week and once a day	2ª	3	9ª	14	
Once a day or more	2	3	2	3	
Overall frequency of stomach pain	-	-	-	-	
Not at all	79ª	162	49ª	78	< 0.0001
Less than once a month	12ª	24	22ª	35	\0.0001
Between once a month and once a week	6ª	12	21ª	33	
Between once a week and once a day	0.5 ^a	. <u></u>	6ª	10	
Once a day or more	3	5	3	4	

 $\textbf{Note: aValues are significantly different at P<0.05 in the two-sided test of equality for column proportions and equality of means.}$

Abbreviations: WUs, warfarin users; NAUs, newer anticoagulant users.

therapy compared with patients taking warfarin and were significantly more confident in the ability of their medication to prevent stroke.

Our findings reflect some unique characteristics of dabigatran. We found significant differences in the incidence

of heart palpitations, irregular heartbeat, dizziness, chest discomfort, and gastrointestinal bleeding between dabigatran users and warfarin users. These findings are consistent with the incidences of adverse events reported in the inaugural Randomized Evaluation of Long-term Anticoagulation

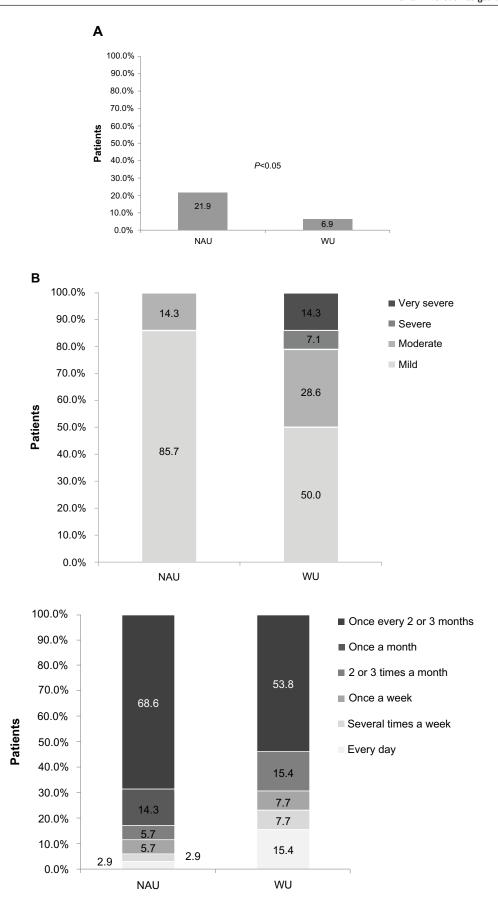


Figure 3 (Continued)

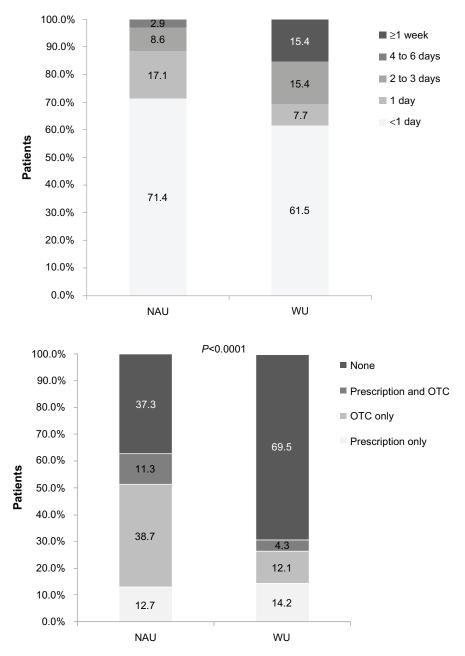


Figure 3 (A) Gastrointestinal bleeding in the 3 months before the survey, (B) severity of gastrointestinal bleeding, (C) frequency of gastrointestinal bleeding, (D) duration of gastrointestinal bleeding, and (E) use of treatments for stomach-related symptoms.

Abbreviations: WU, warfarin users; NAU, newer anticoagulant users; OTC, over the counter.

Therapy trial.⁵ Accordingly, patients on dabigatran were more concerned about side effects in general, stomach pain, and gastrointestinal-related side effects than were patients on warfarin.

Despite the greater incidence of adverse effects, patients still preferred dabigatran to warfarin. Overall, patients receiving dabigatran believed that the benefits of their medication outweighed the risks, and they were more likely to recommend their medication to others than were patients on warfarin. However, patients on dabigatran were much more concerned about the cost of treatment than were patients on warfarin and expressed a greater willingness to switch treatments based on higher out-of-pocket expenses compared with warfarin users. Reasons for discontinuation were similar between dabigatran users and warfarin users; however, dabigatran users were significantly more likely to discontinue because their medication was not covered by insurance.

With regard to medication adherence, there appears to be a discrepancy between the low number of doses missed per month (0.65) and the fact that 27.5% of respondents

submit your manuscript | www.dovepress.com

Table 3 Medication characteristics and adherence

	Warfarin users (n=204)		Dabigatran users (n=160)		P-value
	Mean	SD	Mean	SD	
Doses missed	0.63	1.78	0.65	1.78	0.916
Doses taken less than the prescribed amount	0.23	1.36	0.19	0.62	0.784
·	%	n	%	n	
Frequency of medication use per day					
Once	94ª	192	28ª	44	<0.0001
≥Twice	6ª	12	73 ^a	116	\0.0001
I wanted to avoid the side effects of the medication	Ü	12	, 3	110	
No	100a	33	98ª	42	0.378
Yes	0.0 ^a	0	2ª	1	0.376
	0.0	U	Σ"	· ·	
I forgot to take my medication	24	0	22	1.4	0.420
No	24	8	33	14	0.428
Yes	76	25	67	29	
I didn't think my medication was working		22		42	
No	100	33	100	43	N/A
I had a change in routine					
No	94ª	31	65ª	28	0.003
Yes	6 ª	2	35ª	15	
I fell asleep					
No	91	30	79	34	0.161
Yes	9	3	21	9	
I was too busy					
No	91	30	84	36	0.358
Yes	9	3	16	7	
It was recommended by my physician					
No	88ª	29	100a	43	0.019
Yes	I 2ª	4	O ^a	0	
I had a difficult time paying for the medication					
No	100	33	100	43	N/A
I ran out of medication					
No	97	32	93	40	0.445
Yes	3	1	7	3	
I was concerned about interactions with alcohol					
No	97ª	32	100a	43	0.251
Yes	3ª	Ī	O ^a	0	
I was already taking too many medications					
No	100a	33	98ª	42	0.378
Yes	0 ^a	0	2ª	ı. I	0.570
I was concerned about the risk of bleeding due to an activity I was going to do	Ü	v	_	•	
No	91ª	30	100a	43	0.044
Yes	9 ²	3	0°	0	0.044
	•	3	U"	U	
I was bothered by stomach-related (gastrointestinal) side effects	1002	22	002	42	0.370
No V	100a	33	98ª	42	0.378
Yes	0^{a}	0	2ª	I	
I was bothered by side effects that were not stomach-related	072	22	1000	42	0.251
No	97ª	32	100a	43	0.251
Yes	3ª	I	O ^a	0	
Other reasons for nonadherence					
No	88	29	93	40	0.442
Yes	12	4	7	3	

Note: a Values are significantly different at P < 0.05 in the two-sided test of equality for column proportions and equality of means. **Abbreviations:** N/A, not applicable; SD, standard deviation.

reported taking their drug once daily, rather than twice daily as indicated. Survey information did not permit us to explore this, but we can speculate that patients taking even half the prescribed dose may have considered themselves to be adherent to therapy.

Study limitations

In this study, causal inference could not be drawn because of the cross-sectional study design. Also, self-reported AF diagnosed by a clinician was not verified against clinician diagnoses or chart reviews. Because this was an Internet-based Choi et al Dovepress

Table 4 Treatment decisions and switching medication

	WUs (n=204)		NAUs (n=160)		P-value
	%	n	%	n	
Reason for using the current treatment				,	
I made the decision myself then brought it up to my doctor	O ^a	0	2 ^a	3	0.018
A friend or family member told me to bring it up with my doctor	0.5ª	1	O ^a	0	
My doctor told me I needed to start taking an oral anticoagulant	74 ^a	150	61ª	97	
My doctor and I discussed it, then we both agreed	25ª	50	37ª	59	
I should start taking an oral anticoagulant					
I don't remember	2	3	0.6	I	
Have you considered switching your treatment?					
Yes, I have seriously considered it	9 ª	13	3ª	5	< 0.001
Yes, I have somewhat considered it	23ª	32	7 ^a	11	
No, I have not considered it	68ª	96	89ª	134	
Reasons for switching medication					
It does not work as well as expected					
No	100	41	100	16	N/A
It is too expensive					
No	93ª	38	38ª	6	< 0.0001
Yes	7 ª	3	63ª	10	
It is not covered by my insurance					
No	100ª	41	81ª	13	0.004
Yes	O ^a	0	19ª	3	
It interferes with another medication I need to take					
No	100a	41	94ª	15	0.106
Yes	O ^a	0	6ª	i	
I am allergic/had an allergic reaction					
No	100	41	100	16	N/A
I have experienced stomach-related/gastrointestinal side effects					
(such as stomach pain, ulcers, blood in urine or stools)					
No	98	40	94	15	0.482
Yes	2	i i	6	i	
I have experienced side effects that were not stomach-related	_	•			
No	93	38	88	14	0.534
Yes	7	3	13	2	
I had a serious reaction/side effect		-		_	
No	96ª	39	100a	16	0.368
Yes	5ª	2	O ^a	0	0.500
It is too much of a hassle to take as prescribed	•	-	·	•	
No	81	33	88	14	0.532
Yes	20	8	13	2	0.002
I am not able to monitor my blood as frequently as necessary		•		_	
No	81	33	88	14	0.532
Yes	20	8	13	2	
It is interfering with my lifestyle		-	.5	-	
No	88ª	36	100a	16	0.144
Yes	12ª	5	O ^a	0	÷

Note: a Values are significantly different at P < 0.05 in the two-sided test of equality for column proportions and equality of means. **Abbreviations:** WUs, warfarin users; NAUs, newer anticoagulant users.

survey, the average age of surveyed patients was younger than the average AF population. This could have introduced bias to the AF population, because less technologically able patients were excluded. As a result, it may not be possible to generalize the study findings to the entire AF population. Finally, the dabigatran group was necessarily heterogeneous, because of the small size of the study. A larger study would permit subgroup analysis and could yield more specific identification

of factors that impact satisfaction in patients with AF. Thus, there is a need for additional and larger studies both to identify these factors and to compare the characteristics and experiences of earlier versus later dabigatran users.

Conclusion

This survey provides a comprehensive overview of the characteristics of patients with AF who are receiving warfarin

or dabigatran for prophylaxis against stroke. It also sheds light on patients' preferences and perceptions of newer and traditional anticoagulants compared with the perspectives of early users of the TSOACs and veteran users of warfarin. This comparison is meaningful to payers and prescribers, because long-time warfarin users may be considering switching to a TSOAC.

Overall, TSOAC users experienced higher levels of treatment satisfaction compared with warfarin users, seemingly because of the increased convenience. Nevertheless, the unique side effect profile of dabigatran plays a role in the patient's experience. Patients using dabigatran were significantly more likely to experience side effects (particularly gastrointestinal symptoms) and use additional medications to treat them than were warfarin users. Although a small proportion of patients reported not taking their medications specifically because of gastrointestinal symptoms, more research is required to understand adherence patterns and predictors in this patient group. Interestingly, TSOAC users seemed to be willing to tolerate the side effects, based on their belief that the medication had high efficacy.

Our findings in this study showed that the efficacy and convenience profile of the TSOAC dabigatran increases treatment satisfaction, while the adverse events with dabigatran had the opposite effect. Treatment strategies that minimize medication side effects may improve treatment satisfaction and adherence among patients with AF. This may be the first step toward helping patients maintain adherence to their stroke prevention medications.

Disclosure

The authors acknowledge Parveena Laskar of Chameleon Communications International, who provided editorial support with funds provided by Janssen Scientific Affairs, LLC. Janssen Pharmaceuticals, Inc, is the manufacturer of rivaroxaban. The authors have no other conflicts of interest in this work.

References

- Fuster V, Rydén LE, Cannom DS, et al; American College of Cardiology/ American Heart Association Task Force on Practice Guidelines; European Society of Cardiology Committee for Practice Guidelines; European Heart Rhythm Association; Heart Rhythm Society. ACC/AHA/ESC 2006 Guidelines for the Management of Patients with Atrial Fibrillation: a report of the American College of Cardiology/American Heart Association Task Force on Practice Guidelines and the European Society of Cardiology Committee for Practice Guidelines (Writing Committee to Revise the 2001 Guidelines for the Management of Patients With Atrial Fibrillation): developed in collaboration with the European Heart Rhythm Association and the Heart Rhythm Society. Circulation. 2006;114:e257–e354.
- Rosenthal L. Atrial fibrillation. eMedicine (online). Available from: http://emedicine.medscape.com/article/151066-overview#showall. Accessed January 3, 2013.
- Miyasaka Y, Barnes ME, Gersh BJ, et al. Secular trends in incidence of atrial fibrillation in Olmsted County, Minnesota, 1980 to 2000, and implications on the projections for future prevalence. *Circulation*. 2006;114:119–125.
- Ansell J, Hirsh J, Hylek E, Jacobson A, Crowther M, Palareti G; American College of Chest Physicians. Pharmacology and Management of the Vitamin K Antagonists: American College of Chest Physicians Evidence-Based Clinical Practice Guidelines. 8th ed. Chest. 2008;133: 1608–1988
- Connolly SJ, Ezekowitz MD, Yusuf S, et al; RE-LY Steering Committee and Investigators. Dabigatran versus warfarin in patients with atrial fibrillation. N Engl J Med. 2009;361:1139–1151.
- Granger CB, Alexander JH, McMurray JJ, et al; ARISTOTLE Committees and Investigators. Apixaban versus warfarin in patients with atrial fibrillation. N Engl J Med. 2011;365:981–992.
- Patel MR, Mahaffey KW, Garg J, et al; ROCKET AF Investigators. Rivaroxaban versus warfarin in nonvalvular atrial fibrillation. N Engl J Med. 2011;365:883–891.
- Coumadin [package insert]. Princeton, NJ, USA: Bristol Myers Squibb; 2010
- Hilleman DE. New oral anticoagulants for stroke prevention in atrial fibrillation. Am J Pharm Benefits 2012;4:269–283.
- Boehringer Ingelheim. US FDA approves Pradaxa® (dabigatran etexilate)

 a breakthrough treatment for stroke risk reduction in non-valvular atrial fibrillation. Available from: http://www.boehringer-ingelheim.com/news/news_releases/press_releases/2010/20_october_2010_dabigatran. html. Accessed December 24, 2012.
- US Food and Drug Administration. FDA approves Xarelto to prevent stroke in people with common type of abnormal heart rhythm. Available from: http://www.fda.gov/NewsEvents/Newsroom/PressAnnouncements/ucm278646.htm. Accessed December 24, 2012.
- Warner J. FDA approves new blood thinner Eliquis. Available from: http://www.webmd.com/heart-disease/atrial-fibrillation/ news/20121231/fda-blood-thinner-eliquis. Accessed March 8, 2013.
- Fraser A. The Short-Term Leeds Dyspepsia Questionnaire validation study. Aliment Pharmacol Ther. 2007;25:477–486.

Patient Preference and Adherence

Publish your work in this journal

Patient Preference and Adherence is an international, peer-reviewed, open access journal focusing on the growing importance of patient preference and adherence throughout the therapeutic continuum. Patient satisfaction, acceptability, quality of life, compliance, persistence and their role in developing new therapeutic modalities and compounds to

optimize clinical outcomes for existing disease states are major areas of interest. This journal has been accepted for indexing on PubMed Central. The manuscript management system is completely online and includes a very quick and fair peer-review system. Visit http://www.dovepress.com/testimonials.php to read real quotes from published authors.

Submit your manuscript here: http://www.dovepress.com/patient-preference-and-adherence-journal

