

ORIGINAL RESEARCH

Economic evaluation of statins in high-risk patients treated for primary and secondary prevention of cardiovascular disease in Greece

Vassilis Fragoulakis Georgia Kourlaba Nikolaos Maniadakis

Department of Health Services and Management, National School of Public Health, Athens, Greece

Background: An economic evaluation was undertaken in order to assess several therapeutic alternatives (rosuvastatin, atorvastatin, simvastatin, and prayastatin) for the prevention of primary and secondary cardiovascular events in high-risk patients in Greece.

Methods: A probabilistic Markov model with five distinct states provided estimates over a 20-year time span. The relative effectiveness of comparators was based on the literature. The Hellenic SCORE risk equation was used to forecast survival. The transition probabilities from acute myocardial infarction or stroke to death were estimated with reference to the Framingham study. In addition, Framingham scores were used to calculate the probability of nonfatal acute myocardial infarction or nonfatal stroke. Costs were estimated from the perspective of sickness funds and included direct medical costs valued in the year 2012. The total treatment cost accounted for the cost of drugs, routine examinations, and resources expended in the management of acute myocardial infarction, stroke, and death. The utility decrements used are those for the Greek population. A supplementary budget impact analysis was also conducted.

Results: The mean discounted quality-adjusted life years in the case of males for the rosuvastatin arm were 10.18 versus 10.04, 9.94, and 9.88 for atorvastatin, simvastatin, and pravastatin, respectively. The mean total cost was €15,392, €16,438, €17,009, and €17,356 for rosuvastatin, atorvastatin, simvastatin, and pravastatin, respectively. Similar results were obtained in the case of females, while all analyses demonstrated a statistically significant difference at the 95% level of significance. The total burden of 100% (single) use of rosuvastatin in a hypothetical cohort of 100 male patients for one year was €1.47 million versus €1.53 million for atorvastatin, €1.57 million for simvastatin, and €1.59 million for pravastatin.

Conclusion: Rosuvastatin may represent an attractive choice compared with likely alternative existing therapies used in the primary and secondary prevention of cardiovascular events by the National Health Service of Greece.

Keywords: cost utility, statins, rosuvastatin, cardiovascular disease

Introduction

According to the World Health Organization, cardiovascular disease (CVD) is the leading cause of morbidity and mortality worldwide. The major risk factors associated with CVD, such as tobacco use, alcohol use, hypertension, hypercholesterolemia, obesity, physical inactivity, and unhealthy diet, have a high prevalence across the world.2 In Greece, the prevalence of cardiovascular risk factors is very high, and thus CVD accounts for 45.8% of all deaths in men and women.^{3–13} Given that the life expectancy of the general population in Greece is 78 years and 83 years of age

Correspondence: Nikolaos Maniadakis Department of Health Services and Management, National School of Public Health, Alexandras Ave 196, Athens 11521, Greece Tel +30 21 0646 7097 Fax +30 21 3201 0194 Email nmaniadakis@esdy.edu.gr

http://dx.doi.org/10.2147/CEOR.S31376

for males and females, respectively,3 CVD accounts for a considerable amount of life lost due to premature deaths in the country.

Apart from being a major cause of mortality and morbidity, CVD has an economic impact expressed in terms of direct health care costs, informal care costs, and loss of productivity. The total direct and indirect cost of CVD and stroke in the United States for 2010 was estimated at \$503.2 billion. 14 In Europe, CVD is estimated to cost €169 billion annually, with health care accounting for 62% of all costs. 15 In this context, it has been noted that CVD is becoming a negative factor for economic growth in developing countries.¹⁶ According to the Agency for Healthcare Research and Quality's guidelines, many forms of heart disease are largely preventable. 17 Controlling conditions such as hypertension, diabetes, and hypercholesterolemia can reduce the risk of heart disease. Statins represent the main class of drugs used in standard practice for reducing serum cholesterol and for preventing ischemic coronary disease. 18 Atorvastatin, simvastatin, pravastatin, and rosuvastatin are among the most widely used statins. In particular, rosuvastatin has been shown to be effective in cholesterol reduction and in achieving targets for low-density lipoprotein cholesterol (LDL-C) levels. 19-22

Health care resources are scarce in contrast with the increasing needs. Also, given the size of the population using statins, the related expenditure is significant, especially in light of the present fiscal status in most countries. Thus, an economic evaluation was undertaken in order to assess the cost-effectiveness of the therapeutic alternatives (rosuvastatin, atorvastatin, simvastatin, and pravastatin) in the prevention of primary and secondary cardiovascular events in Greece, which is going through a major financial crisis, making this approach to medical decision-making more important than ever before. The present paper presents the results of this economic analysis.

Materials and methods

Study objective

The aim of the present study was to conduct an economic evaluation comparing rosuvastatin atorvastatin, simvastatin, and pravastatin in the primary and secondary prevention of CVD among high-risk patients in Greece. Dosing in each case is different, and to be able to make reliable comparisons, we used effectiveness data corresponding to the 40 mg dose in each case, which has been shown to achieve at least a 30% reduction in LDL-C levels.27 The model assumes at baseline a mean age of 70 years, systolic blood pressure 140 mmHg, total cholesterol 260 mg/dL, high-density

lipoprotein cholesterol (HDL-C) 60 mg/dL, and computes results for nonsmoking males and females.

Perspective of analysis

The perspective of the economic evaluation was that of sickness funds (payers) in Greece. Therefore, only direct health care costs reimbursed by payers were considered. Direct costs are those associated directly with the medical care of patients. Other costs that quantify the remaining nonmedical impact of disease (eg, productivity loss, travelling costs) were not considered in the present analysis.

Economic model

A Markov model was developed based on international experience in this field to assess the clinical and economic implications of using different alternatives for the primary and secondary prevention of events among high-risk patients in Greece (Figure 1).18 In the model, a population in each arm is simulated during a long period of time. The model comprises different health states in which patients can move over time, and each are associated with different costs and quality of life.

The likelihood of moving between different states is influenced by the effectiveness of each therapy, and hence the cost and quality-adjusted years of life. As illustrated in Figure 1, patients can transition in year-long model cycles from the initial state of no cardiovascular event to five distinct states, including nonfatal acute myocardial infarction, nonfatal stroke, fatal acute myocardial infarction, fatal stroke, and other-cause death, representing a state in which patients die of causes other than a cardiovascular event. Moreover, patients may die in a subsequent cycle after a nonfatal acute myocardial infarction or stroke due to the fact that their mortality rates are higher.

The SCORE risk equation was calibrated recently in order to calculate the combined 10-year risk reflecting the probability of a patient dying due to acute myocardial infarction or stroke.²³ To reflect the local situation, the HellenicSCORE calibration was used in the present analysis.24 The yearlyconverted probabilities were adjusted to include the risk of all-cause mortality for Greek patients according to data from the National Statistical Service of Greece.3 Transition probabilities from acute myocardial infarction or stroke to death were estimated based on the Framingham study.²⁵ In addition, Framingham scores were used to calculate the probability that a patient experiences a nonfatal acute myocardial infarction or nonfatal stroke. Thus, all event rates are dependent on patient age, gender, and risk status.

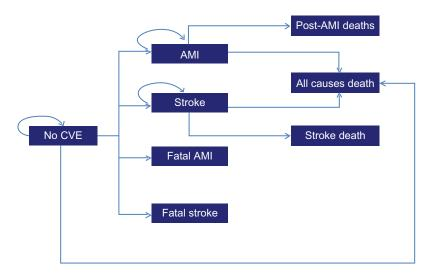


Figure 1 Structure of the model. **Abbreviations:** AMI, acute myocardial infarction; CVE, cardiovascular event.

The model estimates treatment cost and quality-adjusted life years for alternative treatment options in an identical cohort of 1000 patients in each arm. Annual discount rates of 3.5% were applied for all outcomes, which is common practice in similar studies.²⁶

Efficacy data

Treatment effectiveness was evaluated in the present model on the basis of LDL-C reduction with each of the aforementioned comparators. Data from a meta-analysis were used to assess the LDL-C reduction achieved with different statins.²⁷ Estimates based on 164 placebocontrolled trials indicate that the mean absolute reduction in LDL-C was superior in the case of rosuvastatin (53% for 40 mg, Table 1). It should be noted that although LDL-C remains the primary target of therapy, the risk factors included in the Framingham algorithm are based on total cholesterol rather than LDL-C. However, reductions in total and LDL cholesterol concentrations were

Table I Absolute reduction (mmol/L) and percentage reduction in serum LDL-C concentration according to statin treatment*

Description**	LDL-C reduction	Absolute LDL-C reduction
Rosuvastatin	53%	2.56 (2.42 to 2.70)
Simvastatin	37%	1.78 (1.66 to 1.90)
Atorvastatin	49%	2.36 (2.12 to 2.59)
Pravastatin	29%	1.38 (1.31 to 1.46)

Notes: *Summary estimates from I 64 randomized, placebo-controlled trials; percentage reductions are independent of pretreatment LDL cholesterol concentration. *27 **An average 40 mg daily dose was assumed. Reproduced from: Quantifying effect of statins on low density lipoprotein cholesterol, ischaemic heart disease, and stroke: systematic review and meta-analysis. Law MR, Wald NJ, Rudnicka AR. 326:1423;2003 with permission from BMJ Publishing Group Ltd. *27

Abbreviation: LDL-C, low-density lipoprotein cholesterol.

highly correlated across trials (r = 0.83), and a bivariate normal distribution was assumed (based on the central limit theorem) in order to convert the mean reduction of LDL-C to a reduction in total cholesterol in a probabilistic manner.²⁷ Moreover, for practical simplicity, HDL-C was considered to be the same before and after treatment, despite the fact that rosuvastatin has been shown to be more efficient in the management of HDL-C levels.²⁸

Utilities

Due to lack of appropriate data for the Greek population, utility weights for the nonevent state were set at 1 for all patients. Data regarding utility weights came from a local study which used the EQ-5D and have been presented elsewhere. When patients experienced a nonfatal event, such as stroke or acute myocardial infarction, utility decrements for the whole duration of one year (equal to the length of the Markov cycle) were applied. For the second and subsequent years, different utility weights were used (Table 2).

Costing methodology

Costs were estimated from the perspective of sickness funds, and included direct medical costs valued in the year 2012. The

Table 2 Utility weights used in the model¹²

No event	1.00
AMI year I	0.84
AMI year 2+	0.93
Stroke year I	0.70
Stroke year 2+	0.85

Abbreviation: AMI, acute myocardial infarction.

total cost related to each treatment includes the cost of drugs, the cost of acute myocardial infarction and stroke, routine examinations and visits to practitioners, as well as the cost of the resources consumed for those dying (Table 3). The total cost of comparators was calculated by multiplying the number of units of drugs required for 40 mg therapy by the unit price. The cost per pill for comparators was calculated using prices from the price bulletin of January 2012.²⁹ In the case of atorvastatin, the price of its generic was used because this is the prevalent medication. By definition, there was no variation in unit costs, given that unit prices were obtained from the official government gazette and are common to all public hospitals in Greece. The cost of each comparator medication was calculated based on the assumption that patients take one tablet/capsule per day every day throughout the year until they die. Data on resource use for stroke and acute myocardial infarction and reimbursement rates were collected from recently published tariffs. Examinations and procedures performed on an outpatient basis were valued separately. The cost of any outpatient regime was calculated according to the resource utilization proposed by experts. The cost of death was derived from the Greek bibliography, and a 3.5% rate was used in order to express the findings of this study in present values.

Analyses

The model was set to provide deterministic and probabilistic analyses. The results are used to compute incremental cost-effectiveness ratios and cost-effectiveness acceptability curves. In this light, probability distributions were specified around all of its parameters (Table 4) and these were used to run simulations in order to derive expected values and

Table 3 Cost inputs used in the model

Costs of events	Cost mean (SD)
AMI year I	€6418 (354)
AMI year 2+	€3000 (147)
Stroke year I	€5780 (280)
Stroke year 2+	€3000 (184)
Death	€1402 (140)
Cost of medication	Cost per pill
Rosuvastatin	€1.735
Atorvastatin*	€1.659
Simvastatin	€1.106
Pravastatin	€1.706
Examinations and routine tests	Cost per unit (€)/
	number
Cost per physician visit	€5
Number of visits per year	5
Cost per laboratory examination	€72. I
Number of laboratory examinations per year	2

Note: *Atorvastatin, generic drug.

Abbreviations: AMI, acute myocardial infarction; SD, standard deviation.

Table 4 Distributions used in the model for probabilistic analysis

Transition probabilities	Distribution				
Stroke to death	Beta distribution				
AMI to death	Beta distribution				
Nonfatal AMI	Normal distribution				
Nonfatal stroke	Normal distribution				
AMI and stroke mortality	Normal distribution				
Efficacy data					
% of reduction LDL-C	Normal distribution				
Correlation coefficient of LDL-C and TC	Normal distribution				
Risk reduction for AMI and stroke	Normal distribution				
Utilities					
AMI 1st year	Beta distribution				
AMI 2nd year+	Beta distribution				
Stroke 1st year	Beta distribution				
Stroke 2nd year+	Beta distribution				
Cost inputs					
Drugs	_				
Cost of events	Log-normal distribution				
Cost of examinations*	_				
Cost of death	Log-normal distribution				

Note: *Common for all hospitals across the country.

Abbreviations: AMI, acute myocardial infarction; LDL-C, low-density lipoprotein cholesterol; TC, total cholesterol.

intervals. This is important also because cost data are truncated and do not follow normal distributions. Given that data are generally not normally distributed, but skewed to the right, bias-corrected uncertainty intervals (UI) were calculated using the percentile method of nonparametric simulation (using 5000 replications). It is important to indicate that given the probabilistic nature of the components (as random variables), cost and survival of comparators could be slightly different and not "fixed" results produced in each experiment.

Budget impact analysis

Apart from the cost-effectiveness analysis which compares alternative therapeutic agents in regards to their costs and outcomes, a supplementary budget impact analysis was undertaken to forecast the future economic impact of substitution of rosuvastatin for other comparators. A straightforward way is to assess the economic impact of statin use within a lifetime horizon. Hence the results presented refer to a hypothetical cohort of 100 patients treated exclusively with each therapy in order to make easy extrapolations.

Results

The results indicate that, in the case of males, rosuvastatin was associated with fewer major cardiovascular events (stroke or acute myocardial infarction) per patient. During the duration of analysis, the mean number of events in the

rosuvastatin arm was 0.92 per patient relative to 1.46, 1.76, and 1.93 for atorvastatin, simvastatin, and pravastatin, respectively. Similarly, for women, the mean number of major events was 0.61 per patient against 0.92, 1.1, and 1.2 for atorvastatin, simvastatin, and pravastatin, respectively. There were no differences amongst comparators for fatal events in either men or women. The main results are shown in detail in Table 5.

The mean estimate for discounted quality-adjusted life years in the rosuvastatin arm was 10.18 (95% UI, 10.11–10.23) versus 10.04 (95% UI, 9.96–10.10), 9.94 (95% UI, 9.84–10.02), and 9.88 (95% UI, 9.77–9.96) for atorvastatin, simvastatin, and pravastatin, respectively. The difference in quality-adjusted life years relative to rosuvastatin was 0.14 (95% UI, 0.11–0.17, P < 0.001) for atorvastatin, 0.24 (95% UI, 0.20–0.28, P < 0.001) for simvastatin, and 0.30 (95% UI, 0.25–0.35, P < 0.001) for pravastatin.

The mean total cost of rosuvastatin was \in 11,356 (95% UI, 11,078–11,656); the cost of atorvastatin was \in 12,453 (95% UI, 12,140–12,787); the cost of simvastatin was \in 13,059 (95% UI, 12,718–13,423); and the cost of pravastatin was \in 13,428 (95% UI, 13,068–13,814). Thus, rosuvastatin was cost-saving relative to other therapies, with a mean difference of $-\in$ 1096 (95% UI, -1211, -984, P < 0.001) relative to atorvastatin $-\in$ 1703 (95% UI, -1811, -1591, P < 0.001) versus simvastatin, and $-\in$ 2072 (95% UI, -2181, -1964, P < 0.001) versus pravastatin. These data show that

rosuvastatin represents a dominant choice against the other comparators in the case of male patients.

Moreover, in the case of rosuvastatin, the cost of drugs accounted for 53.8% of the total cost, followed by the cost of examinations (14.3%), cost of death (13.3%), cost of stroke (11.1%), and cost of acute myocardial infarction (7.5%). In the atorvastatin arm, the cost of drugs accounted for 46.6% of the total cost, followed by the cost of acute myocardial infarction at 17.1%, the cost of death at 13.7%, and the cost of examinations and stroke at 12.5% and 10.2%, respectively. In the case of simvastatin, the cost of drugs accounted for 45.1% of the total cost, the cost of acute myocardial infarction was 21.6%, followed by the rest of the cost components with smaller percentages. Relatively similar results were obtained in the case of pravastatin.

From the point of view of budget impact, the total burden of 100% (single) use of rosuvastatin in a hypothetical cohort of 100 patients for one year was \in 1.14 million versus \in 1.25 million for atorvastatin, \in 1.30 million for simvastatin, and \in 1.34 million for pravastatin. Thus, the net saving from the use of rosuvastatin was \in 109,641 versus atorvastatin, \in 170,310 versus simvastatin, and \in 207,190 versus pravastatin.

In the case of females, the mean discounted quality-adjusted life years in the rosuvastatin arm were 10.33 (95% UI, 10.28–10.37) versus 10.26 (95% UI, 10.20–10.30) 10.20 (95% UI, 10.12–10.25), and 10.16 (95% UI, 10.08–10.22) for atorvastatin, simvastatin, and pravastatin, respectively.

Table 5 Markov model results in the baseline population

Cost (€)	Rosuvastatin			Atorvastatin		Simvastatin			Pravastatin			
	Mean	95% LUI	95% UUI	Mean	95% LUI	95% UUI	Mean	95% LUI	95% UUI	Mean	95% LUI	95% UUI
Men												
Drugs	6105	6057	6145	5799	5745	5844	5621	5560	5672	5512	5444	5567
Cost of examinations	1629	1616	1640	1548	1533	1560	1500	1484	1514	1471	1453	1486
Cost of AMI	853	778	929	2129	2055	2207	2694	2625	2761	3057	2992	3121
Cost of stroke	1261	1247	1274	1266	1248	1285	1388	1369	1405	1438	1420	1456
Cost of death	1509	1380	1669	1711	1559	1890	1857	1680	2072	1949	1759	2185
Total cost	11,356	11,078	11,656	12,453	12,140	12,787	13,059	12,718	13,423	13,428	13,068	13,814
Effectiveness												
QALYs	10.18	10.11	10.23	10.04	9.96	10.1	9.94	9.84	10.02	9.88	9.77	9.96
Cost per QALY	1116	1100	1135	1241	1222	1263	1314	1292	1340	1360	1336	1388
Women												
Drugs	6321	6285	6346	6153	6114	6182	6047	5998	6081	5984	5930	6021
Cost of examinations	1687	1677	1694	1642	1632	1650	1614	1601	1623	1597	1582	1607
Cost of AMI	454	414	496	1149	1106	1190	1465	1428	1504	1673	1636	1709
Cost of stroke	946	935	956	966	950	980	1068	1054	1082	1105	1092	1119
Cost of death	1270	1171	1393	1378	1268	1515	1461	1336	1622	1514	1379	1692
Total cost	10,678	10,482	10,885	11,288	11,071	11,517	11,656	11,415	11,911	11,873	11,618	12,148
Effectiveness												
QALYs discounted	10.33	10.28	10.37	10.26	10.19	10.3	10.2	10.12	10.25	10.16	10.08	10.22
Cost per QALY	1034	1022	1047	1101	1088	1116	1143	1129	1161	1168	1153	1188

Abbreviations: AMI, acute myocardial infarction; LUI, lower uncertainty interval; QALY, quality-adjusted life year; UUI, upper uncertainty interval.

The difference in quality-adjusted life years for rosuvastatin was 0.08 (95% UI, 0.06–0.09, P < 0.001) versus atorvastatin, 0.13 (95% UI, 0.11–0.16, P < 0.001) versus simvastatin, and 0.17 (95% UI, 0.14–0.20, P < 0.001) versus pravastatin.

The mean total cost in the case of rosuvastatin was $\in 10,678$ (95% UI, 10,482-10,885); the cost of atorvastatin was $\in 11,288$ (95% UI, 11,071-11,517); the cost of simvastatin was $\in 11,656$ (95% UI, 11,415-11,911); and the cost of pravastatin was $\in 11,873$ (95% UI, 11,618-12,148). The mean difference in the cost of rosuvastatin was $\in 610$ (95% UI, -1175, -918, P < 0.001) versus atorvastatin $-\in 978$ (95% UI, -1044, -913, P < 0.001) versus simvastatin, and $-\in 1195$ (95% UI, -1262, -1130, P < 0.001) versus pravastatin. These data indicate that rosuvastatin represents a dominant choice against the other comparators in the case of female patients.

In the case of rosuvastatin, the cost of drugs accounted for 59.2% of the total cost, followed by the cost of examinations at 15.8% and the cost of death at 11.9%. In the atorvastatin arm, the cost of drugs accounted for 54.5% of total cost followed by the cost of examinations (14.5%), the cost of death (12.2%), the cost of acute myocardial infarction (10.2%), and finally the cost of stroke at 8.6%. Similar results were obtained in the case of simvastatin and pravastatin where the cost of drugs accounted for approximately 50% of the total cost of treatment.

The total burden of 100% (single) use of rosuvastatin in a hypothetical cohort of 100 patients was \in 1.07 million versus \in 1.13 million for atorvastatin, \in 1.17 million for simvastatin, and \in 1.19 million for pravastatin. Thus, the net saving with rosuvastatin was \in 61,011 versus atorvastatin, \in 97,802 versus simvastatin, and \in 119,511 versus pravastatin. These are significant when the total numbers of patients are taken into consideration. Finally, Figure 2 presents a probabilistic analysis against generic atorvastatin which is the least costly option, and it is clear that rosuvastatin maintains its dominance in most cases.

Discussion

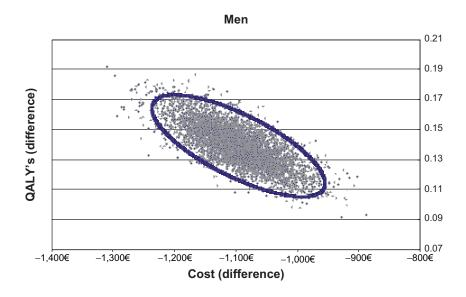
Understanding the relative benefits and costs of alternative treatment strategies for the primary and secondary prevention of cardiovascular events in high-risk patients is important in order to ensure that patients receive an acceptable level of care while effectively managing health care resources. Since the benefits of statins have been widely acknowledged by general practitioners, their use has become a part of standard clinical practice.

Nonetheless, it is paramount to consider the cost relative to the clinical benefits associated with alternative therapy options for high-risk patients in Greece. In the present study, a comparison of rosuvastatin and its main comparators (atorvastatin, simvastatin, pravastatin) was undertaken using a Markov probabilistic model. The statins selected cover almost the entire market in Greece, and the comparison took place assuming an average dose of 40 mg per day for each comparator for reliability purposes.

The analysis here showed that rosuvastatin is an attractive choice against the other aforementioned statins because it is associated with lower cost and slightly greater effectiveness. Furthermore, rosuvastatin represents a potentially cost-saving option from a budget impact point of view in the Greek National Health Service setting. Probabilistic analysis showed that the results hold true in favor of rosuvastatin for both genders at a 95% level of significance. A scatter plot (Figure 2) in the case of rosuvastatin against atorvastatin, as the most prominent comparator, shows that the entire sample of 5000 replications falls into the southwest quadrant, which indicates that rosuvastatin is a slightly less costly and more effective choice. Similar results were obtained in the case of other comparisons.

The results of the current study are in agreement with those reported in the literature. 18,31–36 In all the referenced cases, rosuvastatin was a dominant or cost-effective choice under different assumptions regarding doses, the perspective of analysis, and the characteristics of the population involved. From a clinical perspective, that is due to the fact that rosuvastatin represents an advanced therapy from a pharmacological and clinical point of view relative to the other agents in this class, possesses a greater number of binding interactions with 3-hydroxy-3-methylglutaryl coenzyme A reductase, and has the longest terminal half-life among the statins. There are accommic perspective, because rosuvastatin has a higher capacity to reduce LDL-C in relation to other statins, it minimizes the frequency of costly events, such as stroke and acute myocardial infarction.

Any model is, by necessity, a simplification of the process it tries to simulate, so it was necessary to make assumptions when constructing the model. Cardiovascular disease is quite a complex situation and the probability of experiencing or avoiding an event is subject to variability. CVD risk is affected by several risk factors, including comorbidities, demographic characteristics, dietary habits, treatment switches amongst statins, and dose titrations. In this light, the analysis was limited to high-risk patients who were nonsmokers with a mean age of 70 years. In addition,



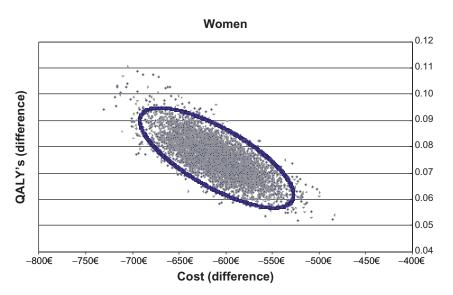


Figure 2 Scatter plots of rosuvastatin against atorvastatin for both genders. **Abbreviation:** QALY, quality-adjusted life year.

quality of life with regard to patient age (in the case of no event) was ignored in the present analysis. Utility decrements for the rest of the states were set equal for all comparators to avoid possible bias. The event rates used take into consideration the risk profile of patients and the model was based on widely accepted data.

The model assumed that a patient would be treated for the whole duration of interest from the start to the end of the model or death. Hence, no switching between treatments was allowed. The reason for this was the lack of appropriate data to populate this type of complex management. Furthermore, the analysis used suffers from drawbacks and limitations that are common in studies using similar methodologies. It does not represent experimental research, but instead is based on a model populated with data reported in the literature and on various assumptions, so may suffer from biases. Standard recommendations were followed to limit possible sources of bias. Thus, a systematic review and assessment of the evidence was performed and stochastic analysis was used to draw robust conclusions. This methodology and the modeling approach represent a reasonable substitute for direct real-life comparisons between these treatments. The model allows a relative risk to be applied to each year of risk of cardiovascular events for men and women separately. The assumptions in the model were extracted from the literature and were designed to be easily tested.

The results have to be considered strictly in the Greek setting and on the basis of resources and drug prices. If any of the underlying parameters change, so may the results and the conclusions of the analysis. Finally, we confined the analysis to sickness funds and not society overall. A broader analysis could be the goal of research in the future.

Conclusion

Rosuvastatin may represent an attractive option compared with the most likely alternative existing therapies used in the primary and secondary prevention of cardiovascular events in the National Health Service of Greece.

Disclosure

This study was funded by Astra Zeneca, Greece.

References

- World Health Organization. Global atlas on cardiovascular disease prevention and control, 2011. Available from: http://www.who.int/ cardiovascular_diseases/en/. Accessed April 23, 2012.
- Mackay J, Mensah G. Atlas of Heart Disease and Stroke. Geneva, Switzerland: World Health Organization; 2004.
- Hellenic Statistical Authority. Concise Statistical Yearbook, 2009.
 Available from: http://www.statistics.gr. Accessed April 23, 2012.
 Greek.
- Pitsavos C, Milias GA, Panagiotakos DB, Xenaki D, Panagopoulos G, Stefanadis C. Prevalence of self-reported hypertension and its relation to dietary habits in adults; a nutrition and health survey in Greece. BMC Public Health. 2006;6:206.
- Efstratopoulos AD, Voyaki SM, Baltas AA, et al. Prevalence awareness treatment and control of hypertension in Hellas Greece: the Hypertension Study in General Practice in Hellas (HYPERTENSHELL) national study. Am J Hypertens. 2006;19(1):53–60.
- Athyros VG, Ganotakis ES, Bathianaki M, et al. Awareness treatment and control of the metabolic syndrome and its components: a multicentre Greek study. *Hellenic J Cardiol*. 2005;46(6):380–386.
- Sarafidis PA, Lasaridis A, Gousopoulos S, et al. Prevalence, awareness, treatment and control of hypertension in employees of factories of Northern Greece: the Naoussa study. *J Hum Hypertens*. 2004;18(9):623–629.
- Psaltopoulou T, Orfanos P, Naska A, Lenas D, Trichopoulos D, Trichopoulou A. Prevalence awareness treatment and control of hypertension in a general population sample of 26913 adults in the Greek EPIC study. *Int J Epidemiol*. 2004;33(6):1345–1352.
- Panagiotakos DB, Pitsavos C, Chrysohoou C, Skoumas J, Stefanadis C. Status and management of blood lipids in Greek adults and their relation to socio-demographic lifestyle and dietary factors: the ATTICA Study. Blood lipids distribution in Greece. *Atherosclerosis*. 2004;173(2): 353–361.
- Gikas A, Sotiropoulos A, Panagiotakos D, Peppas T, Skliros E, Pappas S. Prevalence and associated risk factors of self-reported diabetes mellitus in a sample of adult urban population in Greece: MEDICAL Exit Poll Research in Salamis (Medical Express 2002). BMC Public Health. 2004:4:2.
- Panagiotakos DB, Pitsavos CH, Chrysohoou C, et al. Status and management of hypertension in Greece: role of the adoption of a Mediterranean diet: the ATTICA study. *J Hypertens*. 2003;21(8):1483–1489.
- Maniadakis N, Kourlaba G, Fragoulakis V. Self-reported prevalence of atherothrombosis in a general population sample of adults in Greece; a telephone survey. BMC Cardiovasc Disord. 2011;11:16.
- Lakatta EG. Age-associated cardiovascular changes in health: impact on cardiovascular disease in older persons. *Heart Fail Rev.* 2002;7(1):29–49.

- Lloyd-Jones D, Adams RJ, Brown TM, et al; American Heart Association. Executive summary: heart disease and stroke statistics. *Circulation*. 2010;121(7):948–954.
- Leal J, Luengo-Fernandez R, Gray A, Petersen S, Rayner M. Economic burden of cardiovascular diseases in the enlarged European Union. *Eur Heart J*. 2006;27(13):1610–1619.
- Suhrcke M, Urban D. Are cardiovascular diseases bad for economic growth? *Health Econ.* 2010;19(12):1478–1496.
- Guideline Summary [webpage on the Internet]. Rockville, MD: Agency for Healthcare Reseach and Quality. Available from: http://www.guideline.gov/content.aspx?id=33603&search=cardiovascular#Section420. Accessed April 23, 2012.
- Araujo DV, Bahia L, Souza CPR, Pavão ALB. Cost-effectiveness and budget impact analysis of rosuvastatin and atorvastatin for LDLcholesterol and cardiovascular events lowering within the SUS* scenario. *Int J Atheroscler*. 2007;2(3):189–194.
- Asztalos BF, Le Maulf F, Dallal GE, et al. Comparison of the effects of high doses of rosuvastatin versus atorvastatin on the subpopulations of high-density lipoproteins. *Am J Cardiol*. 2007;99(5):681–685.
- Bullano MF, Kamat S, Wertz DA, et al. Effectiveness of rosuvastatin versus atorvastatin in reducing lipid levels and achieving low-densitylipoprotein cholesterol goals in a usual care setting. *Am J Health Syst Pharm.* 2007;64(3):276–284.
- Jones PH, Hunninghake DB, Ferdinand KC, et al. Effects of rosuvastatin versus atorvastatin simvastatin and pravastatin on non-high-density lipoprotein cholesterol apolipoproteins and lipid ratios in patients with hypercholesterolemia: additional results from the STELLAR trial. *Clin Ther*. 2004;26(9):1388–1399.
- Motsko SP, Russmann S, Ming EE, Singh VP, Vendiola RM, Jones JK. Effectiveness of rosuvastatin compared to other statins for the prevention of cardiovascular events – a cohort study in 395,039 patients from clinical practice. *Pharmacoepidemiol Drug Saf.* 2009;18(12):1214–1222.
- Conroy RM, Pyorala K, Fitzgerald AP, et al. Estimation of ten-year risk of fatal cardiovascular disease in Europe: The SCORE project. Eur Heart J. 2003;24(11):987–1003.
- Panagiotakos DB, Fitzgerald AP, Pitsavos C, Pipilis A, Graham I, Stefanadis C. Statistical modelling of 10-year fatal cardiovascular disease risk in Greece: the HellenicSCORE (a calibration of the ESC SCORE project). *Hellenic J Cardiol*. 2007;48(2):55–63.
- Framingham Heart Study. Hard coronary heart disease (10-year risk). Available from: http://www.framinghamheartstudy.org/risk/ hrdcoronary.html. Accessed April 23, 2012.
- Maniadakis N, Kaitelidou D, Siskou O, et al. Economic evaluation of treatment strategies for patients suffering acute myocardial infarction in Greece. *Hellenic J Cardiol*. 2005;46(3):212–221.
- Law MR, Wald NJ, Rudnicka AR. Quantifying effect of statins on low density lipoprotein cholesterol, ischaemic heart disease, and stroke: systematic review and meta-analysis. BMJ. 2003;326(7404):1423.
- 28. Jones P, Kafonek S, Laurora I, Hunninghake D. Comparative dose efficacy study of atorvastatin versus simvastatin pravastatin lovastatin and fluvastatin in patients with hypercholesterolemia (the CURVES study). *Am J Cardiol*. 1998;81(5):582–587.
- The Ministry for Health and Social Solidarity. Price bulletin. Available from: http://www.yyka.gov.gr/articles/times-farmakwn/deltia-timwn Ministry of Health; 2012. Accessed April 23, 2012. Greek.
- Briggs A. Probabilistic analysis of cost-effectiveness models: statistical representation of parameter uncertainty. *Value Health*. 2005;8(1):1–2.
- Benner JS, Smith TW, Klingman D, et al. Cost-effectiveness of rosuvastatin compared with other statins from a managed care perspective. *Value Health*. 2005;8(6):618–628.
- Palmer SJ, Brady AJ, Ratcliffe AE. The cost-effectiveness of a new statin (rosuvastatin) in the UK NHS. Int J Clin Pract. 2003;57(9):792–800.
- Ohsfeldt RL, Gandhi SK, Fox KM, Stacy TA, McKenney JM. Effectiveness and cost-effectiveness of rosuvastatin atorvastatin and simvastatin among high-risk patients in usual clinical practice. *Am J Manag Care*. 2006;12(Suppl 15):S412–S423.

- Pinto CG, Carrageta MO, Miguel LS. Cost-effectiveness of rosuvastatin in the prevention of ischemic heart disease in Portugal. *Value Health*. 2008;11(2):154–159.
- 35. Costa-Scharplatz M, Ramanathan K, Frial T, Beamer B, Gandhi S. Cost-effectiveness analysis of rosuvastatin versus atorvastatin simvastatin and pravastatin from a Canadian health system perspective. *Clin Ther*. 2008;30(7):1345–1357.
- Ohsfeldt RL, Gandhi SK, Smolen LJ, et al. Cost effectiveness of rosuvastatin in patients at risk of cardiovascular disease based on findings from the JUPITER trial. J Med Econ. 2010;13(3):428–437.
- Rosenson RS. Rosuvastatin: a new inhibitor of HMG-coA reductase for the treatment of dyslipidemia. Expert Rev Cardiovasc Ther. 2003;1(4):495–505.

ClinicoEconomics and Outcomes Research

Publish your work in this journal

ClinicoEconomics & Outcomes Research is an international, peerreviewed open-access journal focusing on Health Technology Assessment, Pharmacoeconomics and Outcomes Research in the areas of diagnosis, medical devices, and clinical, surgical and pharmacological intervention. The economic impact of health policy and health systems organization also constitute important areas of coverage. The manuscript management system is completely online and includes a very quick and fair peer-review system, which is all easy to use. Visit http://www.dovepress.com/testimonials.php to read real quotes from published authors.

 $\textbf{Submit your manuscript here:} \ \texttt{http://www.dovepress.com/clinicoeconomics-} \\ \textbf{and-outcomes-research-journal} \\ \textbf{outcomes-research-journal} \\ \textbf{out$

